# FACT BOOK

2018-2019





January 2019

#### Dear Colleague:

The Ferris State University Fact Book is an annual project conducted as a service to the university community by the Office of Institutional Research and Testing, in the Division of Student Affairs. This 28<sup>th</sup> edition is a document designed to answer the most frequently asked questions about Ferris State University.

New additions to the Fact Book this year are Transfer Student Profile information in the Enrollment Section; including enrollment by gender, ethnicity, enrollment status, campus, GPA and test scores. Also, there is a NCAA Graduation Rates page and a Student Life Organizational Chart.

To access the current Fact Book, as well as previous editions on the Ferris State University website, go to <a href="www.ferris.edu">www.ferris.edu</a> and click on "Resources", "Institutional Research & Testing." Under the Institutional Research heading, select "Fact Book Downloads." As an alternative, you can simply type the words "Fact Book" in the search box located on the Ferris homepage. There are also excel files from the Fact Book that can be accessed under the heading "Fact Book Excel Files". This includes Enrollment by Program by College, Degrees Conferred by Program by College, Enrollment Summary, and Enrollment Summary by College.

We would like to thank the many offices that assist us with the development of the information for the Fact Book. Please do not hesitate to contact us if you have any questions or have ideas for future editions of the Fact Book.

Robin Carter Research & Testing Analyst

Mitzi Day Director of Institutional Research

Ferris State University Division of Student Affairs Office of Institutional Research and Testing CSS 313 (231) 591-3628

Link to Fact Book Downloads: <a href="https://ferris.edu/admissions/testing/factbook/homepage.htm">https://ferris.edu/admissions/testing/factbook/homepage.htm</a>
Link to Fact Book Excel Files: <a href="https://ferris.edu/admissions/testing/factbook/excelpage.htm">https://ferris.edu/admissions/testing/factbook/excelpage.htm</a>

GENERAL INFORMATION	
Mission Statement/Vision Statement/Core Values	
History/Location/Campus Size/Academic Colleges/Academic Services/Admissions	
Educational Programs/Financial Aid	
Accreditation	
Student Costs/Tuition	5
Kendall Student Costs/Tuition	
Athletics/Center for Latin@ Studies/Diversity and Inclusion Office/Entertainment Unlimited	
Center for Leadership, Activities and Career Services (CLACS)	
Corporate & Professional Development Center	10
Educational Counseling and Disabilities Services Office	11
Extended & International Operations	12
Library (FLITE)	13
Library (FLITE) Statistics	14
Gifts to the University	15
Housing & Residence Life	16
Information Technology Services	17
Intramural and Recreational Sports	18
Kendall College of Art and Design	19
Multicultural Student Services/Transfer and Secondary School Partnerships	22
Retention and Student Success/Student Affairs/Student Employment	23
Ferris Buildings and Points of Interest	24
Ferris State University Calendar	32
Telephone Numbers (frequently used)	33
Educational Grants and Scholarships/Institutional Loans	34
ENROLLMENT	
Total Headcount Enrollment	41
Enrollment by County (map)	42
Enrollment by State (map)	43
Enrollment by County	44
Enrollment by State & Country	45
5-Year Enrollment by College	46
Percent of Students by College	47
FYES Enrollment per FTE Faculty	48
Enrollment Summary	49
Enrollment Summary by Student Level Full-Time and Part-Time (On/Off/Online/KEN)	50
Enrollment Summary by College (AS & BU)	51
Enrollment Summary by College (ED & TE)	
Enrollment Summary by College (HP & KE)	
Enrollment Summary by College (OP & PH)	
Enrollment Summary by College (CP & UN)	
Comparative Enrollment Report by College (Gender by Degree Level)	
SCH/FTE/FYES	
Degree and Non-Degree Seeking Student Enrollment	
Comparative Fall Enrollment and SCH Production by Site	
Total Headcount Enrollment Compared to FTE	
Enrollment by Race/Ethnicity	
Ethnic Distribution by College	
Enrollment by Program (Arts & Sciences)	

Enrollment by Program (Business)	65
Enrollment by Program (Education & Human Services)	67
Enrollment by Program (Engineering Technology)	69
Enrollment by Program (Health Professions)	72
Enrollment by Program (Kendall College of Art & Design)	74
Enrollment by Program (Michigan College of Optometry at FSU)	76
Enrollment by Program (Pharmacy)	76
Enrollment by Program (College of Professional & Technological Studies)	76
Enrollment by Program (University College)	77
FTIAC Profile Fall Enrollment (Gender/Ethnicity/FT & PT/Campus/HS GPA, ACT, SAT)	78
FTIAC Profile Fall Enrollment by Michigan County	79
FTIAC Profile Fall Enrollment by Top 20 High Schools and Top 20 Majors	81
FTIAC Profile Fall Enrollment by States and Countries	82
Transfer Enrollment by (Gender/Ethnicity/FT & PT/Campus/HS GPA, ACT, SAT)	83
Transfer Enrollment by Michigan County	84
Transfer Enrollment by Top 20 Majors	86
Transfer Profile Fall Enrollment by States and Countries	87
FTIAC Fall to Fall Retention Rates	88
FTIAC 2 to 6 Year Graduation Rates	89
FTIAC Fall-to-Fall Retention & College Semester by Semester Retention	90
FTIAC Percent Earning 30 FSU Credits 1st to 2nd Yr./Average Number Credits Taken	91
Transfer in Students	92
Transfer Out Students	93
Enrollment Summary of Students by Age	94
Student Credit Hours by College	95
NCAA Graduation Rates	96
DEGREES	
Degrees Conferred by Program (Arts & Sciences)	97
Degrees Conferred by Program (Business)	99
Degrees Conferred by Program (Education & Human Services)	101
Degrees Conferred by Program (Engineering Technology)	
Degrees Conferred by Program (Health Professions)	104
Degrees Conferred by Program (Kendall College of Art & Design)	105
Degrees Conferred by Program (Michigan College of Optometry at FSU)	106
Degrees Conferred by Program (Pharmacy)	106
Degrees Conferred by Program (College of Professional & Technological Studies)	106
Degrees Conferred by Program (University College)	106
Degrees Conferred at Ferris State University	107
Approved Programs	108
FACULTY/STAFF	
University Staff by Job Category & Gender (Full-Time)	115
University Staff by Job Category & Gender (Part-Time)	116
University Staff by Job Category & Gender (Total)	117
Faculty and Staff by Race/Ethnicity and Gender	118
Student Employee by Race/Ethnicity and Gender	119
Distinguished Teacher Awards	120

ORGANIZATIONAL CHARTS	
Board of Trustees	121
Executive Division	122
President's Council	123
Academic Affairs Division	124
Office of Academic Affairs	125
Academic Affairs Division/College of Arts & Sciences	126
Academic Affairs Division/College of Business	127
Academic Affairs Division/College of Education & Human Services	128
Academic Affairs Division/College of Engineering Technology	129
Academic Affairs Division/College Health Professions	130
Academic Affairs Division/College of Pharmacy	131
Kendall College of Art & Design	132
Academic Affairs Division/Michigan College of Optometry at FSU	133
Academic Affairs Division/Retention and Student Success	134
Academic Affairs Division/Extended & International Operations	135
Academic Affairs Division/Library	136
Administration and Finance Division	_
Governmental Relations & General Counsel	
Student Affairs Division	139
Student Affairs Division/Enrollment Services	140
Student Affairs Division/Student Life	141
University Advancement and Marketing Division	142
ALUMNI	
Alumni by State	143
Alumni by Country	144
Alumni by College	145
Placement Rates	146
Recipients of Alumni Awards	147
FINANCIAL AID	
Financial Aid Applicants & Aid Awarded	149
Financial Aid Disbursements/Student Loan Debt/Three-Year Official Cohort Default Rate	150
BUDGET	
General Fund Operating Budget	151
Revenue Summary	152
Expenditure Summary	153
FACILITIES	
Statement of Facilities at the Big Rapids Campus (General Fund)	155
Statement of Facilities at the Big Rapids Campus (Non-General Fund)	
Ferris State University Campus Map	
Directions to Ferris State University Big Rapids Campus	158

#### MICHIGAN PUBLIC UNIVERSITY COMPARISONS

Enrollment Michigan Public Universities	159
Summary of Tuition & Fees/Room & Board	160
Annual Room and Board Costs	161
Annual Tuition and Required Fees	162
Financial Aid as a Percent of Total General Fund Spending	163
Full-Year Equated Students	164
Instruction as a Percent of Total General Fund Spending	165
Instructional Cost (Spending) per Student	166
Plant Spending as a Percent of Total General Fund Spending	167
State Appropriations per FYES	168
Student-to-Faculty Ratio	169
Ferris State University Non-Discrimination Statement	

# GENERAL INFORMATION

#### **MISSION STATEMENT**

Ferris State University prepares students for successful careers, responsible citizenship, and lifelong learning. Through its many partnerships and its career-oriented, broad-based education, Ferris serves our rapidly changing global economy and society.

#### **VISION STATEMENT**

**Ferris State University will be**: The recognized leader in integrative education, where theory meets practice throughout the curriculum, and where multi-disciplinary skills that are important in a global economy are developed with the result that Ferris State University will also be:

- The preferred choice for students who seek specialized, innovative, career- and life-enhancing education;
- The premier educational partner for government, communities, agencies, businesses, and industries through applied research and joint ventures;
- A stimulating, student-centered academic environment that fosters life-long engagement, leadership, citizenship, and continuing intellectual development;
- A university that aligns its practices and resources in support of its core values of collaboration, diversity, ethical community, excellence, learning, and opportunity.

#### **CORE VALUES**

- Collaboration: Ferris contributes to the advancement of society by building partnerships with students, alumni, business and industry, government bodies, accrediting agencies, and the communities the University serves.
- Diversity: By providing a campus that is supportive, safe, and welcoming, Ferris embraces a diversity of ideas, beliefs, and cultures.
- Ethical Community: Ferris recognizes the inherent dignity of each member of the University community and treats everyone with respect. Our actions are guided by fairness, honesty, and integrity.
- Excellence: Committed to innovation and creativity, Ferris strives to produce the highest quality outcomes in all its endeavors.
- Learning: Ferris State University values education that is career-oriented, balances theory and
  practice, develops critical thinking, emphasizes active learning, and fosters responsibility and the
  desire for the lifelong pursuit of knowledge.
- Opportunity: Ferris, with a focus on developing career skills and knowledge, provides opportunities for civic engagement, leadership development, advancement, and success.

#### **HISTORY**

Established in 1884 by Woodbridge N. and Helen Gillespie Ferris, the University today continues its founders' vision of providing a career-oriented education that meets the challenges of a changing economy. Woodbridge, a distinguished Michigan educator and politician who served two terms as the state's governor and was an elected United States Senator, and Helen, co-founder and teacher, built their school on the concept of not only providing students with marketable skills, but giving students opportunities regardless of race, age, or status. Ferris was a private institute until 1950, when it joined the state higher education system. The college obtained university status in 1987.

#### **LOCATION**

Ferris State University's main campus is in Big Rapids, a west central Michigan town of approximately 10,600 in the vacation-recreation region. In addition to being home of Ferris State University, Big Rapids is the county seat of Mecosta County. The 941-acre campus is readily accessible by the US-131 expressway and state highway M-20. Big Rapids is 55 miles north of Grand Rapids and within 200 miles of Chicago and Detroit.

CAMPUS SIZE 941 acres

ACADEMIC COLLEGES College of Arts and Sciences

College of Business

College of Education and Human Services

College of Engineering Technology
College of Health Professions

College of Pharmacy

Kendall College of Art and Design Michigan College of Optometry at FSU

**ACADEMIC SERVICES** Extended and International Operations

**Retention and Student Success** 

#### **ADMISSIONS**

Current admission criteria for new students require all incoming freshmen students to submit ACT or SAT test scores along with official high school transcripts or official GED scores prior to an admission decision. Transfer students are required to submit official transcripts from all colleges attended as well as official high school transcripts and test scores to achieve a complete academic profile. Students fulfilling both university and program entrance requirements will be granted admission to the University.

#### **EDUCATIONAL PROGRAMS**

Ferris offers more than 190 educational programs through the Colleges of Arts and Sciences, Business, Education and Human Services, Engineering Technology, Health Professions, Kendall College of Art and Design, Michigan College of Optometry, Pharmacy, and the offices of Extended and International Operations as well as Retention and Student Success. These programs lead to doctorate, master, bachelor, and associate degrees, as well as certificates. Master's degrees are offered specifically in Business Administration, Career and Technical Education, Criminal Justice, Curriculum and Instruction, Educational Leadership, Fine Arts, Information Security and Intelligence, Nursing, and Social Work. Doctoral degrees offered at Ferris are in Community College Leadership, Nursing Practice, Optometry and Pharmacy.

Each college offers a cluster of related programs that are targeted to prepare students for specific careers, responsible citizenship, and lifelong learning.

#### **FINANCIAL AID**

More than 84% of the students presently enrolled in a degree-granting program at Ferris State University receive some type of financial aid through federal, state, institutional, private, and other sources including scholarships, grants, loans, and student employment. Ferris State University awards more than \$161 million in student aid annually.

Financial aid is primarily based on financial need and is intended to assist students whose families lack the total resources needed to pay for college. Information on financial aid programs available at Ferris may be obtained by contacting the Office of Scholarships and Financial Aid at (231) 591-2110 or via the internet at <a href="http://www.ferris.edu/">http://www.ferris.edu/</a> and clicking on the Admissions & Aid link. See Financial Aid details on pages 149-150.

#### GENERAL INFORMATION

#### FERRIS STATE UNIVERSITY ACCREDITATION

# FSU and Kendall College of Art and Design are accredited by The Higher Learning Commission Kendall College of Art and Design is an accredited institutional member of The National Association of Schools of Art and Design

**Accrediting Agencies** 

Accreditation Commission for Education in Nursing, Inc. (ACEN)

Accreditation Council for Business Schools & Programs (ACBSP)

Accreditation Council for Collegiate Graphic Communications, Inc. (ACCGC)

Accreditation Council for Pharmacy Education (ACPE)
Accreditation Council on Optometric Education (ACOE)
Accreditation Council on Optometric Education (ACOE)

Accreditation Council on Optometric Education (ACOE)

Accreditation Council on Optometric Education (ACOE) Accreditation Council on Optometric Education (ACOE)

Accreditation Council on Optometric Education (ACOE)

Accreditation Council on Optometric Education (ACOE)

Accreditation Council on Optometric Education (ACOE)

Accreditation Council on Optometric Education (ACOE)

American Bar Association (ABA)

American Council for Construction Education (ACCE)

American Pharmacists Association (APhA)

American Society of Health Systems Pharmacists (ASHP)

Association for Assessment and Accreditation of Laboratory Animal Care

International (AAALAC International)

Associated Equipment Distributors Foundation (AEDF)

Association of Nutrition and Food Service Professionals (ANFP)

Commission on Accreditation for Health Informatics and Information Management

Education (CAHIIM)

Commission on Accreditation for Health Informatics and Information Management

Education (CAHIIM)

Commission on Dental Accreditation (CODA)

Commission on Accreditation of Allied Health Education Program (CAAHEP)

Commission on Accreditation for Respiratory Care (CoARC) Council for the Accreditation of Educator Preparation (CAEP)

Council for Interior Design Accreditation (CIDA)
Council on Social Work Education (CSWE)

Engineering Technology Accreditation Commission of ABET (ETAC-ABET) Engineering Technology Accreditation Commission of ABET (ETAC-ABET) Engineering Technology Accreditation Commission of ABET (ETAC-ABET) Engineering Technology Accreditation Commission of ABET (ETAC-ABET)

Engineering Accreditation Commission of ABET (EAC-ABET)

Engineering Technology Accreditation Commission of ABET (ETAC-ABET)

International Facility Management Association (IFMA)

Joint Review Committee on Education in Radiologic Technology (JRCERT)

Joint Review Committee on Educational Programs in Nuclear Medicine Technology

(JRCNMT)

MI Commission of Law Enforcement Standards (MCOLES)
National Accrediting Agency for Clinical Lab. Sciences (NAACLS)
National Accrediting Agency for Clinical Lab. Sciences (NAACLS)
National Accrediting Agency for Clinical Lab. Sciences (NAACLS)
National Automotive Technicians Education Foundation (NATEF)
National Automotive Technicians Education Foundation (NATEF)

National Cancer Registrars Association (NCRA)

Pharmacy Group Practice Associates (PGPA)

Professional Golfers' Association of America (PGA) Public Relations Society of America (PRSA)

SpartanNash

United States Professional Tennis Association, Inc. (USPTA)

Source: Academic Affairs

**Academic Program** 

Nursing - BSN and MSN Program College of Business Programs

Graphic Communications and Graphic Media Management

**Pharmacy** 

Residency in Ocular Disease at Special Eye Institute Residency in Ocular Disease, Battle Creek VA Med. Ctr. Residency in Primary Eye Care & Ocular Disease, VA Northern Indiana Health Care Systems, Ft. Wayne

Residency in Ocular Disease, Wyoming Health Care Center VA Residency in Primary Care, Henry Ford OptimEyes, West Bloomfield

Residency in Ocular Disease and Primary Care, John D. Dingell VA Medical Center,

Detroit

Residency in Cornea and Contact Lenses, Michigan College of Optometry at Ferris

State University

Residency in Pediatric and Binocular Vision, Michigan College of Optometry at

Ferris State University

Residency in Community Health & Primary Care, Cherry Health, Heart of the City

Health Center Legal Studies

Construction Management, BS

Meijer, Ferris State University and Pfizer Community Pharmacy Practice Residency Meijer, Ferris State University and Pfizer Community Pharmacy Practice Residency

**Animal Care Facility** 

Heavy Equipment Service Engineering Technology, BS

Nutrition & Food Service Management, AAS

Health Information Management

Health Information Technology

Dental Hygiene

Diagnostic Medical Sonography

Respiratory Care School of Education

Interior Design, Kendall College of Art and Design

Social Work Program

Automotive Engineering Technology

Electrical/Electronic Engineering Technology, BS

Industrial Electronics Technology, AAS

Mechanical Engineering Technology (AAS and BS programs)

Surveying Engineering, BS

Welding Engineering Technology, BS

Facility Management

Radiography

Nuclear Medicine

Molecular Diagnostics

Criminal Justice-Law Enforcement Track Medical Laboratory Technology Medical Laboratory Science

Automotive Service Technology, AAS Heavy Equipment Technology, AAS

Cancer Information Management Certificate

Ferris State University College of Pharmacy Community Pharmacy Practice

Residency Program
PGA Golf Management
Public Relations Program

Ferris State University College of Pharmacy Community Pharmacy Practice

Residency Program

Professional Tennis Management

Ferris State University

#### **STUDENT COSTS**

The average annual cost for a Michigan resident to attend Ferris (based upon 2018-19 rates) including tuition for 15 credits, room and board, fees, and estimated academic and personal expenses is \$24,848 for Freshmen/Sophomores and \$25,268 for Juniors/Seniors.

2018-19 Costs	Semester	Year
Undergraduate US, US Territories & Canada		
Freshman/Sophomore Tuition (15 credits)	\$6,315	\$12,630
Junior/Senior Tuition (15 credits)	\$6,525	\$13,050
Room & Board (Platinum)	\$5,272	\$10,544
Sub-Total Freshman/Sophomore	\$11,587	\$23,174
Sub-Total Junior/Senior	\$11,797	\$23,594
Books & Supplies (estimate)	\$420	\$840
Personal Expenses (estimate)	\$336	\$672
Refundable Fees *	\$81	\$162
Total Expenses (estimate) Freshman/Sophomor	•	\$24,848
Total Expenses (estimate) Junior/Senior	\$12,634	\$25,268
	<b>,,</b>	7-27-22
Tuition Summary		
Full-Time Student (15 credits)		
Undergraduate (International)		
Freshman/Sophomore	\$10,200	\$20,400
Junior/Senior	\$10,500	\$21,000
Undergraduate Student	Freshman/Sophomore	Junior/Senior
US, US Territories & Canada **	\$421/credit	\$435/credit
International	\$680/credit	\$700/credit
Graduate Student		
US, US Territories & Canada	\$610/credit	
Non-Resident & International	\$915/credit	
	, ,	
Doctoral Student	\$690/credit	
Professional Student	<u>Pharmacy</u>	<b>Optometry</b>
US, US Territories & Canada		
New Student ***	\$775/credit	\$738/credit
Continued Student	\$755/credit	\$708/credit
Non-Resident		
New Student ***	\$775credit	\$738/credit
Continued Student	\$1,134/credit	\$1062/credit

#### STUDENT COSTS continued

#### **Suites and Apartments**

East Campus Suites w/Central Air (2 bedroom/person)	\$4,147/semester	\$8,294/Academic year
East Campus Suites w/Central Air (4 bedroom/person)	\$3,087/semester	\$6,174/Academic year
Two Bedroom Townhouse – West Family	\$4,691/semester	\$9,382/Academic year
Three Bedroom Townhouse – West Family	\$5,127/semester	\$10,254/Academic year
West Campus Apts. Single Per Room w/o Central Air (single student)	\$2,947/semester	\$5,894/Academic year
West Campus Apts. Single Per Room w/ Central Air (single student)	\$3,087/semester	\$6,174/Academic year
West Campus Apts. Single Per Room w/Central Air 4-bedroom unit (single student)	\$3,396/semester	\$6,792/Academic year
West Campus Apts. Family 2 Bedroom West Campus Apts. Family 3 Bedroom	\$4,691/semester \$5,127/semester	\$9,382/Academic year \$10,254/Academic year

<sup>\*</sup>If requested during the first five days of the semester, the Racquet Facility fee, Student Activity fee, Student Government fee, and the Health Center fee will be deleted from the student's account. Cash refunds will only be granted for the Student Activity and the Student Government fee if the student's account is paid in full, and only during the first week of classes.

<sup>\*\*</sup>As of Fall 2018, U.S. residents and Canadians have the same undergraduate tuition rate.

<sup>\*\*\*</sup>Beginning 2017-18 Phasing out Non-Resident rate for Pharmacy and Optometry (4-5 year process).

#### KENDALL COLLEGE OF ART AND DESIGN OF FERRIS STATE UNIVERSITY

#### 2018/2019 Tuition & Fees

Tuition per Credit Hour			
Resident Undergraduate Gen Ed - US, US Territories, & Canada Freshman/Sophomore			\$421
Resident Undergraduate Gen Ed - US, US	S Territories	s, & Canada Junior/Senior	\$435
Resident Undergraduate Studio - US, US	Territories,	& Canada	\$901
International General Education Freshma	an/Sophom	ore	\$680
International General Education Junior/S	Senior		\$700
International Studio			\$1,437
Graduate - MFA/MAE			\$1,045
Graduate - MBA			\$616
Dual Enrollment (\$813 per 3 credit class)			\$281
Tuition Summary 2018-19 (15 credits/se	emester)	Semester	Year
Resident UG General Ed			
Freshman/Sophomore		\$6,315	\$12,630
Junior/Senior		\$6,525	\$13,050
Resident UG Studio - US,		\$13,515	\$27,030
US Territories, & Canada			
International General Education			
Freshman/Sophomore		\$10,200	\$12,400
Junior/Senior		\$10,500	\$21,000
International UG Studio		\$21,555	\$43,110
MFA/MAE Graduate		\$15,675	\$31,350
Resident MBA Graduate, Design &		\$9,240	\$18,480
Innovation Mgmt.			
Related Fees			
Deferred Payment Plan	\$30	Parking Card Deposit	\$20
Digital Resource Class Fee	\$108	Print Management Fee	\$108
Enrollment Deposit/Matriculation Fee	\$150	3D Studio Course Fee	\$94
Fashion Studies Studio Fee	\$175	Student Life Fee	\$20
Locker Rental	\$45	Studio Card	\$10
Metals/Jewelry Course Fee	\$135	Studio Deposit	\$103
Model/Life Drawing Fee	\$93	Studio Space Rental grad (per semester)	\$0
Orientation Fee	\$55	Studio Space Rental undergrad (per semester)	\$355
Photography Course Fee	\$83	Technology Fee	\$175
Printmaking Course Fee	\$149	Transcript Fee	\$5

Late Payment Penalty – 2% Of Unpaid Balance

#### **ATHLETICS**

The Ferris State University Bulldogs are members of the National Collegiate Athletic Association (NCAA). Varsity teams compete in the Western Collegiate Hockey Association (NCAA Division I) in ice hockey and the Great Lakes Intercollegiate Athletic Conference (NCAA Division II) in all other sports. Ferris student athletes participate in 17 varsity sports. Individual men and women teams are: golf, tennis, basketball, indoor and outdoor track, and cross country. Women may additionally participate in varsity: softball, soccer and volleyball. Men may participate in varsity: hockey and football.

#### CENTER FOR LATIN@ STUDIES (CLS)

The Center for Latin@ Studies helps students get to and through college by building on their cultural identity. CLS is the home of the Promesa Pathways, which are composed of Promesa Avancemos, a middle school college and STEM career exploration program; Promesa Summer Success, an early summer college bridge program for rising high school Juniors and Seniors; and Promesa Scholars, an academic leadership program focused on Latin@ student success using a culturally responsive pedagogy.

#### **DIVERSITY AND INCLUSION OFFICE**

The Diversity and Inclusion Office works with the entire Ferris State University community to support the core values, mission and vision of the University, and to ensure that diversity, in its many forms, is understood, respected and valued. The Diversity and Inclusion Office at Ferris State University guides efforts to conceptualize, assess, and cultivate diversity as an institutional and educational resource.

More specifically, the Diversity and Inclusion Office will:

- Be a strong advocate for diversity and inclusion;
- Introduce diversity into the systems, structures, and culture of the University;
- Provide expertise and leadership on diversity and inclusion related matters, for example, faculty recruitment and retention issues, and the educational impact of diversity;
- Lead University-wide diversity planning and implementation efforts, resulting in a collaborative vision of diversity and inclusion;
- Help develop policies to make the campus more welcoming and inclusive;
- Identify strategies to enhance the compositional diversity profile of students, faculty, and staff:
- Provide resources and direction for infusing diversity into the curriculum; and,
- Offer annual assessment of the University's progress toward implementing the Diversity and Inclusion Plan.

#### **ENTERTAINMENT UNLIMITED (EU)**

Entertainment Unlimited, the campus programming board, is made up of motivated students that have a general interest in entertainment and enjoy planning and implementing campus events. Events include guest speakers, comedy shows, films, novelties, and live music performances including the annual Music Takes Action benefit concert. EU is open to all students with some general membership requirements.

#### **CENTER FOR LEADERSHIP, ACTIVITIES AND CAREER SERVICES (CLACS)**

This department assists students in finding their fit at Ferris State while preparing for their future career by engaging them in activities and leadership development outside of the classroom. CLACS provides opportunities for students to put their skills to use while planning events, leading registered student organizations, volunteering their time to help the community, and attending a variety of conferences and workshops. The Center for Leadership, Activities and Career Services offers six distinct resource areas:

**Activities** - provides a place to go when looking for things to do on campus. Multiple activities take place every day and the CLACS staff will help you find something you enjoy doing. Event planning assistance is available to all students to ensure a successful event. Homecoming, Bulldog Beginnings, Fridays at Ferris, Five Star speakers and more are coordinated through CLACS.

**Student Organizations** - helps to keep students involved and connected to the University. There are more than 220 registered student organizations (RSOs), including club sports, Greek-letter organizations, spiritual groups, honor societies, student government, professional associations and more. Students can find a suitable or fitting organization themselves or they can learn how to start a new organization. Students can find out more about RSO's on OrgSync, our student organization management platform.

**Greek Life** - embracing the long-held history and values of fraternities and sororities, this office works to empower Greek-letter organization members to continue the legacy to advance their missions. The office offers recruitment information, support with activities, and plans Greek Week & Hazing Prevention Week. At the core, fraternal membership offers an opportunity for leadership, scholarship, service, and building community.

**Leadership** - helps students gain and use leadership skills through campus and community involvement. All students have access to a variety of leadership workshops, leadership conference, LeaderShape Institute, and many RSO's to practice leadership. Students have access to OrgSync, an internet-based software package that allows students to manage their achievements and student organization business. OrgSync also allows students to create and produce a co-curricular transcript that displays proof of their leadership and activities outside of the classroom. The end of the year Torchbearer Awards Ceremony offers emerging and seasoned leaders recognition for their efforts.

**Volunteering and Community Engagement** - volunteer opportunities are shared with students who are seeking agencies to assist. Further community engagement experiences are offered to become civically engaged, raise money, or collect donations to meet community needs.

Career Services - assists students with career planning, career research, skills attainment, job search, document preparation, interviewing, internships and job postings for success in the workplace. Students/alumni have access to Handshake, which is a state-of-the-art internet-based software package that allows students to write résumés, post their résumé for employers to find, search and apply for employment/internship opportunities, and sign up for on-campus interviews and events. Career Fairs and on-campus interviewing opportunities bring over 350 employers on campus each semester.

**CORPORATE AND PROFESSIONAL DEVELOPMENT CENTER**, Division of the College of Engineering Technology

#### **Corporate and Professional Development - (CPD)**

Corporate and Professional Development is the outreach of the College of Engineering Technology that connects business and industry to the knowledge and resources of Ferris State University. CPD offers a wide range of services including customized training, applied research, test development, leadership development, and consulting. Since 1984, CPD has realized the vision of Woodbridge Ferris to serve society through the practical application of knowledge.

For further information about Corporate and Professional Development, or how we can make your business stronger and more competitive, visit <a href="http://ferris.edu/cpd">http://ferris.edu/cpd</a>, e-mail <a href="mailto:cpd@ferris.edu">cpd@ferris.edu</a>, or call 231-591-5811.

#### **Center for Certification, Training & Testing - (CCTT)**

The Center for Certification Training and Testing was founded in the early 1990s to administer the EPA-mandated Section 608 certification and testing program to Heating, Ventilation, Air Conditioning and Refrigeration (HVACR) technicians throughout the country. A technician's certification card with the Ferris State University logo, which they display each time they purchase refrigerant, is recognized and valued throughout the industry. The CCTT, through its state-of-the-art database, has the ability to administer testing programs for a wide variety of businesses. The CCTT offers:

- EPA Section 608 & 609 Certification Program
- R410-A Certification Program
- HVAC Excellence Employment Ready Certification Program
- Green Awareness Certification Program (covers HVAC, Plumbing & Electrical)
- Geothermal Energy for the Home Certification Program
- Electrical Generating Systems Association (EGSA) Certification Program
- Hydrocarbon Refrigerants Certification Program

For further information about CCTT, please email cfc@ferris.edu or call toll free (866) 880-7674.

#### **EDUCATIONAL COUNSELING AND DISABILITIES SERVICES OFFICE (ECDS)**

ECDS provides collaborative services empowering students to become independent, active learners who thrive and achieve their academic goals.

The office is staffed with licensed, professional counselors and social workers. Check <a href="http://www.ferris.edu/ecds/">http://www.ferris.edu/ecds/</a> for the wide range of services offered.

#### **Educational Counseling**

ECDS's Educational Counseling can assist with academic matters including stress and time management, test anxiety, study habits and more.

#### **Career Counseling**

Career Counseling can assist students to:

- Clarify academic and career interests
- Identify connections between a student's major and career options
- Identify resources to research employers
- Identify skills and strengths
- Determine a course of action to meet career objectives

#### **Disabilities Services**

Disabilities Services serves and advocates for students with disabilities while promoting equal access to educational opportunities and programs.

#### **EXTENDED AND INTERNATIONAL OPERATIONS (EIO)**

Through the activities of Extended and International Operations, the impact and reach of Ferris extends beyond the main campus, an entrepreneurial view of business and curriculum development is cultivated, and support and direction are given to promote a global view for the entire Ferris community.

#### **Ferris Statewide**

For those students that are rooted in their home communities too far from the main campus to commute, Ferris operates off-campus locations throughout the state, often partnering with local community colleges. Currently totaling 23 sites, these locations deliver Ferris degree programs to students who would otherwise not have access to higher education.

#### **Ferris Online**

Ferris Online delivers online degrees, certificates, and courses that help students balance their personal and professional lives with their desire to learn.

#### **Community College Leadership Doctoral Program**

The Ferris State University Doctorate in Community College Leadership (DCCL) empowers graduates to advance community colleges toward excellence and community responsiveness through exemplary leadership.

#### **Conference and Professional Services (CPS)**

The CPS team provides conference design and development consultation services that include planning, strategy, and implementation. To help ensure programs succeed, they assist with marketing and promotion, financial management, contracts, registration, site selection, facilities arrangements, on-site services, and evaluations.

More information about EIO can be found online at: http://www.ferris.edu/extendedinternational.

#### FERRIS LIBRARY FOR INFORMATION, TECHNOLOGY, AND EDUCATION (FLITE)

FLITE opened on March 12, 2001, as a premier research facility integrating modern technology with traditional information resources. Designed for flexibility and versatility, FLITE continues to adapt to the advancing digital age. The library provides public computers, including a Mac Design Center of eight computers loaded with design software; wireless connectivity; seating for over 1,000 visitors; and individual and group study rooms. FLITE maintains an extended-hours study area during midterm and final exam periods and a family study room for visitors accompanied with children. Students using FLITE have access to laptop computers and scanners. An assistive-technologies laboratory facilitates the learning and research of students requiring special accommodations. New seating and study places that promote both collaborative and individual learning have revitalized FLITE's second floor and made it a popular study location on campus.

FLITE serves as a gateway to a variety of information resources available both on-site and off-campus in print and digital formats. FLITE houses a collection of more than 250,000 print volumes and provides access to 180+ online databases, reference resources, more than 160,000 electronic journals/newspapers/magazines, 18,000+ streaming videos, and over 200,000 eBooks. FLITE's SmartSearch service allows users to search for information from most of these collections through a single Google-like search box. FLITE is a Federal Depository Library for U.S. government documents and a Patent and Trademark Depository Library. The Library's online catalogs and digital resources are available through the FLITE website at <a href="http://www.ferris.edu/library/">http://www.ferris.edu/library/</a>. Interlibrary loan and document delivery services are offered to all faculty, staff, and students, including distance-education students, allowing users access to innumerable additional resources. Faculty, staff, and students can receive help using any library resource by phone, email, real-time chat, or SMS text. Individual research assistance is available upon request from subject-specialist librarians.

FLITE takes full advantage of advanced technologies to expand opportunities for teaching and learning. The library contains four instructional studios equipped with 20-30 computer stations, an instructor's workstation, sound and projection equipment, TV/VCR, and DVD player. All instructional studios are "smart classrooms" and include a docucam. Additional equipment such as laptop computers and wireless microphones are available upon request. The instructional studios allow librarians and other faculty to teach the information-seeking and critical-thinking skills necessary to evaluate information resources. The information literacy program starts with the basics in the form of an adventurous active-learning activity in the Ferris State University Seminar (FSUS) courses. The online tutorial PILOT (developed at FLITE) provides instruction in library use and research to classes upon request of instructors. Additionally, FLITE has seven seminar rooms of various sizes to accommodate library instruction classes, meetings, and professional development activities and a Music & Media Room is available for creation of audio/visual media and to use FLITE's vinyl record collection.

#### FERRIS LIBRARY FOR INFORMATION, TECHNOLOGY, AND EDUCATION (FLITE continued)

FLITE is also home to the Faculty Center for Teaching and Learning, the Jim Crow Museum of Racist Memorabilia, the Office of Multicultural Student Services, the Office of Research and Sponsored Programs, and the Academic Literacies Center comprised of the University Writing Center and the Academic Support Center.

#### **2017-2018 Statistics**

#### Services - July 2017 to June 2018

Hours open Gate count Circulation of library materials (including print reserves) Electronic reserves views Study room checkouts Laptop checkouts	92.5/week 355,156 11,771 4,512 35,141 8,009
Full text journal downloads Library instruction sessions [includes 100%	445,336
(87 sections) of Fall 2017 FSUS classes]	410
Oval Information Desk questions Checkout Desk questions	3,230 1,613
Computer support assistance and questions Items borrowed from other libraries Items loaned to other libraries	1,068 4,495 14,690

### Access/Holdings - July 2018

Total print volumes (books and bound journals)	217,421
Periodical titles available in all formats (print, electronic, microform)	201,986
Catalogued online resources (primarily e-books)	215,199
Catalogued streaming videos	544
Additions to FIR (Ferris Institutional Repository)	240
Public computers	172
Computers in instruction studios	115
Study rooms available for reservation	52
Laptop computers available for checkout (includes 5 MacBooks)	40

Source: FLITE

#### **GIFTS TO THE UNIVERSITY**

Private giving to the University in fiscal year 2018 totaled \$12,813,607.00, which includes cash contributions of \$4,156,959.00; in-kind gifts of \$4,229,063.00; new pledges of \$1,502,258.00 and new expectancies of \$1,146,600.00.

#### Contributions may be made in many ways:

- Gifts from alumni, parents, employees or staff, and friends
- · Gifts from businesses and industry, including cash, equipment, and materials
- Gifts and grants from foundations
- Matching gifts (companies or corporate foundations match their employees' gifts to Ferris from one-to-one to a four-to-one ratio)
- · Gifts in memory or honor of individuals
- Gifts through naming Ferris State University as a beneficiary in estate plans

#### Societies of Distinction recognize extraordinary generosity:

- Woodbridge N. Ferris Society: \$1,000,000 cash, in-kind gifts, and planned gifts
- Helen Gillespie Ferris Society: \$750,000 cash, in-kind gifts, and planned gifts
- Legacy Society: \$500,000 cash, in-kind gifts, and planned gifts
- Carillon Society: \$250,000 cash, in-kind gifts, and planned gifts
- Phoenix Society: \$100,000 cash, in-kind gifts, and planned gifts
- Old Main Society: \$50,000 cash, in-kind gifts, and planned gifts
- Founder's Society: \$25,000 cash, in-kind gifts, and planned gifts
- President's Society: \$10,000 cash, in-kind gifts, and planned gifts
- · Abigail Smith Timme Society: All planned gifts
- Annual Leadership Society: \$1,000 in cash or in-kind gifts made each year
- Annual Crimson & Gold Society: \$500 in cash or in-kind gifts made each year/\$100 in cash or in-kind gifts made each year for our most recent graduates of 5 years or less

#### Athletic booster clubs help student-athletes:

- Bulldog Athletic Association: The fundraising arm of Ferris State Athletics, gifts support our student-athletes in 17 intercollegiate programs
- Blueline Club: Gifts are designated to support the varsity hockey program. Hobey Baker \$1,000+,
   All American \$500-\$999, Captain \$100-\$499, Basic \$50-\$99
- Gridiron Club: Gifts are designated to support the football program. National Championship \$5,000, All American \$2,500, Locker Room \$1,100, Coaches \$500, All GLIAC \$250, Bulldog \$125, Letterman \$50
- Rebounders Club: Gifts are designated to support the men's basketball program. Elite Committee \$2,000+, All-American \$500-\$1,999, All-Conference \$250-\$499, Captain \$150-\$249, Basic \$100-\$149, Kid's Club \$25, Reserved Seating \$25
- Sixth Dawg Club: Gifts are designated to support the women's basketball program. Hall of Fame \$1000+, MVP \$500-\$999, Captain \$250-\$499, Starter \$125-\$249, Bulldog \$75-\$124
- Duffer's Club men's and women's golf: Gold Partner \$500+, Silver Partner \$250-\$499, Bronze Partner \$100-\$249

For further information, go to <a href="http://www.ferrisstatebulldogs.com">http://www.ferrisstatebulldogs.com</a> or email <a href="mailto:baa@ferris.edu.">baa@ferris.edu.</a>

#### **HOUSING & RESIDENCE LIFE**

Living on campus has proven to foster student engagement and improve overall student success. Ferris State University on-campus housing provides an environment that is clean, comfortable, safe and conducive to supporting the academic mission of the University. More specifically, living in the residence halls enhances and completes the learning that occurs at the University.

Student growth is enhanced through exposure to other points of view, experiencing diverse populations, and learning to live interdependently in a community of peers. Living with others can help residents develop coping skills and experiment with responsible decision-making in a safe environment.

A variety of housing and dining options give students the opportunity to create the environment in which they feel most comfortable. Amenities include wired and wireless internet connections in each residence hall, a choice of double or single rooms, the first-year experience and many other themed housing options. Cable television, available in every room, includes HD channels. Washers and dryers are located on virtually every floor. Mail is delivered to each residence hall and each hall is equipped to provide a home-like feel with items such as board games, large screen televisions, overstuffed furniture and hall-sponsored activities.

Living in the residence halls is an educational endeavor. Our staff provides social and educational programming aimed at building cohesive communities on each floor. While our hall staff is in place to assist in maintaining community standards, residents are reminded that maintaining community standards is a shared responsibility.

The apartment community at the University consists of the West Campus Apartments. The West Campus complex has 150 two-bedroom, 50 three-bedroom and 15 four-bedroom unfurnished townhouses that include a laundry facility in each complex. They are designed to provide a neighborhood-like atmosphere for families and single students alike. Families with children living in campus apartments are encouraged to use the playground, basketball courts and various walking paths.

The East Campus Suites are neither residence halls nor apartments; rather this style of on-campus housing combines the best of both worlds. Each of the three 3-story buildings is home to 100 students. Exterior doors are locked 24/7 utilizing the same card swipe access and blue light/call box phone security system as our residence halls. Each building houses 24 four-bedroom suites and 2 two-bedroom suites. Every student has his or her own furnished bedroom and shares a full bathroom with one other student. A furnished living room and full kitchen complement the feeling of home each suite provides. With amenities such as air conditioning, garbage disposal, wireless connectivity, campus cable television, and more, the suites are sure to be a campus favorite for generations to come.

Accessible residence halls, townhouses and suites are available for students with special needs.

Learn more of what the Office of Housing & Residence Life has to offer online at <a href="http://www.ferris.edu/housing">http://www.ferris.edu/housing</a>.

#### INFORMATION TECHNOLOGY

The Information Technology Services (IT) department works collaboratively with members of the University to provide technology services that directly support the University's mission to prepare students for successful careers, responsible citizenship, and lifelong learning. Our services include audio/visual, project management, cyber security, consulting, automation, mobile application, physical network infrastructure, wireless, phone support, desktop management, enterprise application support, design, deployment, and integration.

The IT Solution Center (ITSC, formerly known as TAC) is the first point of contact for computer assistance to students, faculty, staff, and external customers associated with the University. Customers can contact ITSC via phone, chat, self-service portal, or email. ITSC also maintains University specific knowledge articles on University standard hardware, software, and systems on the IT website (www.ferris.edu/it).

To support the University's mission, ITSC manages the software and hardware on approximately 6,000 University-owned computer stations located in classrooms, computer labs, meeting areas, and faculty/staff offices. Many of the classrooms have specialized equipment to aid instruction such as projectors, large displays, and multimedia playback and recording systems. Cable TV support is also provided by ITSC.

ITSC provides repair services for personally owned computers at a nominal charge for students and employees. The ITSC office is located on the first level in the University Center. As part of the University's license agreement with Microsoft, students and employees can download up to five free copies of Microsoft Office on personal devices for use as long as they are an active member of the University. ITSC also operates the iConnect program where students can have their networked devices set up to connect to the network for no charge at the start of each fall and spring semesters. Overall, ITSC coordinates approximately 30,000 work tickets each year to address the needs of our customers.

Enterprise, Application, & Infrastructure Services (EAIS) maintains and supports the servers and application infrastructure for the University. EAIS manages approximately 200 servers ensuring timely and reliable access to business computing resources. The primary business systems include Banner, the University's records system; MyFSU, the campus portal system; WebFOCUS, the University's enterprise reporting tool; and FERRISGO, the University's mobile app. EAIS also supports many cloud solutions used across the University. EAIS offers services focused on process automation and project management to increase efficiencies in existing applications and ensure successful outcomes.

The Network and Telecommunications team in EAIS maintains, develops, and supports the high-speed communications infrastructure for the University's computers, mobile devices, and multi-media devices across the Ferris statewide network. Telecommunications also maintains phone services for the University.

The IT Central Office coordinates administrative operations for IT staff and facilitates IT-related purchases for the University. The IT Central Office includes the office of the Chief Technology Officer and IT Cyber Security team.

#### **INFORMATION TECHNOLOGY (continued)**

The IT Cyber Security team works with members of IT, leaders, and users throughout the Ferris community to ensure IT system security aligns with the goals of the University. The Cyber Security team is instrumental in the development, delivery and maintenance of information security systems to safeguard the University's data, information assets and the supporting infrastructure against unauthorized use, disclosure, modification, damage or loss utilizing Mobile Device Management and encryption. Our cyber security services include the implementation of IT security methods and remediation, monitoring of IT security related events, threat and vulnerability management, and security incident response services.

IT Cyber Security promotes a safe and secure IT operational environment through assessment and hardening of systems. The team coordinates and communicates security related information to the University community. Ongoing assessments identify confidential, proprietary, and sensitive information resources to determine appropriate use and access, and to employ measures to protect the resources from unauthorized access and/or disclosure.

#### INTRAMURAL AND RECREATIONAL SPORTS

Annually, more than half of the student body participates in organized recreational sports activities, including extensive intramural and club sport programs. Other students participate in informal recreation activities. Ferris provides ample facilities for athletics and recreation, including a Student Recreation Center with pool, weight room, basketball and volleyball courts, and an indoor track; a golf course; a sports complex including full and half-size ice rinks, additional basketball and volleyball courts; racquetball courts and indoor and outdoor tennis courts.

#### KENDALL COLLEGE OF ART AND DESIGN OF FERRIS STATE UNIVERSITY

#### HISTORY OF KENDALL COLLEGE OF ART AND DESIGN

The roots of KCAD lead back to 1928 and Helen M. Kendall, the second wife of nationally known Grand Rapids furniture designer David Wolcott Kendall. In her will, Mrs. Kendall established the David Wolcott Kendall Memorial School as a way to continue her husband's legacy of creativity, education, and innovation. The school opened its doors on March 1, 1931, with a total enrollment of 35 art students at 145 Fountain St., in an area known as Heritage Hill. The school outgrew this location and in 1961 established a new campus at 1110 College Ave. NE. In 1984 as enrollment continued to grow the school expanded its program offerings and sought a larger campus location in the heart of downtown Grand Rapids at what is now 17 Fountain St.

In 1996, KCAD and Ferris State University embarked upon a four-year process of affiliation that culminated in a complete merger in the 2000-2001 academic year. The merger was attractive to both schools, offering a partnership of art, design, and technology that would optimize both schools' strengths, enhance educational offerings to students, and further expand Ferris' presence in Grand Rapids.

In the early 2000's, KCAD began the process of acquiring and renovating the Historic Federal Building at the corner of Pearl Street and Division Avenue in downtown Grand Rapids, but it wasn't until the fall of 2012 that the building's LEED-certified remodeling was revealed to the public. All the building's historical aesthetics were preserved, while the interior was outfitted to meet the demands of 21st century.

In the fall of 2013, KCAD finalized a merger with Urban Institute for Contemporary Arts [UICA] which has enabled both organizations to reach a broader audience through a unique synergy around contemporary art. The UICA not only supports curricular needs, but also engages the greater Grand Rapids community.

#### **MISSION**

As a college within Ferris State University, Kendall College of Art and Design prepares students for leadership in the visual arts, design, art history, and art education; provides innovative, collaborative education that fosters intellectual growth and individual creativity; and promotes the ethical and civic responsibilities of artists and designers, locally and globally.

#### **VISION**

As an innovator in art and design education, KCAD will cultivate a student-centered learning community that fuels the regional economy with creative leaders and critical thinkers with global perspectives.

#### KENDALL COLLEGE OF ART AND DESIGN OF FERRIS STATE UNIVERSITY (continued)

#### **VALUES**

#### **Student-Centeredness**

KCAD will focus on supporting the whole student through life-long learning, removing barriers to education, and increasing professional preparedness.

#### **Diversity and Inclusion**

KCAD values a diversity of people and beliefs, promoting an inclusive, welcoming, supportive, and open campus for all.

#### **Academic Excellence**

Through the combination of intensive classroom learning, faculty and staff development, real-world experience, and internal resources, KCAD strives to educate students who solve problems, think critically, and achieve their aspirations.

#### Collaboration

KCAD fosters strong connections both within the institution and in the external community to create a depth and breadth of opportunities for students.

#### Sustainability

KCAD understands the critical need for financial, social, and environmental sustainability.

#### KENDALL COLLEGE OF ART AND DESIGN OF FERRIS STATE UNIVERSITY (continued)

As part of Ferris State University, Kendall College of Art and Design is accredited by:

The Higher Learning Commission 230 South LaSalle Street, Suite 7-500 Chicago, IL 60604-1413 (800) 621-7440

Kendall College of Art and Design of Ferris State University is an accredited institutional member of:

The National Association of Schools of Art and Design 11250 Roger Bacon Drive, Suite 21 Reston, VA 22090

(703) 437-0700

The Kendall College of Art and Design of Ferris State University Interior Design program is accredited by:

The Council for Interior Design Accreditation

206 Grandville SW Grand Rapids, MI 49503-2822 (616) 458-0400

The Kendall College of Art and Design of Ferris State University Master of Architecture program has been granted Candidacy status for accreditation by:

The National Architectural Accrediting Board 1101 Connecticut Avenue NW, Suite 410 Washington, DC 20036 (202) 783-2007

#### **Bachelor of Fine Arts in:**

Art Education with K12 Art Education Certification

Collaborative Design Digital Art and Design Drawing

Fashion Studies
Furniture Design
Graphic Design
Illustration
Industrial Design
Interior Design
Medical Illustration

Metals and Jewelry Design

Painting Photography Printmaking

Sculpture and Functional Art

#### **Bachelor of Science in:**

Art History

Master of Architecture Master of Art Education Master of Arts in Design

**Master of Arts in Visual and Critical Studies** 

Master of Fine Arts in Drawing Master of Fine Arts in Painting Master of Fine Arts in Photography Master of Fine Arts in Printmaking

#### **OFFICE OF MULTICULTURAL STUDENT SERVICES**

The Office of Multicultural Student Services (OMSS) promotes the intellectual understanding and appreciation of diversity, inclusion and social justice by creating opportunities for learning and leadership development for the campus community. In addition, the office provides meaningful support to assist in the transition, retention, and graduation of underrepresented student populations.

As students matriculate through Ferris, the OMSS staff is committed to supporting students through five pillars of service:

**Advocacy** - OMSS makes every attempt to ensure that our students' college experiences are fair and as rewarding as possible by providing meaningful support.

**Leadership Development** - Through the T.O.W.E.R.S. Leadership Development Program, OMSS provides development opportunities for students to learn and develop important transferable skills that will assist them in becoming leaders on campus and in their future careers.

**Mentorship** - OMSS staff provides one-on-one guidance to students and organizations to encourage growth and development and to help them make healthy choices socially and academically.

**Cultural Awareness** - OMSS sponsors a variety of programs, guest speakers, and discussions to engage the campus community and facilitate student learning as it relates to multiculturalism and inclusion.

College Access - OMSS spreads awareness and creates a college-going culture to prospective middle and high school students through the federal and state funded MI GEAR UP/KCP College Day Program. OMSS coordinates many cultural awareness events throughout the year, listed are just a few: Conversations on Race, #NoType Campaign Against Stereotypes, Transitions to Success: Minority Freshman Orientation, Cultural Connections Open House, Hispanic Heritage Month Celebration, Native American Heritage Month Celebration, Dr. Martin Luther King, Jr. Celebration, Black History Month Celebration, Women's History Month Celebration, Asian American History Month Celebration, OMSS Minority Graduate Recognition Program, T.O.W.E.R.S. Leadership Development Program, and Black Male Network Initiative.

#### **OFFICE OF TRANSFER AND SECONDARY SCHOOL PARTNERSHIPS**

The Office of Transfer and Secondary School Partnerships promotes access to higher education and degree attainment by facilitating successful transfer of college and articulated credit for transfer students and provides opportunities for high school students to earn college credit through Secondary Partnership Agreements that include college readiness, dual enrollment, concurrent enrollment, early/middle college and articulation for high school students. The Office serves as the hub for collaborations between high schools, career and technical education centers, early/middle college programs and high schools, postsecondary institutions and Ferris State University.

#### RETENTION AND STUDENT SUCCESS

Retention and Student Success (RSS) supports students academically by providing services that enhance retention and graduation. RSS collaboratively contributes to the institutional culture and programmatic efforts that support students' transition and integration into the University community as well as their academic success and career preparation.

#### **STUDENT AFFAIRS**

The Division of Student Affairs is committed to creating a campus environment that promotes student learning and positive, healthy, and safe living experiences through our services and activities. This is accomplished through a variety of programs and services for students through the following departments: Birkam Health and Counseling Centers, Center for Leadership Activities and Career Services, Office of Multicultural Student Services, Student Conduct, Student Employment, Student Life, University Center, University Recreation, Admissions, Registrar's Office, Financial Aid, Institutional Research & Testing and Enrollment Services. These departments contribute to the institution's mission of preparing students for leadership and involvement in an increasingly diverse, technologically sophisticated, and complex global society by offering a broad range of programs, activities, professional development and leadership opportunities.

#### STUDENT EMPLOYMENT

The Student Employment Office is located in the Timme Center for Student Services. Its goal is to assist students in finding part-time employment that will provide income while attending Ferris, as well as help them learn transitional skills that will benefit them upon graduation. There are over 2,000 student employees on campus every year. In addition to helping students find jobs on campus, Student Employment offers off-campus job postings for area businesses. The Office participates in the Federal Community Service Work Study Program that allows students to work in community-based positions in the area such as the local food pantry, working as a reading tutor for local students, or the local recycling center. Students may also sign up for the Quick Cash program that puts them in touch with local residents who are looking to hire students for odd jobs such as yard work, painting, etc. More information on Student Employment can be found at

http://www.ferris.edu/HTMLS/admision/financialaid/employment/index.htm

Having a part-time job while going to school is a great way for students to interact with others, learn valuable job skills, and earn some spending money to keep student loans to a minimum.

#### FERRIS BUILDINGS AND POINTS OF INTEREST

**Alumni Building** (1929) - The oldest building on campus and the only building to survive the fire in 1950, the Alumni Building houses the University Archives and Extended and International Operations, which administers Ferris Statewide, Ferris Online, Conference and Professional Services, Entrepreneurship Institute, Academic Incubator, and the doctorate program in Community College Leadership. Classrooms and faculty offices for the College of Arts and Sciences are also in this building, as well as the office of Ferris State University TORCH student newspaper.

Arts and Sciences Commons (1996) - This building houses Arts and Sciences faculty and administrative offices, Retention & Student Success faculty and administrative offices, the Shimadzu Core Laboratory for Academic and Research Excellence, and the Card Wildlife Education Center. The building also features "The Visionary," a mural - one of the largest of its type in the world - depicting the history of FSU. The Arts and Sciences Commons structure connects the Science and Starr Buildings.

**Automotive Center** (1956) - The Automotive Center (formerly Trade and Industrial Center) comprises the instructional and lecture facilities for Automotive Services, Automotive Management and Automotive Engineering Technology.

**Birkam Health Center** (1959) - This building houses the Birkam Health Center as well as the Personal Counseling Center to provide a wide variety of health care and mental health services. It is also the home of the Office of Student Conduct and the Ferris Youth Initiative.

**Bishop Hall/College of Education & Human Services** (1967) - Built as a residence hall, Bishop Hall/College of Education was remodeled in 1986 to house the College of Education & Human Services administrative offices and classrooms. Early Learning Center (formerly Tot's Place) is also located in this building.

**Business Building** (1970) - The College of Business houses regular and team-based classrooms and computer labs (Mac, PC, Networking, Security, and Imaging & Media Production), as well as administrative and faculty offices. The facility also includes a recently renovated auditorium that accommodates more than 200.

**Creative Arts Center** (1965) - This building houses the studios, classrooms, and faculty offices needed for the Studio Arts in the College of Arts and Sciences.

**Ewigleben Sports Complex/Ice Arena** (1974) - This building is comprised of two indoor ice rinks and a recreational wing with facilities for intercollegiate hockey, recreational hockey and skating, basketball, and volleyball, all completed in 1975. An addition completed in 1981 includes fitness and sports medicine facilities and a volleyball arena. The Ice Arena underwent a \$3.3-million-dollar renovation project in the Summer of 2008. New piping & chiller system were installed, along with new concrete floors in both ice surfaces. Additionally, all new boards and tempered glass were added, along with upgrades to all of the locker rooms. The new "Bulldog Media/Meeting Room" was added in 2014.

Ferris Library for Information, Technology, and Education (FLITE) (2001) - Located in the heart of the main campus, FLITE features a variety of work and study spaces, including an information commons, 4 instructional studios, 7 seminar rooms, 52 individual and group study rooms, a reading room, an extended-hours study area during midterm and final exam periods, and the Faculty Center for Teaching and Learning (FCTL) Learn Lab, all with wireless access capability. The building has a total seating capacity of 1,300 with access to 172 computers. FLITE librarians taught over 297 instruction sessions in Fall 2017 for Ferris students. Additionally, FLITE librarians bring library instruction to Ferris students around the state through face-to-face instruction and videoconferencing. FLITE is a U.S. Government Documents Depository, a Patent and Trademark Depository Library for Western Lower Michigan, and a depository for the U.S. Bureau of the Census. FLITE is the home to several other university departments including the Faculty Center for Teaching and Learning, Media Production, the Office of Multicultural Student Services, the Jim Crow Museum of Racist Memorabilia, the Office of Research and Sponsored Programs, and the Academic Literacies Center comprised of the University Writing Center and the Academic Support Center.

**First Lady's Attic** (2009) - Ferris State University is committed to providing opportunities for its students, including the opportunity to get professional clothing for a class presentation, internship or job interview at the First Lady's Attic, located in the University Center. Founded in 2009 by Patsy Eisler, the First Lady's Attic accepts donations of professional clothing from alumni, staff and community members. A Ferris student can pick up an outfit free of charge and it is theirs to keep. The First Lady's Attic ensures that all Ferris students are dressed appropriately for success. The Attic is managed by the Diversity and Inclusion Office. For more information, please visit, <a href="http://www.ferris.edu/flattic/">http://www.ferris.edu/flattic/</a>.

**G. Mennen Williams Auditorium** (1961) - This facility houses FSU's theater program and serves as the largest multipurpose auditorium for the FSU campus. With seating for 1,644, Williams Auditorium hosts musical, dramatic, cultural, and convocation events throughout the year. It also is available for public rental use when scheduling allows.

Granger Center for Construction & HVACR (2003) - The Granger Center for Construction & HVACR is a state-of-the-art facility - an interactive learning center where all structural steel, process piping, mechanical systems, and electrical systems are exposed and, where appropriate, accessible to students. The Center focuses on both theory and application. Its laboratory facilities provide a practical, "handson" experience using an extensive array of sophisticated up-to-date equipment devoted to testing and solving problems students are likely to encounter in the field.

**Heavy Equipment Center (HEC)** (1987) - This 53,000-square-foot building accommodates students in the 2- and 4-year Heavy Equipment Technology programs. The HEC building is the largest facility in the country dedicated to educating and train graduates for entry into the heavy equipment industry workforce. Additionally, it is home to the Heavy Equipment Service Engineering Technology B.S. Degree, the only one of its kind in the U.S.

Interdisciplinary Resource Center (IRC) (1969) (Renovated in 2007) - This building contains one large lecture hall seating 120, five classrooms with state-of-the-art teaching technology seating 30-50, television studios, the Center for Latin@ Studies, and the Office of International Education (which includes one computer classroom). The second-floor houses faculty from the College of Business. Connected to the College of Business building, the IRC also features a Starbucks in the heart of a comfortable area where students can gather, study and relax between classes.

Jim Crow Museum (2006) - The Jim Crow Museum is a national and international resource for individuals and groups interested in learning more about race, race relations, and racism. Located in the lower level of FLITE, the museum is this nation's largest publicly accessible collection of racial- and segregation-based artifacts. The museum is FREE to the public and features six exhibit areas—Who and What is Jim Crow, Jim Crow Violence, Jim Crow and Anti-Black Imagery, Battling Jim Crow Imagery, Attacking Jim Crow Segregation, and Beyond Jim Crow. The museum also offers a comprehensive timeline of the African American experience in the United States. The timeline is divided into sections: Africa before Slavery, Slavery in America, Reconstruction, Jim Crow, Civil Rights and Post Civil Rights.

Regular hours are Monday through Friday from 12-5 p.m. To schedule a group tour, call (231) 591-5873 or at <a href="mailto:jimcrowmuseum@ferris.edu">jimcrowmuseum@ferris.edu</a>. Please refer to the calendar of events for availability. Visitors to the Jim Crow Museum are prohibited from photographing or video recording any portions of the museum. Exceptions to this policy can be made at the sole discretion of museum staff and might include special events, scholars who have arranged in advance of their visits, and credentialed members of the press. Note: Because many of the museum's artifacts and media pieces contain explicit images of violence, nudity, offensive language, and other mature themes, the museum is recommended for those 12 years of age and older.

**Katke Golf Course** (1974) - This course offers 21 holes of championship golf. The original 18-hole course is a par 72 measuring 6,967 yards from the Black tees, 6,317 from the Crimson tees, 5,648 from the Silver tees and 4,752 from the Gold tees. Katke also features a "Family Tee" for juniors and new golfers. The D.O.G. Tee, or *Developing Original Golfers* Tee, allows new golfers the ability to play with more experienced players.

Katke's award-winning practice facility features three regulation holes (#19, #20 and #21), 100,000 square feet of natural grass teeing space, six target greens, a short game area for pitching, chipping, and bunker play, and multiple putting greens.

A new addition to Katke is the Ken Janke Sr. Golf Learning Center. The new facility provides a learning environment for students, members and guests, featuring four Trackman Simulators, three heated hitting bays for simulated golf and weekly league play. The facility will also feature an indoor practice green, state of the art club repair and fitting offerings, and will be home to the Michigan Golf Hall of Fame.

The Katke Clubhouse sits atop the highest point in Mecosta County with excellent views of the county to the west and of the FSU Campus to the east. The clubhouse provides full-service amenities including a fully stocked Golf Pro Shop, men's and women's locker rooms, Founder's Grille, which features a variety of food and beverage options, and a Multi-Purpose Room with seating for up to 50 guests, perfect for business meetings or small parties.

PGA Professional Staff is available daily, providing all of the needed services for golf-outing events, tournament needs, golf instruction and clinics, and custom club fitting. The golf course is conveniently located adjacent to the Holiday Inn Hotel and Conference Center.

McKessy House (1989) - McKessy House, resembling an Old English cottage on Cedar Street, north of Williams Auditorium, was purchased by Ferris State University in 1989 as a result of a generous gift from Gerald McKessy, a 1929 graduate of Ferris's college-preparatory program who went on to graduate from the Detroit College of Law in 1933. Mr. McKessy was a charter member of the President's Club, a member of the Phoenix Society, a founding father of the Alumni Foundation, a 12-year member of the Board of Directors of the Alumni Association, and a recipient of the Distinguished Alumnus Award in 1971 for the generous donation of his time and talents to Ferris State University. Mr. McKessy donated stock, the proceeds of which were used to buy the house, storage barn, and two acres that are now utilized as parking and additional Arts and Sciences classroom space. Mr. McKessy's gift also made it possible to remodel the house, which is currently occupied by the division of Governmental Relations and General Counsel. This division is responsible for governmental and community relations, legal affairs, equal opportunity, and labor relations.

Michigan Art Walk (1996) - The Michigan Art Walk is an ongoing project whereby original pieces of art work created by Michigan artists are installed throughout campus and linked by a meandering pathway, ultimately reaching into the Big Rapids community. The inaugural sculpture of the Michigan Art Walk, by Ann Arbor-based artist Barron Naegel, was installed in the fall of 1996. Also installed in the fall of 1996 were a wall sculpture by Daniel Roache, under the auspices of the Presidential Art Collection, and the main panel of Robert Barnum's "The Visionary," which depicts the history of Ferris State University. The unveiling of "Escape," an outdoor sculpture by R. Farrington Sharp, on October 17, 1997 continued the project, along with the side panels of "The Visionary" which were unveiled on February 20, 1998, completing Barnum's triptych. "Totem Stack," a sculpture by Ferndale artist Albert Young, was unveiled on May 7, 1998. "Muse" by Irina A. Koukhanova, was dedicated on November 19, 1998, and sculptor Fritz Olsen's "Ripples" was unveiled November 19, 1999. Lois Teicher's functional piece, "Bench with Three Deep Seats," was dedicated on June 14, 2000. "Ferris Arch," a limestone sculpture by Kenneth Thompson, was dedicated October 10, 2001. Mark Chatterley's "Journey to the Body Collective," a flying wall sculpture located in the reading room at FLITE, was dedicated on October 29, 2002. Robert Barnum's "Of Thought and Reason," a 130-foot-long, 10-foot-tall painting on canvas located in FLITE's

Extended Study Area was unveiled on August 28, 2003. Ray Katz's "Celebration," a large-scale metal sculpture, was unveiled September 3, 2004. The "TO STRIVE, TO SEEK, TO FIND" sculpture is dedicated to the 125th anniversary of FSU. The sculpture was created in a partnership between Ferris Fine Arts and the campus Welding Engineering Technology Program and was funded under the FSU Festival of the Arts. Important comments, quotes or sayings about Ferris are cut into the figure from support plates redefining viewer response and increasing level of content. The Art Walk pieces, along with information about the artists, can be viewed at https://ferris.edu/artwalk/homepage.htm.

Michigan College of Optometry (2011) - The program occupies a state-of-the-art 87,000 square foot building that was the University's first to earn Leadership in Energy and Environmental Design (LEED) Gold certification. The first floor of the building is home to the University Eye Center, providing full-scope and specialty eye health, vision, and interdisciplinary care for patients from the community and around the state. The Dow Interactive Eye Learning Center on the third floor has 40 fully equipped examination lanes for students to learn and practice their skills as future Doctor of Optometry. The classrooms and seminar rooms on the second floor contain modern, modular learning and study spaces.

Music Center (1962) - The Music Center is in the heart of the campus at the foot of the Carillon Clock Tower, between the FLITE Library and the Top Taggart Field football stadium. The Music Center features 2 large rehearsal rooms for a number of musical ensembles offered to students and community members. These musical groups include the Concert Band, Symphony Band, Summer Band, Pep Band, Jazz Band, Chamber Orchestra and Concert Choir. These large rehearsal rooms are also equipped with state-of-the-art video and sound technology for instruction of a large variety of general education music courses offered to all students, such as Music Appreciation, American Pop Music, Music Fundamentals, Music and Culture, and Film Music. There are also three practice rooms, each equipped with an acoustic piano, that are available to all students for individual and small group practice. There is also a keyboard lab, with 15 full-sized digital pianos, designed for beginning group piano classes. The music faculty offices are also located in the Music Center.

National Elastomer Center for Plastics and Rubber Technology (1987) - The Ferris Plastics and Rubber program is the largest and most respected undergraduate program of its kind in the United States. The Plastics B.S. program was started in 1982 and continues to fill a great need in the growing plastics industry for technically trained personnel. Ferris graduates gain immediate status as recognized technical leaders. This innovative program provides students with a background that includes topics such as processing, material testing and properties, and mold and product design. Classes emphasize hands-on learning, using the same type of equipment that is currently used in the industry. The plastics building was expanded in 1998 and renamed the "National Elastomer Center" to include educational space for the new rubber degrees. The rubber program is a unique educational experience with graduates being sought after by the rubber industry. Coursework follows the original plastics degree in processing, testing, and design, but also includes rubber compounding. The plastics and rubber industry has shown support for the Ferris programs by sponsoring the construction of the Plastics Building in 1987 and the expansion in 1998 with funding for equipment and supplies, providing job experience by employing our students for summer internships and hiring our graduates.

**Pharmacy Building** (1972) - Designed to house all on-campus operations of the College of Pharmacy, this building includes specialized laboratories and the Ferris Pharmacy Care Clinic as well as an antique pharmacy exhibit.

**Presidential Art Collection** (1996) - Daniel Roache was chosen as the first contributor for a collection featuring commissioned works by Michigan artists honoring Ferris presidents. His aluminum, wall-mounted sculpture representing the seven (at that time) academic colleges hangs in the Williams Auditorium lobby. A bronze bust of President Byron Brophy by Midland sculptors James S. Hopfensperger and Joan Hopfensperger-Most was dedicated on April 30, 1999. It is on display in the Ferris Library for Information, Technology, and Education (FLITE).

**Quad Café** (2015) - The Quad Café includes an All-You-Care-To-Eat Marché Style Dining section where cooks prepare fresh foods in the Exhibition Style of cooking. The Quad Café offers a take-out option along with a variety of seating arrangements that include small individual areas as well as family-style seating, most with an outstanding view of the central campus quad. Located next to The Quad Café is the Grill Pit and the Snack Shack, a unique retail dining section with options that include the newest feature, the "Meal X-Change." The Meal X-Change allows meal plan participants the opportunity to use one of their unlimited meal swipes for a quick meal to go. Available within the retail section is a kiosk and online ordering app which allows patrons to order and pay for their selections in advance. Conferences, meetings, receptions, and banquets are all hosted and customized by the award-winning Catering Division. For more details call: (231) 591-2605.

**Racquet Facility** (acquired in 1980) - The facility offers four indoor hard tennis courts, ten outdoor hard courts, four 36' clay courts and fifteen 60' tennis courts (including one clay court) for junior players, two indoor racquetball courts/wallyball courts, cardiovascular and free-weight equipment, aerobic and fitness classes, tennis lessons, clinics and league programs, rental equipment and a full-service tennis pro shop. This facility serves intercollegiate athletes, the club tennis team, faculty/staff, students, and the general public.

**Rock Café** (2008) - The Rock Café incorporates European-style marketplace décor where cooking aromas, product freshness, and abundance are prevalent. An emphasis is placed on food merchandising, and also includes casual café-style seating. Marketplace concepts also referred to as Marché concepts or food emporiums, are the new generation in student dining. A marketplace concept provides an integrated food production and dining experience with an emphasis on fresh ingredients and made-to-order preparation. It is characterized by exhibition cooking at several distinct food platforms. Students today want an element of entertainment with their dining experience, a concept we call "eatertainment." A marketplace concept offers this as the food becomes the "star" and the staff is on "stage."

**Science Building** (1956) (Remodeled and expanded in 1967 and completely renovated in 1997) - This building provides teaching auditoria, classrooms, and science laboratories for the College of Arts and Sciences, as well as the Rawlinson Observatory, John and Rhea Smith Greenhouse, and Reitz Reading Room.

**Starr Building** (1961) (Renovated in 1995, with frequent upgrades) - Students now enjoy state-of-the-art instructional equipment, multimedia labs, study rooms, and lounges. It is FSU's largest general classroom building and houses the Educational Counseling and Disabilities Services office, the Museum of Sexist Objects and Williams Auditorium, where dozens of live performances and special events are offered each year.

**Student Convocation Center/Wink Arena** (1999) - This 42,000-square-foot facility, located adjacent to the Ewigleben Ice Arena, seats 2,400, and includes prime sections of chair-back seating. The building complex features an expanded lobby that adjoins the Ice Arena with a pro shop, concession stands, and a display for the Bulldog Hall of Fame. This center serves as the home for the FSU men and women's basketball programs and is used for commencement ceremonies, major concerts, and special events.

**Student Recreation Center** (1998) (Renovated in 2018) - The former HPE/Wink Arena building was remodeled and reopened August 30, 1998. The facility gives students, faculty, staff, and community members a modern gymnasium, weight room, aerobic rooms, exercise machines, elevated track, 40-foot climbing wall, and an indoor swimming pool.

**Swan Technical Center** (1966) (Completed renovation in 2018) - This building contains many classrooms and laboratories designed specifically for engineering and engineering-technology instruction. The building contains a large lecture hall in addition to the classrooms and laboratory spaces for the Welding, Manufacturing and Mechanical Engineering Technology programs.

Timme Center for Student Services (CSS) (1967) (Renovated 2002) - As the official "welcome center" for the University, the Timme Center for Student Services (CSS) serves as a one-stop service center in which students can register for classes, obtain financial aid and housing information, request transcripts, pay bills, and inquire about student employment opportunities. Highlights of Timme CSS include a glass atrium that extends the full height of the eastern side of the building and a second atrium facing State Street, providing natural sunlight and openness for the building. Formerly the campus library, the Timme CSS is a place of diversity, art, history and service. The first floor houses the Financial Aid, Student Financial Services, and Student Employment offices; the offices of Admissions, Registrars, Enrollment Services, Academic Senate, and Institutional Research are on the second floor. The third floor features a display of Ferris historical memorabilia, as well as houses the offices of the President, Provost & Vice President for Academic Affairs, Vice President for Student Affairs, Vice President for Diversity and Inclusion, Budgetary Planning and Analysis, and Testing. The carefully chosen combination of offices and services provides a wonderful welcome to all constituents in the middle of campus.

The Early Learning Center (formerly Tot's Place) (1987) - The Early Learning Center is located on the first floor of Bishop Hall. The center is a nationally accredited educational learning center providing programs for children of FSU students, faculty/staff, and the surrounding community. The Early Learning Center also serves as a laboratory setting which facilitates hands-on experiences for Ferris students preparing for future careers in education.

**University Center** (2015) - The University Center provides a wide variety of services and activities to meet the needs of students, faculty, staff and guests of the university. The center offers an updated any time dining service with a retail component, Starbucks Coffee Shop, Barnes & Noble Bookstore, Fine Arts Gallery, First Lady's Attic, several multi-purpose meeting rooms, a ballroom, commuter lounge and study lounge with computers and printing capabilities. Also, there are several lounges that provide comfortable areas for studying, relaxing and social engagement. Offices for student organizations include The Student Government of FSU, Entertainment Unlimited (programming board) and Veteran's Association. On the administrative side, the offices include the Dean of Student Life, Center for Leadership, Activities and Career Services, Catering Services, University Center, Veteran's Support, LGTBQ+ and TAC IT Solution Center.

**Victor F. Spathelf Center for Allied Health** (1979) - This four-level structure contains the specialized classrooms, laboratories, and offices for the students, faculty and administration of the College of Health Professions.

### FERRIS STATE UNIVERSITY CALENDAR

### Fall Semester, 2018

Aug. 23-24	Late Registration
Aug. 27	Classes begin

Aug. 27-30 Drop/Add by 5:00 PM Thursday

Sept. 3 Labor Day - no classes Oct. 22 Mid-term grades due

Nov. 1 Last day for approved unqualified W grade

Nov. 21 Thanksgiving recess begins

Nov. 26 Classes resume
Dec. 7 Last day of classes

Dec. 10 Examination week begins
Dec. 14 Last day of examination week

Dec. 15 Fall Commencement

Dec. 17 Final grades due by 1:00 PM

### Spring Semester, 2019

Jan. 10-11	Late Registration
Jan. 14	Classes begin

Jan 14-17 Drop/Add by 5:00 PM Thursday
Jan. 21 Martin Luther King Day - no classes

Mar. 9 Spring recess begins
Mar. 11 Mid-term grades due
Mar. 18 Classes resume

Mar. 28 Last day for approved unqualified W grade

Apr. 18 Mid-term break begins - no classes

Apr. 22 Classes resume
May 3 Last day of classes

May 6 Examination week begins
May 10 Last day of examination week
May 10-11 Spring Commencement
May 13 Final grades due by 1:00 PM

### Summer Semester, 2019

May 20 Late Registration May 21 Classes begin

May 21-24 Drop/Add by 5:00 PM Friday May 27 Memorial Day - no classes

July 4Independence Day recess - no classesJuly 11Last day for approved unqualified W gradeAug. 14Last day of summer semester classes

Aug. 19 Final grades due by 1:00 PM

### **TELEPHONE NUMBERS (frequently used)**

The telephone number for the Ferris State University Call Center is (231) 591-2000; the telephone operator can assist you. Most colleges, departments and offices also have their own numbers. The toll-free number is (800) 433-7747. Some frequently called numbers are listed below:

### **Academic Deans' Offices** College of Arts and Sciences ......591-3660 College of Education & Human Services ......591-3648 College of Engineering Technology .......591-2890 College of Health Professions ......591-2270 College of Pharmacy ......591-3780 Kendall College of Art & Design......(616) 451-2787 Michigan College of Optometry at FSU......591-3706 **Academic Services Extended and International Operations** Ferris Statewide & Online (off-campus & online offerings) ......591-2340 Office of International Education ......591-2450 **Student Services** Admissions & Records......591-2100 Birkam Health Center......591-2614 Financial Aid/Scholarships......591-2110 Student Financial Services......591-3972 Center for Leadership Activities & Career Services (CLACS) ......591-2685 Institutional Research & Testing ......591-3628 Residential Life (Housing)......591-3745 Student Employment ......591-2012 General Athletic Department .......591-2860 Public Safety......591-5000 University Advancement & Marketing......591-3815 Kendall College of Art & Design ......(616) 451-2787 Admissions – dial main number and ask for ...... EXT 3011 College Counselor - dial main number and ask for ...... EXT 1136 Enrollment Management - dial main number and ask for ......EXT 1113 Financial Aid - dial main number and ask for ...... EXT 1112 Library - dial main number and ask for ......EXT 1121 Registrar - dial main number and ask for......EXT 1128

2018-2019 FIRST-TIME FRESHMAN SCHOLARSHIPS						
<u>Scholarship</u>	# Awarded	Total Amount	Average Award			
Founder's	81	\$963,900	\$11,900			
President's	57	\$342,000	\$6,000			
Provost's	158	\$711,000	\$4,500			
Dean's	192	\$672,000	\$3,500			
Ferris Gold	196	\$392,000	\$2,000			
Ferris Crimson	233	\$349,500	\$1,500			

### **FEDERAL**

Teacher Education Assistance for College and Higher Education Grant (TEACH)

The Federal Pell Grant

The Supplemental Educational Opportunity Grant

### **STATE**

Gear Up Grant
KCP Future Faculty Fellowship
Michigan Competitive Scholarship
Michigan Nursing Grant
Tuition Incentive Program (TIP)

### **INSTITUTIONAL**

Ability Scholarship

Academic Opportunity Scholarship

Athletic Grants (Individual Sports)

COB Leadership Scholarship

College of Business Scholarship

Community Based Scholarship

**COT Student Kickoff Award** 

Dean's Scholarship

Doctor of Pharmacy Scholarship

**EIO Statewide Blitz** 

**Entertainment Unlimited Scholarship** 

Ferris Grant

Ferris Merit Grant

Ferris Support Grant

Ferris Youth Initiative Scholarship

Founder's Scholarship

FSU Native American Tuition Waiver

Honors Residential Life Scholarship

International Transfer Scholarship

Kelso-Battle Scholarship

Kendall Assistance Grant

Military Veteran's Scholarship

MyPlace Study Abroad Scholarship

New Student Reception Scholarship

Phi Theta Kappa Scholarship

President's Invitational Scholarship

President's Scholarship

PTM Scholarship

Skills USA Scholarship

Spaghetti Bridge Competition

Study Abroad Scholarship

Transfer Presidents Scholarship

Transfer Gold Scholarship

Transfer Crimson Scholarship

Wade McCree Scholarship

Wenrich Tuition Scholarship

### **GRANTS AND SCHOLARSHIPS**

1968 Football Scholarship A.M Aguirre Memorial Abigail Smith Timme AFSCME Local 1609

Alice & George Wales Hockey Alumni Association Legacy

American Hotel Foundation Scholarship
American Professional Estimators Scholarship

Amerikam Scholarship

Andrew & Barbara Young Scholarship

Andrew Jeffrey Crim Justice Antigua Annual Scholarship Architecturial Metals

ASHP Student Leadership Award Baarman Family Endowed Scholarship

Bachelor of Integrative Studies Barbara Reuther Memorial Nursing

**BCI New OD Scholarship** 

Big Rapids Garden Club Scholarship Bill & Theresa Streeter Family Sch.

Biology Faculty/Staff

Board of Nursing Scholarship - MSN

Boyce Family Hockey Brian McDonald Scholarship

Brudy Memorial Pharmacy Scholarship

Bush Insurance Scholarship

C. Alan Tressler Memorial Scholarship Fund Canadian Lakes Garden Club Scholarship

Canteen Services Inc. Scholarship CCNA Certification Scholarship

Charles & Kimberly Christmas Scholarship Charles G. Jehnzen Basketball Scholarship

Charles Jehnzen Scholarship - CET Charter Schools Office Scholarship CHP Empowerment - Health Professions Chemical Bank Endowed Scholarship

Clare & Patsy Johnson

CM Industry Golf Outing Scholarship Coach Walton & Barbara Piggott

College of Business Management Department

Collins/Collins Ekman Scholarship

Construction Assoc/Don Purdie Mem Sch Construction Tech & Mgmt. Stu Competition Craig & Tamara Amey Beyond the Books

Criminal Justice Class of 1983

**CVS Pharmacy Award** 

D. Edwards Intercollegiate Soccer

Daniel Tyler Scholarship

David & Carol Drake Scholarship David E. Hamilton Endowed

David Stickles Endowed Scholarship

David Prior Scholarship

David Williamson Endowed Scholarship

**DECA Scholarship** 

**Delta Dental Foundation Annual** 

AAPS Community Engagement Scholarship

A. Cramer Memorial Scholarship Abbott Laboratories Scholarship

Advantage Technical Services (fka TAC Auto)

AITP Scholarship

Alton & Evelyn Brayton Scholarship

American Asoc. of HTG, REF and A/C Eng. American Photo Marketing Scholarship American Subcontractors Assoc of Michigan Andrea L. Warfield Memorial Endowed Scholarship

Anne Szabunia Memorial Scholarship Arab American Pharmacist Assoc. Arnold & Carolyn Johnson Scholarship

Atwell, LLC Surveying

Barbara Chapman International Study

Barnes & Noble Scholarship

Beacon Endowment (Faculty/Student)
Bill & Lynne Scheible Scholarship

Bingman Scholarship Blanche Arnold Scholarship Board of Nursing Scholarship - RN

Boochard Family FSU Endowed Scholarship Brett Smith Hockey Endowed Scholarship Brian Chapman Memorial PGM Scholarship

Brian Tomczyk Memorial

Builders Exchange of GR & W. MI

**Business Student Assistance Scholarship** 

Call Family Scholarship

Canadian Lakes Mecosta County Scholarship CAS Dean's Legacy Annual Scholarship

Charles & Dorothy Peterson Charles & Mary Bacon Charles Hampton Scholarship

Charmaine Smith Students with Children

Chase Plastic Scholarship CJ General Scholarship

Clare Mugford R.N. Memorial Endw. CNH Industrial Annual - CET

College of Business Dean's Annual College of Education Alumni Scholarship

Construction Mgmt industry

Coppess Family Football Scholarship

Cory Myrie Memorial Criminal Justice Annual Cummings Scholarship

Cullen Integrative Studies Scholarship
D & T Wilhelm Volleyball Endowed

Dacho & Ruth Dachoff
Daudi Book Scholarship
David D. Whalen Scholarship
David Pao International Scholarship

David R. Greer Surveying Engineering Scholarship

Dee Kap Memorial Scholarship Delta Tau/Lambda Chi Scholarship Diane Nix Memorial Scholarship

Dettman Family Endowed
Dick Brammer Scholarship
Dieter H. Weiss Award
Doc Heeter Blueline Club
Dominic Ciarmitaro ISI Memorial

**Donald Lowell** 

Douglas Froelich Scholarship

Dr. Adnan Dakkuri Pharmacy Scholarship Dr. Henry R. Racki OPT Scholarship Dr. Ian Mathison Endowed Scholarship Dr. Lowell LeClair Scholarship

Dr. Marlene O'Hara Memorial Annual

Dr. Walter Betts Memorial

Dr. William Sakalauskas Scholarship

Duane Bremer Dykstra Scholarship E & J Wurzer Memorial

Ed Harris Memorial Scholarship

Edwin & Barbara Courthright Scholarship

Elizabeth Keeney Scholarship

Elton "Ott" Gingrich Endowed Scholarship

Ensign Family Endw
Ewigleben Scholarship
E.A. Muchlenbeck Scho

F.A. Muehlenbeck Scholarship Fairman Scholarship Fund

Family Fare Pharmacy Scholarship

Fenn & Associates Surveying Scholarship

Ferris Academic Opportunity

Ferris Foundation Need Based Scholarship

FFA/Russel Moffett Scholarship Frances Friar Nursing Scholarship

Frank Karas Scholarship

Fred E. Taylor Endowed Scholarship

Frederick Broemer Award Friar Family Endowed

FSU Alumni Softball Scholarship FSU/GRCC Assist Annual Scholarship

FSU/GRCC Digital Media Software Engineering

Fund Evaluation Group Scholarship G. Mennen Williams Endowed Gary Cousineau - Hockey

Gary Waters Basketball Scholarship

Gentex Corp

George & Kathryn Menoutes Scholarship George Holcomb Memorial Scholarship Fund

Gerace Construction Scholarship

Gilbert Cobb

GM Service Op Auto Tech Scholarship Gordon Kamstra Memorial Scholarship GR New Car Dealers Scholarship Graphic Comm & Graphic Media Mgmt.

H, I, & M Price

Hagerman Family Pharmacy Endowed Scholarship

Harley Halsted Scholarship

Harry Larson Memorial Scholarship

Harry Swartz Pharmacy Administration Award

Dick Dolack Excellence in Officiating Scholarship

Distinguished Zerocrats Scholarship
Doctor of Pharmacy Scholarship
Donald and E. Lyle Magee Scholarship

Donald Shreve Scholarship Donuts with the Dean Award Douglas Hagemann Scholarship

Dr. Adel Makki Pharmacy Endowed Scholarship

Dr. Gabriel Memorial End. Scholarship Dr. Henry Reitz End. Scholarship Dr. Jack Bennett Memorial Scholarship Dr. Merrill R. Murray Memorial Scholarship

Dr. William Maher Annual

Dr. William Sederburg Scholarship

Durst Family Annual E & B Nickles Memorial

E-Commerce Marketing Scholarship

Edward Griffin Memorial Teacher Education Eileen McQuade Memorial Endowed Scholarship

Elizabeth Claucherty Ellen Haneline Memorial

**EU** Ability

**Excellence in Optometry Scholarship** 

Faculty Spon. Stu Dev - A&S
Falcone Memorial Scholarship
Felpausch Pharmacy Scholarship
Ferris & Jean Leach Scholarship
Ferris Cares Opportunity 125

Ferris Foundation Opportunity Scholarship Fortune/Morlock Memorial Scholarship

Frank & Mildred Justin

Frank Marra Memorial Scholarship

Fred Kellogg Scholarship Freudenberg NOK Scholarship FSU Alumni & Friends Scholarship FSU Dining Services Scholarship

FSU/GRCC Digital Animation & Game Design

FSU/GRCC Endowed Scholarship

G Storm Memorial Technical Teacher Education

Gary & Jean Horn
Gary Perelli Football

Geff Reinke Endowed Scholarship

Geodetic Designs

George Bowlby Scholarship George Kossaras Scholarship German Language & Culture Glen's Pharmacy Scholarship Gordon & Pat VanDyke Hockey

GR Chapter of the Const. Specif. Inst. "Art Nelson Mem"

Grace Fleming R.N.

Gregory Dreuth Scholarship

Hagerman Family Pharmacy Annual Scholarship

Hammer's 4-C's Award

Harry Melling Memorial Scholarship Health Professions Dean's Student Award

Hedrick Assoc

Helen Ferris Vartan Scholarship Fund

Henry Tschappat Scholarship

Hoexum Scholarship

Hospitality Management Scholarship Howard C. Stross Veterans Scholarship

HS Die Engineering, Inc.

HVACR - Htg. Vent, A/C, Ref. Engineering Scholarship

Insurance Program Annual Scholarship

International Student Endowed J.E. Johnson Skilled Trades

J.P. Nelson

Jack Newcombe Scholarship

James & Georgia Nicholas Endowed James & Katy Moore - Surveying James Bolthouse Memorial Scholarship

Jan Vonk Endowed (Kendall)
Jean K. Elder Endowed Scholarship
Jeff & Annette Rowe Pharm D/MBA Annual

Jerry and Mary Ford Scholarship Jerry & Glad Scoby Scholarship Jessica Nagle-Wilson Scholarship

Jimmie & Marlene Rodgers Joan Nelson Scholarship John Baylis Football John Christie Scholarship

John Ladd

John P. Nelson Endowed Scholarship John Sebold Memorial Scholarship Joseph Bishop Surveying Scholarship Joseph Sasaki Scholarship Fund

Julia McCormick

Judith & Charles Duddles Scholarship

Karl Huffman

Kathleen & Edward Lunt

**KEBS** Incorporated Scholarship

Ken & Christine Bailey Family Endowed Kendall Digital Media Scholarship

Khagendra Thapa K. Surveying Scholarship

Korean Students Scholarship Kozal & Baker Scholarship L & J Keys Scholarship Lacks Enterprises Inc. Annual Laverne Curtis Scholarship

LeBlond Foundation of Makino Die/Mold Apps.

Leslie Osborn Lloyd Zill Annual

Louis & Angeline Burg Scholarship Lula Coker Nash Scholarship

M & M Srveying Engineering Scholarship

Marco Family Foundation Grant

Mahmoud Sohb Pharmaacy Endowed Scholarship

Marriot Golf Scholarship

Martin J Wozniak End. Scholarship Mary C. Feint Surveying Scholarship Mary McCorriston Child Development Helen Bennett Memorial Scholarship

Helen Popovich Scholarship Hicks Gridiron Scholarship

Honorable John O'Brien Scholarship Howard Hulsman Scholarship Hurst Mechanical Inc. Scholarship Insurance Alumni Program Endowed

International Student Emergency Scholarship

J & C Duddles Endowed J & J PGN Moore Scholarship J.N. Nelson Family Scholarship

Jacob & Sarah Eisler Endowed Scholarship

Jack LeBarre Scholarship James & Christine Jacobs

James & Katy Moore - Health Professions Annual

James B. Turner Endowed James Shane Scholarship

Japanese Parent's Textbook Scholarship Jenny Jacobs Softball Scholarship Jerry Moore Memorial PGM Scholarship Jim Ferrell Memorial Endowed Scholarship

Joan E. Totten

Joan Reirson Draugalis Endowment John Celestino Endowed Scholarship John Deere Foundation Scholarship

John McNamara Memorial Endowed Scholarship

John Newell Scholarship

John R. Smith Memorial Endowed Leadership John Whalen Memorial Endowed Scholarship

Jordan Scholarship Joseph Juran Scholarship Jourdain Scholarship

Karen Boochard Social Work Endowed Karlis K. Kazerovskis Scholarship Kauzlarich/Campana Family

Kem-Tec Surveying, Eng & Enviro. Serv Benchmark

Ken Schmitigal

Kenneth Spoerk Memorial Scholarship

K-Mart Pharmacy Scholarship Kurt Hellthaler Memorial Scholarship

Labroff Scholarship Lang & Lit Annual

Leading Shadows OMSS Leadership Annual

Leonard Johnson Disc Sports Lewis & Lewis Surveying

Library Student Employee Scholarship

Linebaugh, Cindy & Karl Linebaugh Scholarship

Long Scholarship

Lucy & Fabian Ngoh Educational Opportunity

MacIver Family Endowed Scholarship

Mahida Surveying Scholarship

Mark & Debra Newhouse & Bill & Patricia Jones Hockey

Marry Anne & Shakespeare Goldsmith Endowed

Mary Ann Hashimi Memorial Scholarship

Mary Lou Washatka

Mary T. Creswell Scholarship

Mathematics Faculty/Staff Mathison Legacy Endowed Matt Lichtle Scholarship Maude Korstange Scholarship

McKesson Med. Mgmt Dean's Scholarship

McNaughton & McKay Scholarship

Mechanical Service Contractors of America

Megan Hurst Endowed Scholarship Medicine Shoppe Scholarship

Meijer Inc. Pre-Senior Scholarship Award

MI Foundation for Vision Awareness & MCO 1st Prof.

MI Pharmacists A D PRFFLSM Award Michael & Paula Rushford Scholarship

Michelle Robinson Scholarship

Michigan Association Pipe Trades Scholarship Michigan Chapter Air/Cond Contractors Scholarship

Michigan Pharmacy Fund Scholarship Mickey Shapiro Opportunity Scholarship

Mid Michigan Pharmacists Association Scholarship

Mike Shira Health Systems Management Minnie Mould Marsh Endowed Scholarship ML King/Rosa Parks/KCP Future Faculty Moore & Bruggink Incorporated Scholarship NA Heat-Air Conditioners Scholarship

National Guard Scholarship Norman & Helen Bennett

North American Htd. & A/C (HARDI)

Northern Michigan Road Commission Scholarship Nursing Development Endowment Scholarship

Oakland Area Scholarship
Oldfield Family Educational
Opportunity Ferris Cares-A&S
Opportunity Ferris Cares-CEHS
Opportunity Ferris Cares-COB
Opportunity Ferris Cares-PHARM

Oswald Rossi Scholarship

Outer Drive Hospital Auxiliary Scholarship

Patricia & Edward Sammel

Patrick Kearn's Educational Annual Paul E. Borton Memorial Scholarship Paul & Cathy Boyer Scholarship

PGM Alumni Scholarship

Pharmacists Mutual Scholarship Award

Pharmacy Dean's Scholarship

Phillip & Sylvia Frederickson Scholarship

Phy Science Fac/Staff Praxir Scholarship PTM Scholarship Quality Air Annual

Randy & Peggy Seaman Scholarship
Ray Helsing Men's CC & Track Scholarship

Rautiola PTM Scholarship

Reed City FSU Distinguished Alumni Scholarship

RESPY Pharmacy Scholarship Rettell Family Scholarship Rhein Chemie Scholarship Mathison Fellowship Enw Matt & Sara Nawrocki Endowed

Maude Bigford MCERF Annual

McLoughlin Family Endowed Scholarship MCO Alumni Endowed Scholarship Mecosta Cnty Med Center Aux Meijer Inc. Accountancy Scholarship

MI / American Foundation for Vision Awareness MI Garden Club aka Federated Garden Club

Michael & Joann Bigford Scholarship Michael Sanborn Pharmacy Endowed Michigan Adjusters Association Scholarship Michigan Association Professional Ins. Agency Michigan Mechanical Contractor Scholarship Michigan Printing Week Association Scholarship

Midland Lions Club R. Maier Scholarship

Miles, Kellie, and Hannah Postema Scholarship

Millard & Ida Quinlan Scholarship

ML King/ALPHA PHI ALPHA Scholarship Molecular Diagnostics Annual (GR) Mylo Ragan Endowed Scholarship NACDS Dean's Scholarship National Truck Equip Assoc Nazih Jawad Lif Rx Scholarship

Norman Peterson Ind Chem Endowed Northern Chapter MI Soc of Professional Surveyors

Norris & Irene Johnson Endowed Scholarship

O.B. Davenport Scholarship
O'Brien, Quy Scholarship
One-Hour HVACR Annual
Opportunity Ferris Cares-CAHS
Opportunity Ferris Cares-CET
Opportunity Ferris Cares-MCO
Orville Hoffman Scholarship

Otto Kamptner Memorial Endowed Scholarship

Panhellenic Annual

Patricia Berry Intensive English Scholarship

Patti Smeelink Annual

Paul Winfred Owens Scholarship Paul & Leane Blake Scholarship

PGM Scholarship

Pharmacy Alumni Scholarship Phi Sigma Kappa Emerging Leader Phillips Family Award for leaders

Plastics & Polymer Eng

Prism Writing Annual Contest Scholarship Prof Rolland Hicks & Leonard Zimmerman

Puterbaugh Scholarship R & N Phelps Family

Raymond Kenyon Scholarship

Reginald & Vivian Sharkey Scholarship

Retail Contractors Assoc

Rex Dew Memorial Textbook Fund Richard Hurst Endowed Scholarship Richard & Dawn Antonini Endowed

Richard & Ruth Santer Veterans Scholarship Richard Johnson Accountancy Scholarship

Richard Shaw Football Endowed

Richard Sturm Memorial

Rick Rodenhouse Memorial Scholarship

Robert & Frances Friar Annual Pharmacy Scholarship Robert & Frances Friar Annual Optometry Scholarship

Robert & Frances Friar Social Science Annual

Robert & Judith Scranton Scholarship

Robert Brauer Award Robert Burtch Scholarship Robert Friar Grandchildren

Robert Hendricks Memorial Scholarship Robert VanHoven Memorial Award

Roberta Teahen Univ. Center for Extended Learning

Rolland L. Hicks Endowed Scholarship Rought Surveying Scholarship Ruby MacNeill Endowed Memorial Runners Memorial Scholarship

Russell G. Merithew Scholarship Ryan Matthew Clark Samuels Family Annual

**Scott Sanders** 

Scott Whitener Memorial Scholarship

Seifferlein & Lusk Golf Team Shaw/Jones Endowed Scholarship Shopko Pharmacy Scholarship Award

Social Work Emeriti & Fac

Stanley Dean Memorial Endowed Scholarship Stauffer, MG & PW (fka Upper Division) Stephen E Martin Memorial Award Student Senator Scholarship

Susan Greene Memorial Scholarship TAC Automotive Group Scholarship Target Pharmacy Scholarship

Ted Kuzma Football Annual Theta Alpha Sigma Scholarship

Thomas Johnston

Thomas Sobota Memorial Scholarship

TJ Amick Memorial Endw- Kendall Scholarship

**Totten Family Hockey** 

Tom & Molly Charles Scholarship

Trevor Slot Memorial

Upper Peninsula MPA Scholarship Vanderlaan Leadership Award Violet Gambotto Endowed

W & B Yound Endowed Scholarship Vision Service Plan Academic Scholarship W. J. Stevenson Scholarship Fund

W.S. Garrison Scholarship Wal-Mart Optical Scholarship Walter Ritchie Endowed

Warren & Beverly Parker Scholarship Endowment

Welding Competition Scholarship West Michigan Credit Union Scholarship

Whitehead Memorial Scholarship

Richard Hunter Scholarship

Richard Shaw & Fredrick Jones Endowed

Richard Shaw HVACR Endowed

Richard Veazey

Rite-Aid Junior Scholarship Award

Robert & Barbara Martin

Robert & Frances Friar Endowed Scholarship

Robert & Jean Olson Scholarship Robert Brand Memorial Scholarship Robert Buchdahl Memorial Award

Robert Dougan Memorial

Robert Friar Honorary Biology Scholarship

Robert Tenney

Robert Williams Scholarship

Roger & Debra Card Wildlife Scholarship

Ron Strohkirh

Rowe Incorporated Scholarship Rumsey Memorial Scholarship

Russell & Avis Gerber Endowed Scholarship

Ruth L. Shattuck Scholarship Ryan McCandless Memorial Sarangapani Mukundan

Scott Schultz Excellence Scholarship

Searle Pharmacy Scholarship

Seaman's Mechanical Endowed Scholarship Sherman Throop Memorial Scholarship Smith/Taylor/Malloy Scholarship

Spectrum Health BR Hosp.Aux (fka Mec. Cnty Med Cen.)

Statewide & Online Edw (fka Off Campus Edw) Stechschulte Printing & Imaging Technology Steven Brown Memerial Scholarship

Susan & Ernest Wenger Endowed
Susan Marie Edwards Scholarship

Taggart & Lisa Town Sustainable Construction

Technology in Optometry Scholarship Terry Nerbonne School of CJ Endowed

Thomas & Marcia Scholler Thomas Reuther Scholarship Thompson Foundation Scholarship Tingley & Associates Scholarship

Todd & Tami Jacobs
Toyota Scholarship

UA Local 85 Plumbers, Steamfitters & HVACR Endw.

VandenBos Family Endowed

VG's Scholarship Virginia Shepler Annual W & R Sanders Endowed W.C. Judson Scholarship Walgreen Scholarship

Wal-Mart Pharmacy Scholarship Wanda Butler Memorial Award Weeks-Lakin Optometry Scholarship Welcome Back Picnic Scholarship

Weller Family Annual

West Michigan Mechanical Contractors Scholarship

Whitney HCS Entreprenurial Pharmacy

Wildern Family Scholarship

William Dengler

Wm Donahue Voc. Music Woolpert LLP Scholarship

William & Marjorie Linebaugh

Willis J. Heyl Award in Pharmacognosy WM Merle Morris Endowed Scholarship Zakov Family Endowed Scholarship

### **INSTITUTIONAL LOANS**

Abigail Timme Endowed Student Loan Fund Alden W. Brown Student Loan Fund

Alma Lidell Tufveson Memorial Loan Fund

Alumni Student Loan Fund

Arthur E. Ormsbee Memorial Loan Fund

Asian Student Loan

Augusta Taisey Memorial Loan Fund

Bush Memorial Loan Campbell Loan

Carlisle Memorial Fund

Carlton G. Ferris Student Loan Fund Charles E. Schell Foundation Loan Fund Charles S. Neithercut Student Loan Fund College of Business Memorial Loan Fund

Dingman, William E. Loan Discretionary Loan Fund Donald Rankin Loan

Dr. Glenn Bond Memorial Loan Fund Dr. Henry Lowsma Memorial Loan Fund Dr. Ralph Pino Memorial Loan Fund Earl H. McCormick Memorial Loan Fund Fern & William Brown Loan Fund

France Vedder Loan Francis R. Piper Loan Fund

Fred W. Swan Memorial Student Assistance Fund

George Berden Loan

Geraldine MacGregor Loan Fund Gerrit Masselink Memorial Loan Fund

Fern R. Holden Student Loan Fund

Graphic Art Loan Fund Heinonen Memorial Loan Helena Paris Loan Fund

Jay Oviatt Pharmacy Student Loan Fund

Kappa Alpha Psi Loan

Kenneth Spoerk Memorial Loan Fund Kuhlman & Greene Memorial Loan Labroff Business Assistance Loan

Lee Cookson Loan

Lithocrafters and Bookcrafters Loan Fund

Louis Legg Loan Louis Fishman Loan

M. Louis Fishman Memorial Loan Fund Max E. Smith Memorial Loan Fund

MI Federation of Women's Clubs Student Loan

Michigan Pest Control Loan Nancy Ingall Memorial Loan Fund Orville Plank Memorial Loan Fund

Pharmacy Alumni Loan Pharmacy Emergency Loan

Ralston M. Wylie Student Loan Fund Raymond and Vida Sines Memorial Fund Raymond W. Starr Student Loan Fund

Regina L. Stevenson Holt Memorial Loan Fund

Richard Faber Loan

Robert and Gertrude Burns Memorial Loan Fund

Roger Allen Student Assistance Fund Ronald M. Solomon Memorial Loan Fund

Special Loan Fund

Steve Bordano Memorial Loan Fund

Trippensee Memorial Loan

Vandercook Loan Victor Spathelf Loan

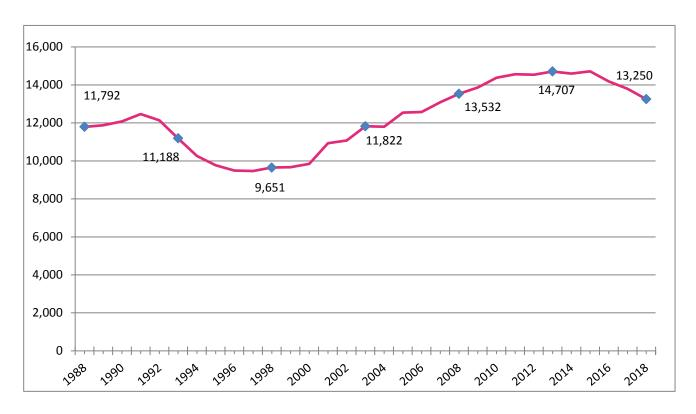
Walter Armbruster Memorial Loan Fund Walter H. Gillette Memorial Loan Fund William C. Moore Memorial Loan Fund William O. Wolfinger Memorial Loan Fund

William Lane Memorial Loan

Wolverine Club Student Loan Fund

# **ENROLLMENT**

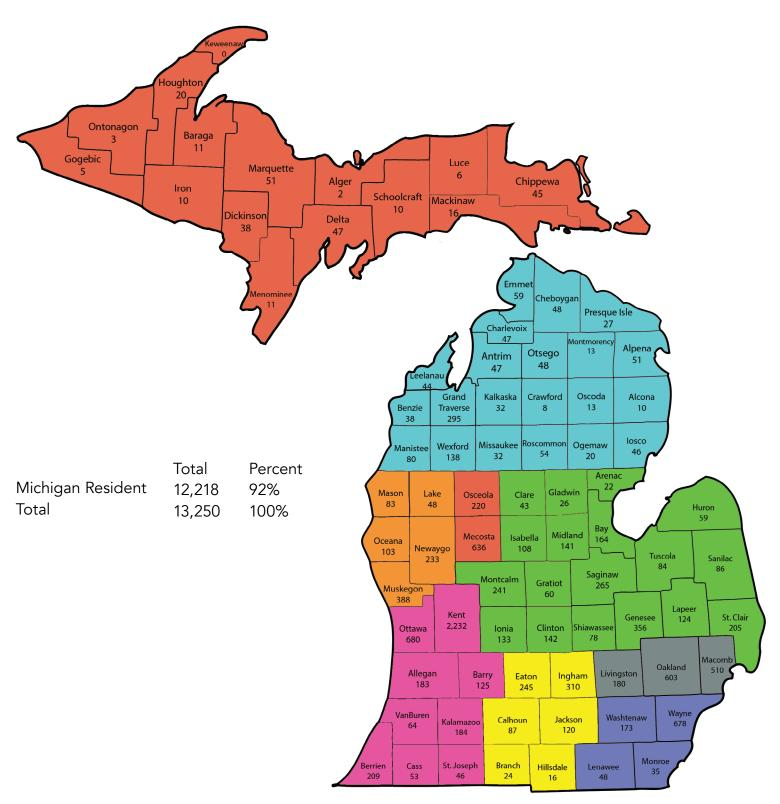
### **TOTAL HEADCOUNT ENROLLMENT**



### **FALL ENROLLMENT 1988 - 2018**

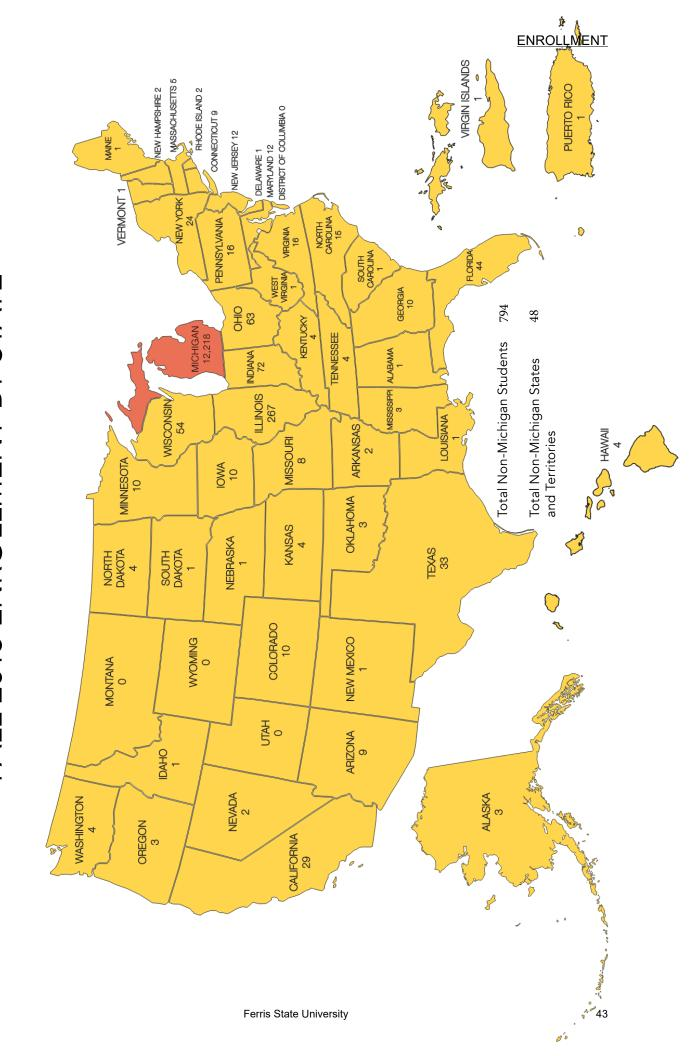
1988	11,792	2004	11,803
1989	11,878	2005	12,540
1990	12,076	2006	12,575
1991	12,461	2007	13,087
1992	12,134	2008	13,532
1993	11,188	2009	13,865
1994	10,258	2010	14,381
1995	9,767	2011	14,560
1996	9,495	2012	14,533
1997	9,468	2013	14,707
1998	9,651	2014	14,600
1999	9,668	2015	14,715
2000	9,847	2016	14,187
2001	10,930	2017	13,798
2002	11,074	2018	13,250
2003	11,822		

## FALL 2018 ENROLLMENT BY COUNTY



<sup>\*</sup>Colors denote admissions counselors recruiting territories.

# FALL 2018 ENROLLMENT BY STATE



### **FALL 2018 MICHIGAN ENROLLMENT BY COUNTY**

Alcona	10	Lake	48
Alger	2	Lapeer	124
Allegan	183	Leelanau	44
Alpena	51	Lenawee	48
Antrim	47	Livingston	180
Arenac	22	Luce	6
Baraga	11	Mackinac	16
Barry	125	Macomb	510
Bay	164	Manistee	80
Benzie	38	Marquette	51
Berrien	209	Mason	83
Branch	24	Mecosta	636
Calhoun	87	Menominee	11
Cass	53	Midland	141
Charlevoix	47	Missaukee	32
Cheboygan	48	Monroe	35
Chippewa	45	Montcalm	241
Clare	43	Montmorency	13
Clinton	142	Muskegon	388
Crawford	8	Newaygo	233
Delta	47	Oakland	603
Dickinson	38	Oceana	103
Eaton	245	Ogemaw	20
Emmet	59	Ontonagon	3
Genesee	356	Osceola	220
Gladwin	26	Oscoda	13
Gogebic	5	Otsego	48
Grand Traverse	295	Ottawa	680
Gratiot	60	Presque Isle	27
Hillsdale	16	Roscommon	54
Houghton	20	Saginaw	265
Huron	59	St. Clair	205
Ingham	310	St. Joseph	46
Ionia	133	Sanilac	86
losco	46	Schoolcraft	10
Iron	10	Shiawassee	78
Isabella	108	Tuscola	84
Jackson	120	Van Buren	64
Kalamazoo	184	Washtenaw	113
Kalkaska	32	Wayne	678
Kent	2,232	Wexford	138
Keweenaw	0	TOTAL	12,218

### **FALL 2018 ENROLLMENT BY STATE & BY COUNTRY**

### **NON-MICHIGAN STUDENTS BY STATE AND TERRITORIES**

Alabama	1	Illinois	267	Nebraska	1	Rhode Island	1
Alaska	3	Indiana	72	Nevada	2	South Carolina	2
Arizona	9	lowa	10	New Hampshire	2	South Dakota	1
Arkansas	2	Kansas	4	New Jersey	12	Tennessee	4
California	29	Kentucky	4	New Mexico	1	Texas	33
Colorado	10	Louisiana	1	New York	24	Utah	0
Connecticut	9	Maine	1	North Carolina	15	Vermont	1
Delaware	1	Maryland	12	North Dakota	4	Virginia	16
District of Columbia	0	Massachusetts	5	Ohio	63	Virgin Islands	1
Florida	44	Minnesota	10	Oklahoma	3	Washington	4
Georgia	10	Mississippi	3	Oregon	3	West Virginia	1
Hawaii	4	Missouri	8	Pennsylvania	16	Wisconsin	54
Idaho	1	Montana	0	Puerto Rico	1	Wyoming	0
						Unidentified	9
						TOTAL	794

### TOTAL STATES AND TERRITORIES 48

### **INTERNATIONAL STUDENTS BY COUNTRY**

<u>Australia</u>	<u>1</u>	Iran	1	<u>Europe</u>	<u>23</u>	South America	<u>5</u>
Austrailia	1	Jordan	1	Albania	1	Brazil	5
<u>Africa</u>	<u>10</u>	Iraq-Saudi Arabia Neutral	1	Austria	1		
Algeria	1	Japan	6	Finland	1		
Botswana	1	Kazakhstan	1	Germany	9		
Cote D'Ivoire	1	Pakistan	1	Latvia	1		
Egypt	1	Philippines	1	Netherlands	3		
Ghana	1	Malaysia	1	Spain	2		
Madagascar	1	Lebanon	2	Sweden	1		
Nigeria	2	Russia	1	United Kingdom	2		
Sudan	1	Saudi Arabia	51	France	2		
Zambia	1	South Korea	11	North America	<u>37</u>		
<u>Asia</u>	<u>162</u>	Taiwan	1	Belize	1		
China	49	Thailand	3	Canada	32		
Hong Kong	2	United Arab Emirates	1	Mexico	1		
India	16	Vietnam	9	Unidentified	3		
Indonesia	3						

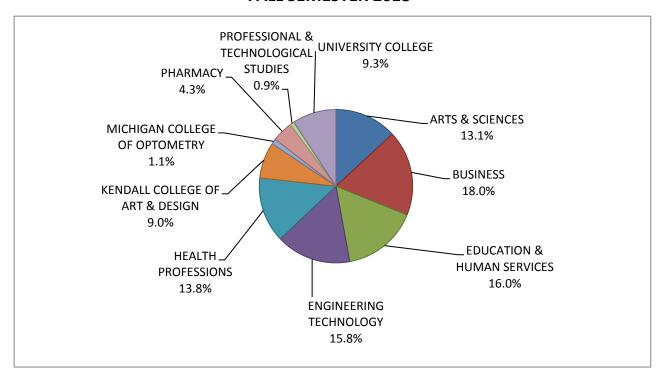
TOTAL 238

TOTAL COUNTRIES 44

# 5-YEAR ENROLLMENT BY COLLEGE FALL SEMESTER

COLLEGE	<u>2014-15</u>	2015-16	<u>2016-17</u>	<u>2017-18</u>	<u>2018-19</u>
ARTS & SCIENCES	1,815	1,874	1,766	1,783	1,738
BUSINESS	2,736	2,784	2,657	2,494	2,384
EDUCATION & HUMAN SERVICES	2,283	2,306	2,156	2,133	2,121
ENGINEERING TECHNOLOGY	2,116	2,188	2,197	2,121	2,096
HEALTH PROFESSIONS	2,443	2,287	2,168	2,007	1,828
KENDALL COLLEGE OF ART & DESIGN	1,438	1,328	1,214	1,071	1,011
MICHIGAN COLLEGE OF OPTOMETRY	145	146	148	149	148
PHARMACY	574	598	581	565	576
PROFESSIONAL & TECHNOLOGICAL STUDIES	67	70	98	105	121
UNIVERSITY COLLEGE	983	1,134	1,202	1,370	1,227
TOTAL	14,600	14,715	14,187	13,798	13,250

# PERCENT OF STUDENTS BY COLLEGE FALL SEMESTER 2018

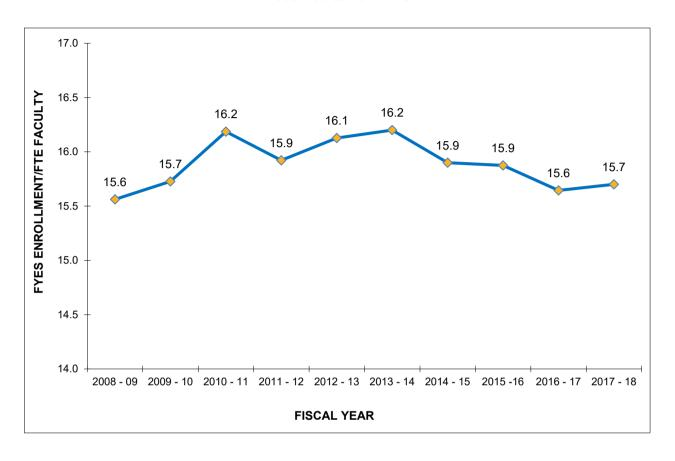


### STUDENT ENROLLMENT BY COLLEGE

ARTS & SCIENCES	1,738
BUSINESS	2,384
EDUCATION & HUMAN SERVICES	2,121
ENGINEERING TECHNOLOGY	2,096
HEALTH PROFESSIONS	1,828
KENDALL COLLEGE OF ART & DESIGN	1,011
MICHIGAN COLLEGE OF OPTOMETRY	148
PHARMACY	576
PROFESSIONAL & TECHNOLOGICAL STUDIES	121
UNIVERSITY COLLEGE	1,227
TOTAL	13,250

# FULL-YEAR EQUATED STUDENT (FYES) ENROLLMENT PER FULL-TIME EQUATED (FTE) FACULTY

2008 - 09 to 2017 - 18



### **STUDENT - FACULTY RATIO**

	<u>FYES</u>	<u>FTE</u>	<u>RATIO</u>
2008 - 09	11,667	749.72	15.6
2009 - 10	11,791	749.75	15.7
2010 - 11	12,076	746.08	16.2
2011 - 12	12,215	767.17	15.9
2012 - 13	12,204	756.73	16.1
2013 - 14	12,142	747.53	16.2
2014 - 15	12,131	759.96	15.9
2015 -16	12,125	763.79	15.9
2016 - 17	11,636	743.76	15.6
2017 - 18	11,251	716.51	15.7

Source: State of Michigan HEIDI Database, Budget Office

# ENROLLMENT SUMMARY FALL 2018

	FULL-	<u>TIME</u>	PART-	<u>TIME</u>	TOTAL
UNDERGRADUATE STUDENTS	8,079	68%	3,806	32%	11,885
GRADUATE STUDENTS	135	26%	385	74%	520
GRADUATE PROFESSIONAL PRACTICE	705	97%	19	3%	724
DOCTORATE STUDENTS	119	98%	2	2%	121
ALL STUDENTS	9,038	68%	4,212	32%	13,250
	ME	: <u>N</u>	WON	∕IEN_	TOTAL
TOTAL FULL-TIME	4,418	49%	4,620	51%	9,038
TOTAL PART-TIME	1,702	40%	2,510	60%	4,212
TOTALS	6,120	46%	7,130	54%	13,250
	FALL 2	<u> 2016</u>	FALL :	<u> 2017</u>	FALL 2018
FTIAC'S * (First Time In Any College)	1,83	34	1,8	27	1,888
DUAL ENROLLED CONTINUING **	14	1	15	2	177
DUAL ENROLLED FTIAC **	63	2	72	.3	636
READMITS	36	6	39	3	371
TRANSFERS	1,7	13	1,5	94	1,537
CONTINUING	9,49	9,491		02	8,636
GUEST	10		7		5
TOTAL	14,1	14,187		798	13,250
<u>FRESHMEN</u>	FALL 2	<u> 2016</u>	FALL :	<u> 2017</u>	FALL 2018
APPLIED (completed applications)	10,8	10,883		49	10,284
ADMITTED	8,4	8,455		17	8,320
ENROLLED	1,83	34	1,827		1,882
RATIO of ENROLLED to ADMITTED	0.2	.2	0.2	25	0.23
	FALL 2	<u> 2016</u>	FALL:	<u> 2017</u>	FALL 2018
TOTAL	14,1	.87	13,7	798	13,250
ON-LINE	98	0	1,0	05	944
KENDALL	1,2	14	1,0	71	1,011
OFF CAMPUS	1,9	77	1,8	54	1,742
BIG RAPIDS	10,0	)16	9,8	68	9,553
IN RESIDENCE HALLS	2,64		2,4	32	2,629
IN APARTMENTS	42	2	41	.4	427

<sup>\*</sup> Includes all students, F-T, P-T, degree-seeking and non-degree-seeking.

Source: Office of Institutional Research & Testing

**IN SUITES** 

**COMMUTERS** 

292

6,662

292

6,730

300 6,197

### **ENROLLMENT SUMMARY**

# By Student Level Full-Time and Part-Time On/Off/On-Line/Kendall & Male/Female FALL 2018

	<u>FULL-TIME</u>		PART-T	<u>IME</u>	TOTAL
UNDERGRADUATE STUDENTS	8,079	68%	4,035	34%	11,885
On	7,132	83%	1,460	17%	8,592
Off	242	15%	1,376	85%	1,618
On-Line	59	8%	657	92%	716
Kendall	646	67%	313	33%	959
Female	4,064	65%	2,217	35%	6,281
Male	4,015	72%	1,589	28%	5,604
GRADUATE STUDENTS	135	26%	385	74%	520
On	47	26%	136	74%	183
Off	6	11%	50	89%	56
On-Line	41	18%	187	82%	228
Kendall	41	77%	12	23%	53
Female	97	26%	282	74%	379
Male	38	27%	103	73%	141
GRADUATE PROFESSIONAL PRACTICE	705	97%	19	3%	724
On	705	97%	19	3%	724
Off	0	0%	0	0%	0
On-Line	0	0%	0	0%	0
Kendall	0	0%	0	0%	0
Female	380	97%	10	3%	390
Male	325	97%	9	3%	334
DOCTORATE STUDENTS	119	98%	2	2%	121
On	52	98%	1	2%	53
Off	67	99%	1	1%	68
On-Line	0	0%	0	0%	0
Kendall	0	0%	0	0%	0
Female	79	99%	1	1%	80
Male	40	98%	1	2%	41
ALL STUDENTS	9,038	68%	4,212	32%	13,250
On	7,936	83%	1,616	17%	9,552
Off	315	18%	1,427	82%	1,742
On-Line	100	11%	844	89%	944
Kendall	687	68%	325	32%	1,012
Female	4,620	65%	2,510	35%	7,130
Male	4,418	72%	1,702	28%	6,120

### **ARTS & SCIENCES**

	<u>FULL-TIME</u>		PART-TIME		TOTAL	
INDERGRADUATE STUDENTS	1,441	87%	213	13%	1,654	
RADUATE STUDENTS	36	43%	48	57%	84	
LL STUDENTS	1,477	85%	261	15%	1,738	
	<u>MEN</u>		WOM	<u>IEN</u>	TOTAL	
OTAL FULL-TIME	515	35%	962	65%	1,477	
TOTAL PART-TIME	87	33%	174	67%	261	
OTALS	602	35%	1,136	65%	1,738	
	FALL 20	<u>16</u>	FALL 2	<u>017</u>	FALL 2018	
TIAC'S * (First Time In Any College)		323		344	367	
READMITS		28		44	43	
RANSFERS		175		178	154	
CONTINUING	1,	240	-	1,215	1,174	
Oual Enrolled Continuing**		0		2	0	
GUEST		0		0	0	
TOTAL	1,	766	-	1,783	1,738	
RESHMAN_	FALL 20	16	FALL 2	017	FALL 2018	
					·	
	2.	311		2.079	2.1/3	
APPLIED ADMITTED		311 753		2,079 1,560	2,173 1,770	
APPLIED ADMITTED	1, BUSINESS <u>FULL-TII</u>	753 <u>ME</u>	PART-1	1,560 T <u>IME</u>	1,770 <u>TOTAL</u>	
APPLIED ADMITTED  UNDERGRADUATE STUDENTS	BUSINESS  FULL-TII 1,569	753 <u>ME</u> 69%	<u>PART-1</u> 705	1,560 T <u>IME</u> 31%	1,770  TOTAL 2,274	
INDERGRADUATE STUDENTS	1, BUSINESS <u>FULL-TII</u>	753 <u>ME</u>	PART-1	1,560 T <u>IME</u>	1,770 <u>TOTAL</u>	
INPLIED IDMITTED  UNDERGRADUATE STUDENTS  GRADUATE STUDENTS  ILL STUDENTS	1,  BUSINESS  FULL-TII  1,569  14  1.583	753 ME 69% 13% 66%	<u>PART-1</u> 705 96	TIME 31% 87% 34%	1,770  TOTAL  2,274  110	
ADMITTED  UNDERGRADUATE STUDENTS  GRADUATE STUDENTS  ALL STUDENTS  COTAL FULL-TIME	1, BUSINESS  FULL-TII 1,569 14 1.583  MEN 904	ME 69% 13% 66%	PART-1 705 96 801 WOM 679	1,560 FIME 31% 87% 34%	1,770  TOTAL  2,274  110  2,384  TOTAL  1,583	
INDERGRADUATE STUDENTS GRADUATE STUDENTS GRADUATE STUDENTS GLAL STUDENTS GOTAL FULL-TIME GOTAL PART-TIME	1,  BUSINESS  FULL-TII  1,569  14  1.583	753 ME 69% 13% 66%	PART-1 705 96 801	TIME 31% 87% 34%	1,770  TOTAL  2,274  110  2,384  TOTAL	
APPLIED ADMITTED  UNDERGRADUATE STUDENTS GRADUATE STUDENTS ALL STUDENTS  TOTAL FULL-TIME TOTAL PART-TIME	1,  BUSINESS  FULL-TII  1,569 14 1.583  MEN  904 406	753  ME 69% 13% 66% 57% 51% 55%	PART-1 705 96 801  WOM 679 395	1,560  FIME  31% 87% 34%  IEN  43% 49% 45%	1,770  TOTAL  2,274  110  2,384  TOTAL  1,583  801	
ADMITTED  UNDERGRADUATE STUDENTS  GRADUATE STUDENTS  ALL STUDENTS  FOTAL FULL-TIME  TOTAL PART-TIME  OTALS	1,  BUSINESS  FULL-TII  1,569 14 1.583  MEN  904 406 1.310	753  ME 69% 13% 66% 57% 51% 55%	PART-1 705 96 801  WOM 679 395 1.074	1,560  FIME  31% 87% 34%  IEN  43% 49% 45%	1,770  TOTAL  2,274 110 2,384  TOTAL  1,583 801 2,384	
ADMITTED  UNDERGRADUATE STUDENTS  BRADUATE STUDENTS  ALL STUDENTS  FOTAL FULL-TIME  OTAL PART-TIME  OTALS  CHAC'S * (First Time In Any College)	1,  BUSINESS  FULL-TII  1,569 14 1.583  MEN  904 406 1.310	753  ME 69% 13% 66% 57% 51% 55%	PART-1 705 96 801  WOM 679 395 1.074	1,560  FIME  31% 87% 34%  HEN  43% 49% 45%	1,770  TOTAL 2,274 110 2,384  TOTAL 1,583 801 2,384  FALL 2018	
ADMITTED  ADMITTED  UNDERGRADUATE STUDENTS  GRADUATE STUDENTS  ALL STUDENTS  OTAL FULL-TIME OTAL PART-TIME OTALS  CITAC'S * (First Time In Any College) READMITS	1,  BUSINESS  FULL-TII  1,569 14 1.583  MEN  904 406 1.310	753  ME 69% 13% 66% 57% 51% 55%	PART-1 705 96 801  WOM 679 395 1.074	1,560  FIME  31% 87% 34%  HEN  43% 49% 45%	1,770  TOTAL 2,274 110 2,384  TOTAL 1,583 801 2,384  FALL 2018 296	
APPLIED ADMITTED  UNDERGRADUATE STUDENTS GRADUATE STUDENTS ALL STUDENTS  OTAL FULL-TIME OTAL PART-TIME OTALS  CTIAC'S * (First Time In Any College) READMITS FRANSFERS	1,  BUSINESS  FULL-TII  1,569 14 1.583  MEN  904 406 1.310	753  ME 69% 13% 66% 57% 51% 55%  16 258 67	PART-1 705 96 801 WOM 679 395 1.074	1,560  FIME  31% 87% 34%  BEN  43% 49% 45%  017  291 78	1,770  TOTAL 2,274 110 2,384  TOTAL 1,583 801 2,384  FALL 2018 296 79	
ADMITTED  UNDERGRADUATE STUDENTS  GRADUATE STUDENTS  ALL STUDENTS  TOTAL FULL-TIME  TOTAL PART-TIME  OTALS  CTIAC'S * (First Time In Any College)  READMITS  READMITS  READMITS  CONTINUING  GUEST	1,  BUSINESS  FULL-TIII 1,569 14 1.583  MEN 904 406 1.310  FALL 20	753  ME 69% 13% 66% 57% 51% 55%  16 258 67 352 980 0	PART-1 705 96 801  WON 679 395 1.074	1,560  FIME  31% 87% 34%  BEN  43% 49% 45%  017  291 78 307 1,818 0	1,770  TOTAL 2,274 110 2,384  TOTAL 1,583 801 2,384  FALL 2018 296 79 281 1,728 0	
APPLIED ADMITTED  UNDERGRADUATE STUDENTS GRADUATE STUDENTS ALL STUDENTS  TOTAL FULL-TIME TOTAL PART-TIME TOTALS  CTIAC'S * (First Time In Any College) READMITS TRANSFERS CONTINUING GUEST	1,  BUSINESS  FULL-TIII 1,569 14 1.583  MEN 904 406 1.310  FALL 20	753  ME 69% 13% 66% 57% 51% 55%  16 258 67 352 980	PART-1 705 96 801  WON 679 395 1.074	1,560  FIME  31% 87% 34%  IEN  43% 49% 45%  017 291 78 307 1,818	1,770  TOTAL 2,274 110 2,384  TOTAL 1,583 801 2,384  FALL 2018 296 79 281 1,728	
APPLIED	1,  BUSINESS  FULL-TIII 1,569 14 1.583  MEN 904 406 1.310  FALL 20	ME 69% 13% 66% 57% 51% 55%  16 258 67 352 980 0 657	PART-1 705 96 801  WON 679 395 1.074	1,560  FIME  31% 87% 34%  HEN  43% 49% 45%  017  291 78 307 1,818 0 2,494	1,770  TOTAL 2,274 110 2,384  TOTAL 1,583 801 2,384  FALL 2018 296 79 281 1,728 0	
UNDERGRADUATE STUDENTS GRADUATE STUDENTS STALL STUDENTS  TOTAL FULL-TIME TOTAL PART-TIME TOTALS  FILAC'S * (First Time In Any College) READMITS READMITS READMITS REANSFERS CONTINUING GUEST TOTAL	1,  BUSINESS  FULL-TII  1,569 14 1.583  MEN 904 406 1.310  FALL 20  1, 2, FALL 20 1,	ME 69% 13% 66% 57% 51% 55%  16 258 67 352 980 0 657	PART-1 705 96 801  WON 679 395 1.074  FALL 2	1,560  FIME  31% 87% 34%  HEN  43% 49% 45%  017  291 78 307 1,818 0 2,494	1,770  TOTAL 2,274 110 2,384  TOTAL 1,583 801 2,384  FALL 2018 296 79 281 1,728 0 2,384	

<sup>\*</sup> Includes F-T and P-T FTIACS

\*\*Miscoded Fall 2017

### **EDUCATION & HUMAN SERVICES**

	FULL-1	<u>ГІМЕ</u>	PART-	<u>TIME</u>	<u>TOTAL</u>
UNDERGRADUATE STUDENTS	1,259	62%	760	38%	2,019
GRADUATE STUDENTS	10	10%	92	90%	102
ALL STUDENTS	1,269	60%	852	40%	2,121
	ME	N	WON	ΛEN	TOTAL
TOTAL FULL-TIME	627	49%	642	<del></del> 51%	1,269
TOTAL PART-TIME	353	41%	499	59%	852
TOTALS	980	46%	1,141	54%	2,121
	EALL 3	2016	FALL 2	2017	FALL 2018
FTIAC'S * (First Time In Any College)	IALL	<u>FALL 2016</u> 272		256	290
READMITS		62	80		69
RANSFERS		352		337	319
CONTINUING		1,470		1,459	1,443
Oual Enrolled Continued**		0	1		0
GUEST		0		0	0
TOTAL		2,156		2,133	2,121
<u>FRESHMAN</u>	FALL 2	2016	FALL 2	<u> 2017</u>	FALL 2018
APPLIED		1,443		1,333	1,411
ADMITTED		1,085		944	1,102

### **ENGINEERING TECHNOLOGY**

	FULL-1	<u>IME</u>	PART-	<u>TIME</u>	TOTAL
UNDERGRADUATE STUDENTS	1,642	78%	454	22%	2,096
ALL STUDENTS	1,642	78%	454	22%	2,096
	245		14/01	454	TOTAL
	<u>ME</u>	<del></del> '	WOM	<del></del>	<u>TOTAL</u>
TOTAL FULL-TIME	1,461	89%	181	11%	1,642
TOTAL PART-TIME	412	91%	42	9%	454
TOTALS	1,873	89%	223	11%	2,096
	FALL 2	0016	FALL 3	0017	FALL 2019
	FALL 2		FALL 2		FALL 2018
FTIAC'S * (First Time In Any College)		301		260	292
READMITS		54		46	48
TRANSFERS		235	212		244
CONTINUING		1,607		1,603	1,512
GUEST		3	0		0
TOTAL		2,200		2,121	2,096
FRESHMAN	FALL 2	<u>:016</u>	FALL 2	2017	FALL 2018
APPLIED		1,153		1,048	1,060
ADMITTED		836		746	840

<sup>\*</sup> Includes F-T and P-T FTIACS

<sup>\*\*</sup>Miscoded Fall 2017

### **HEALTH PROFESSIONS**

	FULL-1	FULL-TIME		<u>TIME</u>	TOTAL	
UNDERGRADUATE STUDENTS	1,029	62%	628	38%	1,657	
GRADUATE STUDENTS	34	20%	137	80%	171	
ALL STUDENTS	1,063	58%	765	42%	1,828	
	ME	N	WON	1EN	TOTAL	
TOTAL FULL-TIME	133	13%	930	87%	1,063	
TOTAL PART-TIME	102	13%	663	87%	765	
TOTALS	235	13%	1,593	87%	1,828	
FTIAC'S * (First Time In Any College) READMITS	<u>FALL 2016</u> 198 97		<b>FALL 2017</b> 180 91		FALL 2018 193 88	
FRANSFERS		220	204		216	
CONTINUING		1,653	1,532		1,331	
GUEST		0	0		0	
TOTAL		2,168		2,007	1,828	
FRESHMAN	FALL 2	2016	FALL 2	2017	FALL 2018	
		1,462		1,219	1,279	
APPLIED		-, . J-		-,>	1,213	

### **KENDALL COLLEGE OF ART & DESIGN**

	57% 312 27% 12	33%	958
CRADUATE CTUDENTS	770/ 13		550
GRADUATE STUDENTS 41	17% 12	23%	53
ALL STUDENTS 687	324	32%	1,011
<u>MEN</u>	w	OMEN	<u>TOTAL</u>
TOTAL FULL-TIME 218	32% 469	68%	687
TOTAL PART-TIME 84	240	74%	324
TOTALS 302	709	70%	1,011
FALL 2016	FA	LL 2017	FALL 2018
FTIAC'S * (First Time In Any College) 14:		107	99
Dual Enrolled Continuing 39	1	32	40
Dual Enrolled FTIAC's 144		107	99
READMITS 27	,	21	22
TRANSFERS 118	1	93	97
CONTINUING 739	1	707	650
GUEST	i	4	4
TOTAL 1,214	ı	1,071	1,011
FRESHMAN FALL 2016	<u>FA</u>	<u>LL 2017</u>	FALL 2018
APPLIED 268	;	221	213
ADMITTED 215	i	146	173

<sup>\*</sup> Includes F-T and P-T FTIACS

### **MICHIGAN COLLEGE OF OPTOMETRY**

	FULL-	<u>FULL-TIME</u>		<u>IME</u>	TOTAL	
GRADUATE PROFESSIONAL PRACTICE	148	100%	0	0%	148	
ALL STUDENTS	148	100%	0	0%	148	
	ME	<u> </u>	WOM	I <u>EN</u>	TOTAL	
TOTAL FULL-TIME	64	43%	84	 57%	148	
TOTAL PART-TIME	0	0%	0	0%	0	
TOTALS	64	43%	84	57%	148	
	FALL 2	<u>2016</u>	FALL 2	<u>017</u>	FALL 2018	
TRANSFERS		39		38	37	
CONTINUING		109		111	111	
TOTAL		148		149	148	
PROFESSIONAL	FALL 2		FALL 2	<del></del> '	FALL 2018	
APPLIED		224		177	194	
ADMITTED <sup>1</sup>		65		55	53	
	DHARMACY	,				
	PHARMACY					
	<u>FULL-</u>	<u>TIME</u>	PART-		<u>TOTAL</u>	
GRADUATE PROFESSIONAL PRACTICE	<u>FULL-</u> 557	<u>TIME</u> 97%	19	3%	576	
GRADUATE PROFESSIONAL PRACTICE ALL STUDENTS	<u>FULL-</u>	<u>TIME</u>	· ·			
	<u>FULL-</u> 557	71ME 97% 97%	19	3% 3%	576	
	<b>FULL-</b> 557 557	71ME 97% 97%	19 19	3% 3%	576 576	
ALL STUDENTS	<b>FULL-</b> 557 557 <u>ME</u>	TIME 97% 97%	19 19 <u>WOM</u>	3% 3% IEN	576 576 <u>TOTAL</u>	

	FALL 2016	FALL 2017	FALL 2018
READMITS	0	1	3
TRANSFERS	140	143	139
CONTINUING	441	421	434
GUEST	0	0	0
TOTAL	581	565	576

PROFESSIONAL	FALL 2016	FALL 2017	FALL 2018
APPLIED	446	404	377
ADMITTED <sup>2</sup>	166	187	192

<sup>\*</sup> Includes F-T and P-T FTIACS

From Optomcas systemFrom Pharmcas system

### **PROFESSIONAL & TECHNOLOGICAL STUDIES**

	<u>FULL-T</u>	<u>FULL-TIME</u>			TOTAL	
DOCTORATE STUDENTS	119	98%	2	2%	121	
ALL STUDENTS	119	98%	2	2%	121	
	MEI	N	WOM	IFN	TOTAL	
TOTAL FULL-TIME	40	34%	79	66%	119	
TOTAL PART-TIME	1	1%	1	0%	2	
TOTAL PART-TIME	41	34%	80	70%	121	
	FALL 2	016	FALL 2	2017	FALL 2018	
FTIAC'S * (First Time In Any College)	17122	0		0	0	
READMITS		0		0	0	
TRANSFERS		0	2		1	
CONTINUING		98	103		120	
GUEST		0	0		0	
TOTAL		98		105	121	
FRESHMAN	FALL 2	016	FALL 2	017	FALL 2018	
<u>FRESTIVIAIN</u> APPLIED	FALL 2	n/a	FALL 2	n/a	n/a	
AFF LILD		n/a		n/a	n/a	

### **UNIVERSITY COLLEGE**

	FULL-1	<u>FULL-TIME</u>		PART-TIME	
UNDERGRADUATE STUDENTS	493	40%	734	60%	1,227
ALL STUDENTS	493	40%	734	60%	1,227
	<u>ME</u>	<u>N</u>	WOM	<u>IEN</u>	TOTAL
TOTAL FULL-TIME	195	40%	298	60%	493
TOTAL PART-TIME	248	34%	486	66%	734
TOTALS	443	36%	784	64%	1,227
	FALL 2	<u>2016</u>	FALL 2	<u>:017</u>	FALL 2018
FTIAC'S * (First Time In Any College)		341		389	
Dual Enrolled Continuing		102	117		137
Dual Enrolled FTIAC's		488		616	537
READMITS		31		32	19
TRANSFERS		82		80	49
CONTINUING		154	133		133
GUEST		4		3	1
TOTAL		1,202		1,370	1,227
<u>FRESHMAN</u>	FALL 2	<u>2016</u>	FALL 2	<u>:017</u>	FALL 2018
APPLIED		2,597	:	2,374	2,395
ADMITTED		2,282		1,971	2,095

<sup>\*</sup> Includes F-T and P-T FTIACS

### COMPARATIVE FALL ENROLLMENT REPORT BY COLLEGE

### **Gender by Degree Level**

	<u>WOMEN</u>	MEN	2018 TOTAL	2017 TOTAL
ARTS & SCIENCES	1,136	602	1,738	1,783
Associate Degree	314	168	482	523
Bachelor Degree	751	421	1,172	1,188
Master's Degree	66	10	76	62
Certificate	0	0	0	0
Non-Degree Seeking Graduate	5	3	8	10
BUSINESS	1,074	1,310	2,384	2,494
Associate Degree	153	177	330	329
Bachelor Degree	853	1,077	1,930	2,058
Master's Degree	8	6	14	84
Certificate	8	2	10	23
Non-Degree Seeking Undergraduate	52	48	100	0
<b>EDUCATION &amp; HUMAN SERVICES</b>	1,141	980	2,121	2,133
Associate Degree	229	224	453	430
Bachelor Degree	840	711	1,551	1,600
Master's Degree	52	36	88	82
Certificate	0	0	0	0
Non-Degree Seeking Certificate	12	3	15	12
Non-Degree Seeking Graduate	8	6	14	9
ENGINEERING TECHNOLOGY	223	1,873	2,096	2,121
Associate Degree	102	832	934	944
Bachelor Degree	121	1,036	1,157	1,169
Certificate	0	5	5	8
Non-Degree Seeking Undergraduate	0	0	0	0
HEALTH PROFESSIONS	1,593	235	1,828	2,007
Associate Degree	700	89	789	756
Bachelor Degree	701	128	829	1,062
Master's Degree	156	15	171	165
Certificate	36	3	39	24
Non-Degree Seeking Undergraduate	0	0	0	0
KENDALL	709	302	1,011	1,071
Bachelor Degree	556	259	815	874
Master's Degree	32	21	53	54
Non-Degree Seeking Special Programs	0	0	0	0
Non-Degree Seeking Undergraduate	121	22	143	143
OPTOMETRY	84	64	148	149
O.D. Degree	84	64	148	149
PHARMACY	306	270	576	565
Pharm D Degree	306	270	576	565
PROFESSIONAL & TECHNOLOGICAL STUDIES	80	41	121	105
Ed.D. Degree	80	41	121	105
UNIVERSITY COLLEGE	784	443	1,227	1,370
Associate Degree	304	204	508	570
Non-Degree Seeking Undergraduate	480	239	719	800
TOTAL	7,130	6,120	13,250	13,798
. •	,,130	0,120	10,200	10,750

### **SCH/FTE/FYES**

### Student Credit Hours (SCH) Produced By Campus

STUDENT CREDIT HOURS	FALL 2016	FALL 2017	FALL 2018	<u>% Δ '17 to '18</u>
BIG RAPIDS	118,784	116,044	111,337	-4%
KENDALL	12,833	11,368	10,548	-7%
OFF CAMPUS	12,630	12,465	10,911	-12%
INTERNET	15,806	15,165	16,192	7%
TOTAL	160,053	155,042	148,988	-4%

Source: Office of Institutional Research and Testing

### Student Credit Hours (SCH) Produced By Student Level

			Professional		
Fall Semester	Undergraduate	Graduate	Practice	Doctorate	Total
2014	151,518	2,987	11,488	460	166,453
2015	150,114	4,127	11,968	477	166,686
2016	144,542	3,281	11,559	671	160,053
2017	139,712	3,121	11,487	722	155,042
2018	133,598	3,412	11,139	839	148,988

### Full-Time Equated Student (FTE) By Student Level

			Professional		
Fall Semester	Undergraduate	Graduate	Practice	Doctorate	Total
2014	10,101	249	719	58	11,127
2015	10,008	344	744	60	11,156
2016	9,636	273	729	84	10,722
2017	9,314	260	714	90	10,378
2018	8,907	284	724	105	10,020

Source: Office of Institutional Research and Testing

### **Full-Year Equated Student (FYES)**

<b>Academic Year</b>	FYES	Academic Yea	r FYES
2008/09	11,667	2013/14	12,142
2009/10	11,791	2014/15	12,131
2010/11	12,076	2015/16	12,125
2011/12	12,215	2016/17	11,636
2012/13	12,204	2017/18	11,251

Source: State of Michigan HEIDI Database, Appendix A, Budget Office

# Ferris State University - Student Enrollment Degree and Non-Degree Seeking Fall 2014 - Fall 2018

	<u>Headcount</u>	<u>FTIAC</u>	<u>Transfer</u>	<u>FTE</u>
Fall 2018				
Degree Seeking	12,351	1,881	1,518	9,774
Non-Degree Seeking	899	0	19	246
Total	13,250	1,881	1,537	10,020
Fall 2017				
Degree Seeking	12,824	1,817	1,558	10,129
Non-Degree Seeking	974	10	36	249
Total	13,798	1,827	1,594	10,378
Fall 2016				
Degree Seeking	13,317	1,823	1,681	10,503
Non-Degree Seeking	870	11	32	220
Total	14,187	1,834	1,713	10,723
Fall 2015				
Degree Seeking	13,925	1,958	1,792	10,936
Non-Degree Seeking	790	18	33	214
Total	14,715	1,976	1,825	11,150
Fall 2014				
Degree Seeking	13,851	1,926	1,840	10,902
Non-Degree Seeking	749	33	26	225
Total	14,600	1959*	1,866	11,127

<sup>\*</sup>Beginning Fall 2014 Dual Enrolled Students are not in the FTIAC count.

# COMPARATIVE FALL ENROLLMENT & STUDENT CREDIT HOUR (SCH) PRODUCTION BY SITE

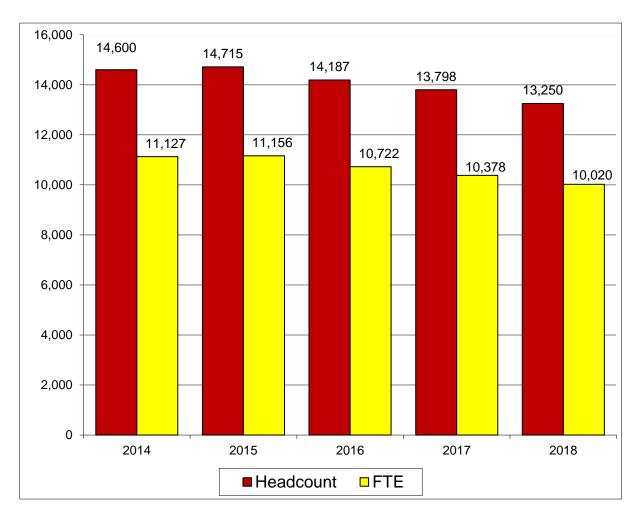
### **Student Headcount**

Source: Office of Institutional Research & Testing

### **Student Credit Hours**

	Stadent riedaed	unt			Stadent ere	ait Hours	
	Headcount based on where stu	ident enrolled	<i>'</i>		SCH based on Course	Credit Production	on
Studer	nt			Course			
Site				Section	1		
<u>Code</u>	<u>Site</u>	Fall 2017	Fall 2018	<u>Code</u>	<u>Site</u>	Fall 2017	<u>Fall 2018</u>
AG	Grand Rapids	776	661	AG	Grand Rapids	5,520	4,446
DH	Harper College	28	28	DH	Harper College	196	196
DL	Lone Star College	0	20	DL	Lone Star College	0	140
EA	Auburn Hills	20	30	EA	Auburn Hills	106	198
EF	Flint	118	114	EF	Flint	784	731
EH	Howell	15	11	EH	Howell	87	45
EL	Lansing	189	180	EL	Lansing	1,279	1,342
EM	Midland/Bay/Saginaw	114	98	EM	Midland/Bay/Saginaw	609	521
EN	Ann Arbor	1	2	EN	Ann Arbor	0	0
EP	Port Huron	25	34	EP	Port Huron	177	267
ER	Warren	86	96	ER	Warren	507	450
EU	Utica/Clinton Township	36	31	EU	Utica/Clinton Township	90	65
EV	Livonia	14	33	EV	Livonia	117	291
EW	Harper Woods	65	62	EW	Wayne/Harper Woods	667	547
K	Kendall	1,074	1,012	K	Kendall	11,368	10,548
M	Main Big Rapids	9,057	8,826	М	Main Big Rapids	114,250	109,207
MB	Big Rapids/EIO	808	726	MB	Big Rapids/EIO	15,465	16,734
MX	Concurrent Enrollment	0	0	MX	Concurrent Enrollment	1,356	1,540
NA	Alpena	1	2	NA	Alpena	0	0
NG	Gaylord	0	1	NG	Gaylord	0	0
NP	Petoskey	2	0	NP	Petoskey	0	0
NS	Scottville	30	28	NS	Scottville	145	84
NT	Traverse City	208	186	NT	Traverse City	1,517	1,165
OL	Online	1,005	944	OL	Online	0	0
OS	Study Away	0	0	OS	Study Away	138	48
WB	Benton Harbor	3	0	WB	Benton Harbor	0	0
WD	Dowagiac	106	97	WD	Dowagiac	481	354
WJ	Jackson	0	0	Ml	Jackson	102	0
WM	Muskegon	17	28	WM	Muskegon	81	69
TOTAL		13,798	13,250	TOTAL		155,042	148,988

### TOTAL FALL STUDENT HEADCOUNT COMPARED TO STUDENT FTE



	Student	Student
Fall Semester	<u>Headcount</u>	<u>FTE</u>
•••	4.4.600	44.40=
2014	14,600	11,127
2015	14,715	11,156
2016	14,187	10,722
2017	13,798	10,378
2018	13,250	10,020

### COMPARATIVE FALL ENROLLMENT BY RACE/ETHNIC ORIGIN

	201 TOT		201 TO1	_	DIFFERENCE
AMERICAN INDIAN OR ALASKAN NATIVE	74	1%	61	0%	-13
ASIAN	228	2%	226	2%	-2
BLACK OR AFRICAN AMERICAN	978	7%	986	7%	8
HISPANIC OR LATINO	714	5%	743	6%	29
INTERNATIONAL	298	2%	238	2%	-60
NATIVE HAWAIIAN OR PACIFIC ISLANDER	8	0%	10	0%	2
TWO OR MORE RACES	494	4%	481	4%	-13
WHITE	10,609	77%	10,122	76%	-487
UNREPORTED	395	3%	383	3%	-12
TOTAL	13,798		13,250		-548

The following definitions are used in determining racial/ethnic designations.

### **American Indian or Alaskan Native:**

A person having origins in any of the original peoples of North and South America (including Central America), and who maintains cultural identification through tribal affiliation or community attachment.

### Asian:

A person having origins in any of the original peoples of the Far East, Southeast Asia, or the Indian Subcontinent including, for example, Cambodia, China, India, Japan, Korea, Malaysia, Pakistan, the Philippine Islands, Thailand, and Vietnam.

### **Black or African American:**

A person having origins in any of the black racial groups of Africa.

### **Hispanic or Latino:**

A person of Cuban, Mexican, Puerto Rican, Central or South American, or other Spanish culture or origin, regardless of race.

### International:

A person who is not a citizen of the United States, and who is in this country on a temporary basis and does not have a right to remain indefinitely.

### **Native Hawaiian or Pacific Islander:**

A person having origins in any of the original peoples of Hawaii, Guam, Samoa, or other Pacific Island.

### White:

A person having origins in any of the original peoples of Europe, the Middle East, or North Africa.

# ETHNIC DISTRIBUTION BY COLLEGE FALL 2018

COLLEGE   Alasia   Asia   As		American Indian/		Black Or			Native Hawaiian Or	Two or			
Part		-			Hispanic					Un-	
Female	COLLEGE		<u>Asian</u>		-	Int'l.			<u>White</u>		<u>Total</u>
Male	Arts & Sciences										
Note   10	Female	9	26	101	61	6	1	57	870	5	1,136
Penale	Male	3	14	53	43	10	0	25	450	4	602
Female	Total	12	40	154	104	16	1	82	1,320	9	1,738
Maile	Business										
Total   13	Female	10	18	77	67	33	0	36	829	4	1,074
Female	Male	3	19	109	57	44	2	45	1,015	16	1,310
Pemale	Total	13	37	186	124	77	2	81	1,844	20	2,384
Male	<u>Education</u>										
Total   Tota	Female	4	10	184	74	2	1	58	801	7	1,141
Female	Male	1	11	95	66	6	1	32	757	11	980
Pemale	Total	5	21	279	140	8	2	90	1,558	18	2,121
Male	Engineering Tech.										
Male	Female	1	2	7	10	5	0	6	189	3	223
Peatle   P	Male										1,873
Female	Total					59					2,096
Female	Health Professions										
Male	<u> </u>	11	23	82	71	6	2	64	1.329	5	1,593
Total   11   30   96   81   9   2   73   1,520   6   1,828	Male										235
Female         2         20         15         43         22         1         32         567         7         709           Male         2         11         17         25         18         1         16         206         6         302           Total         4         17         15         68         40         2         48         773         13         1,011           Optometry         Female         0         0         1         3         0         0         35         45         84           Male         0         2         0         1         5         0         0         32         24         64           Total         0         2         0         2         8         0         4         178         101         306           Male         1         10         1         3         8         0         4         178         101         306           Male         1         10         1         3         8         0         4         178         101         306           Professional & Tech. Studies         2         8         0	Total		30								1,828
Female         2         20         15         43         22         1         32         567         7         709           Male         2         11         17         25         18         1         16         206         6         302           Total         4         17         15         68         40         2         48         773         13         1,011           Optometry         Female         0         0         1         3         0         0         35         45         84           Male         0         2         0         1         5         0         0         32         24         64           Total         0         2         0         2         8         0         4         178         101         306           Male         1         10         1         3         8         0         4         178         101         306           Male         1         10         1         3         8         0         4         178         101         306           Professional & Tech. Studies         2         8         0	Kendall										
Male         2         11         17         25         18         1         16         206         6         302           Total         4         17         15         68         40         2         48         773         13         1,011           Optometry         Female         0         0         0         1         3         0         0         35         45         84           Male         0         2         0         1         5         0         0         32         24         64           Total         0         2         0         1         5         0         0         32         24         64           Pharmacy         Female         1         10         1         3         8         0         4         178         101         207           Total         1         10         1         3         8         0         4         178         101         207           Total         2         8         2         11         4         0         4         139         100         200           Professional & Tech. Studies		2	20	15	43	22	1	32	567	7	709
Total         4         17         15         68         40         2         48         773         13         1,011           Optometry         Female         0         0         0         1         3         0         0         35         45         84           Male         0         2         0         1         5         0         0         32         24         64           Total         0         2         0         1         5         0         0         32         24         64           Total         0         2         0         2         8         0         0         67         69         148           Pharmacy         Female         1         10         1         3         8         0         4         178         101         306           Male         2         8         2         11         4         0         4         139         100         270         201         201         201         201         201         201         201         201         201         201         201         201         201         201         201	Male										302
Pemale	Total										1,011
Female         0         0         1         3         0         0         35         45         84           Male         0         2         0         1         5         0         0         32         24         64           Total         0         2         0         2         8         0         0         67         69         148           Pharmacy           Female         1         10         1         3         8         0         4         178         101         306           Male         2         8         2         11         4         0         4         139         100         270           Total         3         18         3         14         12         0         4         139         100         270           Professional & Tech. Studies         8         6         0         0         1         52         3         80           Male         1         1         13         6         0         0         1         72         3         121           University College         7         86         73 <th< td=""><td></td><td></td><td></td><td></td><td></td><td></td><td></td><td></td><td></td><td></td><td>•</td></th<>											•
Male         0         2         0         1         5         0         0         32         24         64           Total         0         2         0         2         8         0         0         67         69         148           Pharmacy         Female         1         10         1         3         8         0         4         178         101         306           Male         2         8         2         11         4         0         4         139         100         270           Total         3         18         3         14         12         0         8         317         201         576           Professional & Tech. Studies         Female         0         0         1         52         3         80           Male         1         1         13         6         0         0         1         52         3         121           University College         8         73         6         0         41         543         16         784           Male         1         3         6         73         6	<u> </u>	0	0	0	1	3	0	0	35	45	84
Total         0         2         0         2         8         0         0         67         69         148           Pharmacy         Female         1         10         1         3         8         0         4         178         101         306           Male         2         8         2         11         4         0         4         139         100         270           Total         3         18         2         11         4         0         4         139         100         270           Professional & Tech. Studies           Female         0         0         18         6         0         0         1         52         3         80           Male         1         1         13         6         0         0         1         72         3         121           University College           Female         2         17         86         73         6         0         41         543         16         784           Male         1         3         61         32         3         1         13         324<	Male										64
Pharmacy   Female	Total										148
Female         1         10         1         3         8         0         4         178         101         306           Male         2         8         2         11         4         0         4         139         100         270           Total         3         18         3         14         12         0         8         317         201         576           Professional & Tech. Studies           Female         0         0         18         6         0         0         1         52         3         80           Male         1         1         13         6         0         0         1         52         3         80           University College         8         0         0         0         1         72         3         121           Male         1         3         61         73         6         0         41         543         16         784           Male         1         3         61         32         3         1         13         324         5         443           Total         3         20	Pharmacy										
Male         2         8         2         11         4         0         4         139         100         270           Total         3         18         3         14         12         0         8         317         201         576           Professional & Tech. Studies           Female         0         0         18         6         0         0         1         52         3         80           Male         1         1         13         6         0         0         0         20         0         41           Total College           Female         2         17         86         73         6         0         41         543         16         784           Male         1         3         61         32         3         1         13         324         5         443           Total         3         20         147         105         9         1         54         867         21         1,227           University Totals         2         3         1         5         299         5,393         196         7,130		1	10	1	3	8	0	4	178	101	306
Total         3         18         3         14         12         0         8         317         201         576           Professional & Tech. Studies           Female         0         0         18         6         0         0         1         52         3         80           Male         1         1         13         6         0         0         20         0         41           University College           Female         2         17         86         73         6         0         41         543         16         784           Male         1         3         61         32         3         1         13         324         5         443           Total         3         20         147         105         9         1         54         867         21         1,227           University Totals           Total Female         40         126         571         409         91         5         299         5,393         196         7,130           Total Male         21         100         415         334         147         5<	Male										270
Female         0         0         18         6         0         0         1         52         3         80           Male         1         1         13         6         0         0         0         20         0         41           Total         1         1         13         12         0         0         1         72         3         121           University College           Female         2         17         86         73         6         0         41         543         16         784           Male         1         3         61         32         3         1         13         324         5         443           Total         3         20         147         105         9         1         54         867         21         1,227           University Totals           Total Female         40         126         571         409         91         5         299         5,393         196         7,130           Total Male         21         100         415         334         147         5         182         4,729	Total										576
Female         0         0         18         6         0         0         1         52         3         80           Male         1         1         13         6         0         0         0         20         0         41           Total         1         1         13         12         0         0         1         72         3         121           University College           Female         2         17         86         73         6         0         41         543         16         784           Male         1         3         61         32         3         1         13         324         5         443           Total         3         20         147         105         9         1         54         867         21         1,227           University Totals           Total Female         40         126         571         409         91         5         299         5,393         196         7,130           Total Male         21         100         415         334         147         5         182         4,729	Professional & Tech. S	tudies									
Male         1         1         13         6         0         0         0         20         0         41           Total         1         1         31         12         0         0         1         72         3         121           University College         Female         2         17         86         73         6         0         41         543         16         784           Male         1         3         61         32         3         1         13         324         5         443           Total         3         20         147         105         9         1         54         867         21         1,227           University Totals         7         409         91         5         299         5,393         196         7,130           Total Male         21         100         415         334         147         5         182         4,729         187         6,120			0	18	6	0	0	1	52	3	80
Total         1         1         31         12         0         0         1         72         3         121           University College           Female         2         17         86         73         6         0         41         543         16         784           Male         1         3         61         32         3         1         13         324         5         443           Total         3         20         147         105         9         1         54         867         21         1,227           University Totals         7         409         91         5         299         5,393         196         7,130           Total Male         21         100         415         334         147         5         182         4,729         187         6,120	Male										41
University College           Female         2         17         86         73         6         0         41         543         16         784           Male         1         3         61         32         3         1         13         324         5         443           Total         3         20         147         105         9         1         54         867         21         1,227           University Totals         Total Female         40         126         571         409         91         5         299         5,393         196         7,130           Total Male         21         100         415         334         147         5         182         4,729         187         6,120	Total										
Female         2         17         86         73         6         0         41         543         16         784           Male         1         3         61         32         3         1         13         324         5         443           Total         3         20         147         105         9         1         54         867         21         1,227           University Totals           Total Female         40         126         571         409         91         5         299         5,393         196         7,130           Total Male         21         100         415         334         147         5         182         4,729         187         6,120											
Male         1         3         61         32         3         1         13         324         5         443           Total         3         20         147         105         9         1         54         867         21         1,227           University Totals         Total Female         40         126         571         409         91         5         299         5,393         196         7,130           Total Male         21         100         415         334         147         5         182         4,729         187         6,120		2	17	86	73	6	0	41	543	16	784
Total         3         20         147         105         9         1         54         867         21         1,227           University Totals         Total Female         40         126         571         409         91         5         299         5,393         196         7,130           Total Male         21         100         415         334         147         5         182         4,729         187         6,120	Male										443
University Totals         7         409         91         5         299         5,393         196         7,130           Total Male         21         100         415         334         147         5         182         4,729         187         6,120											
Total Female         40         126         571         409         91         5         299         5,393         196         7,130           Total Male         21         100         415         334         147         5         182         4,729         187         6,120											•
Total Female         40         126         571         409         91         5         299         5,393         196         7,130           Total Male         21         100         415         334         147         5         182         4,729         187         6,120	University Totals										
Total Male 21 100 415 334 147 5 182 4,729 187 6,120		40	126	571	409	91	5	299	5,393	196	7,130

### **FALL ENROLLMENT BY PROGRAM**

ADTC 9 CCIENCES		2015/10	5		2016/17	7	2	017/1	8	2	2018/1		
ARTS & SCIENCES	ON	OFF	OL	ON	OFF	OL	ON	OFF	OL	ON	OFF	OL	
BIOLOGY													
Biology BA	1			0			0			0			
Biology BS	59			52			45			38			
Biology/Environmental Biology BS	36			45			43			38			
Biology/Forensic Biology BS	37			39			37			38			
Biology/Pre-Dentistry BS	26			25			17			25			
Biology/Pre-Medicine BS	79			73			62			81			
Biology/Pre-Optometry BS	105			100			99			94			
Biology/Pre-Pharmacy BS	38			52			44			44			
Biology/Pre-Veterinary Medicine BS	23			26			29			40			
Biotechnology BS	44			35			36			31			
Pre-Physical Therapy BS	45			32			31			33			
Pre-Science AS	135			162			135			111			
PROGRAM LOCATION TOTAL	628	0	0	641	0	0	578	0	0	573	0	0	
DEPARTMENT TOTAL		628			641			578			573		
*ENGLISH, LITERATURE & WORLD LANGUAGES													
English BA	20			27			27			23			
Journalism & Technical Communication BS	12			14			17			18			
Liberal Arts AA	12			29			39			39			
Pre-Arts AA	1			0			0			0			
Pre-Technical Communications AA	4			0			0			0			
Spanish for the Professions BS				7			6			5			
Technical Writing CERT	1			0			0			0			
Technical & Professional Communication BS	7	1		8	0		8	0		9	0		
PROGRAM LOCATION TOTAL	57	1	0	85	0	0	97	0	0	94	0	0	
DEPARTMENT TOTAL		58			85			97			94		
HUMANITIES													
Applied Speech Communication AA	22			12			15			10			
Applied Speech Communication BS	39			38			29			20			
Communication BA	3			2			0			0			
History BA	18			22			22			16			
Sports Communication BS	25			37			42			52			
PROGRAM LOCATION TOTAL	107	0	0	111	0	0	108	0	0	98	0	0	
DEPARTMENT TOTAL		107			111			108			98		
MATHEMATICS	-			T			_			_			
Actuarial Science BS	22			23			29			36			
Applied Mathematics BS	13			14			9			8			
Applied Mathematics/Actuarial Science BS	10			2			0			0			
Applied Mathematics/Computer Science BS	19			13			21			21			
Applied Mathematics/Computer Science BS Applied Mathematics/Operation Research BS	19 1			13 0			21 0			21 0			

<sup>\*</sup>Prior to Fall 2017 Languages & Literature

PROGRAM LOCATION TOTAL

DEPARTMENT TOTAL

### **FALL ENROLLMENT BY PROGRAM**

ADTO 9 COLENOTO		2015/1	6		2016/17	7	2	017/1	8	2	018/1	9
ARTS & SCIENCES	ON	OFF	OL	ON	OFF	OL	ON	OFF	OL	ON	OFF	OL
PHYSICAL SCIENCES												
Biochemistry BA	8			12			7			2		
Biochemistry BS							5			13		
Chemistry BA	26			19			21			13		
Industrial Chemistry BS				8			11			16		
Industrial Chemistry Technology AAS	0			1			2			2		
Natural Science AS							1			0		
Pre-Mortuary Science AS	3			1			1			0		
Pre-Optometry AS	0			0			0			0		
Pre-Pharmacy AS	339			235			261			233		
PROGRAM LOCATION TOTAL	376	0	0	276	0	0	309	0	0	279	0	0
DEPARTMENT TOTAL		376			276			309			279	
Pre-Law AA	5			5			0			0		
*SOCIAL & BEHAVIORAL SCIENCES												
										_		
Pre-Psychology AA	35			2			0			0		
Pre-Public Administration AA Pre-Social Work AA	1 39			0			0			0		
Psychology AA	39			32			29			34		
Psychology BS	132			115			134			131		
Sociology BA	11			12			11			8		
PROGRAM LOCATION TOTAL	242	0	0	184	0	0	208	0	0	204	0	0
DEPARTMENT TOTAL		242		104	184		200	208		204	204	
SOCIAL WORK												
Master of Social Work MSW	53	12		60	18		49	13		57	19	
Social Work AA				39			40			48		
	157	51		161	48		157	44		152	30	
Social Work BSW	13,											
Social Work BSW PROGRAM LOCATION TOTAL	210	63	0	260	66	0	246	57	0	257	49	C

ARTS & SCIENCES												
Integrative Studies BIS	63	2	54	2	0	1	0	0	0	4	0	0
Integrative Studies BS				52	1	35	56	0	55	64	1	41
Undeclared	1			0			10			8		
PROGRAM LOCATION TOTAL	64	2	54	54	1	36	66	0	55	76	1	41
DEPARTMENT TOTAL		120			91			121			118	

COLLEGE LOCATION TOTAL	1,754	66	54	1,663	67	36	1,671	57	55	1,647	50	41
COLLEGE TOTAL		1,874			1,766			1,783			1,738	

<sup>\*</sup>Prior to Fall 2017 Social Sciences

BUSINESS	7	2015/10	5		2016/17	7	7	2017/18	3	:	2018/19	)
BUSINESS	ON	OFF	OL									
<b>ACCOUNTING, FINANCE, &amp; INFORMATION SYSTEM</b>	ИS											
Accountancy AAS	10			18			19			12		
Accountancy BS	80	65		78	65		71	66		70	58	
Accountancy/Computer Info Systems BS	14			9			7			3		
Accountancy/Finance BS	28			29			31			30		
Adv. Studies Business Inteligence CERT	1			0			0			1		
Adv. Studies Project Mgmt CERT	5			4			1			2		
Computer Information Systems AAS	26			20			32			25		
Computer Information Systems BB	1			0			0			0		
Computer Information Systems BS	55	55		51	55		52	48		52	34	
Computer Information Technology BS	45	58		40	57		39	31		40	24	
Finance BS	43			44			47			46		
Homeland Security Digital/Forensics CERT		1			0			0			0	
Information Security & Intelligence AAS							3			3		
Information Security & Intelligence BS	64	96		78	79		79	50		102	26	
Information Security & Intelligence MISI	124			65			25			19		1
Project Management CERT								1		3	0	2
PROGRAM LOCATION TOTAL	496	275	0	436	256	0	406	196	0	408	142	3
DEPARTMENT TOTAL		771			692			602			553	

MANAGEMENT												
Advanced Study Mgt Tools CERT	1			1			1			1		
Advanced Study Design/Innovation CERT	12			4			4			5		
Advanced Studies Incident Response CERT	1			2			1			1		
Advanced Studies in Performance Metrics CERT							1			0		
Business Admin w/ Professional Tracks BS	13	120	29	13	84	23	11	70	37	18	61	24
Business Administration BB				1			0			0		
Business Administration BS	199	208	53	202	233	82	236	224	86	256	223	91
Business Administration w/ Legal Studies BS	25			29			23			17		
Business Administration/Aviation BS		4			4			6			6	
Business Administration Maritime Option BS					3			0			0	
General Business AAS	53			75			107			137		
Human Resource Management BS	31	13		42	10		46	11		48	12	
Human Resource Management CERT		1	1		1	3	1	0	4	1	1	3
Insurance & Risk Management BS	9			5			0			0		
International Business CERT			1			0			1			0
Leadership and Supervision CERT		1	2		1	0		0	0		0	0
Lean Systems CERT	1			1			1			0		
Legal Studies AAS	20			12			18			3		
Master of Business Administration MBA	36		32	27		35	21		38	23		57
Operations & Supply Management BS	29			31			27			20		
Pre-Business AAS	44			49			0			0		
Risk Management and Insurance BS				5			11			14		
Small Business Management CERT				1			2		1	1		
PROGRAM LOCATION TOTAL	474	347	118	500	336	143	511	311	167	545	303	175
DEPARTMENT TOTAL		939			979			989			1,023	

BUSINESS		2015/10	6	:	2016/17	7		2017/18	3		2018/19	)
BUSINESS	ON	OFF	OL									
MARKETING												
Advertising/Integrative Marketing Comm BS	51			52			44			22		
Business Data Analytics BS	11			16			19			20		
Digital Marketing CERT						1			2	1		2
Direct Marketing CERT				1		2	0		0	0		0
E-Commerce CERT			0			0			1			0
Graphic Communication AAS	10			9			17			13		
Graphic Design AAS	89			38			0			0		
Graphic Design BS	27			48			61			71		
Graphic Media Management BS	22			28			26			31		
Healthcare Marketing	8			10			6			4		
Marketing AAS	60			68			93			100		
Marketing BS	149			141			150			144		
Pre-Marketing	51			31			0			0		
Public Relations BS	42			42			37			21		
PROGRAM LOCATION TOTAL	520	0	0	484	0	3	453	0	3	427	0	2
DEPARTMENT TOTAL		520			487			456			429	

SPORTS, ENTERTAINMENT, & HOSPITALITY MANA	GEME	NT										
Dietary & Food Service Management AAS	4	4		2	3		1	0		0	0	
Hospitality Management BS	9	11		43	19		54	32		74	21	
Hotel Management BS	10	26		0	14		0	3		0	1	
Hotel Mgmt/Restaurant & Food Ind. Mgmt BS	30	1		12	3		5	0		1	0	
Music Industry Management BS	154			131			114			61		
*Music & Entertainment Business BS										16		
Nutrition/Food Service Management AAS				5	2		5	2		7	1	
Nutrition/Food Service Management CERT					1			1			0	
Pre-Hospitality AAS	6			4			0			0		
Pre-Professional Golf Management BS	3			5			0			0		
Pre-Professional Tennis Mgmt AAS	11			9			0			0		
PGA Golf Management BS	194			172			165			138		
Professional Brew Management AAS				5			10			10		
Professional Tennis Management BS	28			22			27			30		
Resort Management BS	35			23			6			0		
Restaurant & Food Industry Mgmt AAS	27			24			22			19		
PROGRAM LOCATION TOTAL	511	42	0	457	42	0	409	38	0	356	23	0
DEPARTMENT TOTAL		553			499			447			379	

BUSINESS				
Undeclared	1	0	0	0
PROGRAM LOCATION TOTAL	1	0	0	0
DEPARTMENT TOTAL	1	0	0	0

COLLEGE LOCATION TOTAL	2,001	665	118	1,877	634	146	1,779	545	170	1,736	468	180
COLLEGE TOTAL		2,784			2,657			2,494			2,384	

<sup>\*</sup>Prior to Fall 2018 Music Industry Management Source: Office of Institutional Research & Testing

EDUCATION & HUMAN SERVICES	:	2015/10	5	:	2016/17	7	:	2017/18	3	:	2018/19	)
EDUCATION & HOWAN SERVICES	ON	OFF	OL	ON	OFF	OL	ON	OFF	OL	ON	OFF	OL
CRIMINAL JUSTICE												
Criminal Justice AA							156			282		
Criminal Justice Corrections BS	37			32			31			31		
Criminal Justice Generalist BS	94	605		94	526		87	494		84	450	
Criminal Justice Law Enforcement BS	109	1		111	1		117	0		113	0	
Master of Criminal Justice Administration MSCJ	27	38		15	18		14	24		19	26	
Pre-Criminal Justice AA	390			332			128			25		
PROGRAM LOCATION TOTAL	657	644	0	584	545	0	533	518	0	554	476	0
DEPARTMENT TOTAL	1,301				1,129			1,051			1,030	

LEISURE STUDIES & WELLNESS												
Recreation Leadership & Management BS	1			0			0			0		
PROGRAM LOCATION TOTAL	1	0	0	0	0	0	0	0	0	0	0	0
DEPARTMENT TOTAL		1			0			0			0	

SCHOOL OF DIGITAL MEDIA												
Television & Digital Media Production BS	77			75			79			87		
Digital Animation & Game Design BAS	16	176		77	160		127	160		168	138	
Digital Media Software Engineering BAS		2		1	1		2	2		1	1	
Digital Media Software Engineering BS		27			35			37			27	
Digital Media AS							24			46		
Pre-Digital Media	59			60			33			9		
PROGRAM LOCATION TOTAL	152	205	0	213	196	0	265	199	0	311	166	0
DEPARTMENT TOTAL		357			409			464			477	

SCHOOL OF EDUCATION									
Art Education NDCT									1
Biology Education BS	12	1	14	0	9	0	10	0	
Busn Mgmt Mktg Tech Teaching BS	2		2		2		1		
Career Tech Education Post Sec Admn MTE			5	2	6	3	3	1	
Career Tech Education Train Dev MTE				1	2	0	3	0	
Career & Technical Education Instructor MTE			7	6	5	3	8	4	
Career & Technical Education MS	18	9	0	0	0	0	0	0	
Certification - Biology Education NDCT							1		
Certification Bus Ed Gen Bus NDCT					1		2		
Certification CERT	5	7	0	0	0	0	0	0	
Certification Add Endorsement CERT			2	1	2	0	0	0	
Certification Elementary Education CERT	1	0	1	0	1	1	1	3	
Certification Graduate CERT	2	2	5	1	5	2	7	1	
Certification - Math Education NDCT							1		
Certification Plan Program Renew NDCT								3	
Certification Social Studies CERT			1		1		0		
Certification Technical Education CERT			1	2	1	2	0	3	
Chemistry Education BS	5		3		6		3		
Curriculum & Instruction M.Ed.	18	10	0	0	0	0	0	0	
Curriculum & Instuction Special Needs MED			11	8	7	7	7	4	
Curriculum & Instruction Subject Area MED			7	1	3	0	4	0	
Curriculum & Instruction Experiential Ed MED			1		0		0		
Early Childhood Education AAS	24		25		33		36		
Early Childhood Education BS	43	42	40	44	35	55	26	75	

EDUCATION & HUMAN SERVICES	:	2015/10	5	- 2	2016/17	7		2017/18	3		2018/19	)
EDUCATION & HOWAN SERVICES	ON	OFF	OL									
SCHOOL OF EDUCATION - Continued			,									
Early Childhood Lead Teacher BS				3			0			0		
Educational Leadership MS	11	4		13	3		7	1		9	0	
Elementary Education BS	111	122		107	124		121	120		121	107	
English Education BS	28	3		30	2		29	1		23	1	
Geography Education BS				1			0			0		
History Education BS	13	0		9	0		6	0		4	0	
Mathematics Education BS	20	3		23	2		15	2		14	0	
Political Science Education BS	3			2			1			0		
Pre-Teaching Elementary AA	23			27			26			28		
Pre-Teaching Secondary AA	24			28			31			27		
Pro-Mo-TEd-Technical Education BS			11			11			13			11
Social Studies BS	31	11		0	0		0	0		0	0	
Social Studies Education BS				23	5		35	1		45	3	
Social Studies/Elementary BS	6	3		3	2		2	8		0	7	
Technical Education BS	1	3		0	1		1	1		0	0	
PROGRAM LOCATION TOTAL	401	220	11	394	205	11	393	207	13	384	212	12
DEPARTMENT TOTAL		632			610			613			608	
EDUCATION & HUMAN SERVICES												
Art Education CERT for BFA	3			4			3			0		
Undeclared Graduate	11	1		2	2		1	1		5	1	
PROGRAM LOCATION TOTAL	14	1	0	6	2	0	4	1	0	5	1	0
DEPARTMENT TOTAL	15				8			5			6	

1,225 1,070 11

2,306

1,197 948 11

2,156

1,195 925

2,133

13

1,254 855

2,121

12

Source: Office of Institutional Research & Testing

COLLEGE LOCATION TOTAL

COLLEGE TOTAL

ENGINEERING TECHNOLOGY		2015/1	6	:	2016/17	7	:	2017/18	3	:	2018/19	)
ENGINEERING TECHNOLOGY	ON	OFF	OL	ON	OFF	OL	ON	OFF	OL	ON	OFF	OL
ARCHITECTURAL TECHNOLOGY & FACILITY MAN	IAGEMEI	ΝT										
Architectural Technology AAS	56			60			80			78		
Architecture & Sustainability BS	26			20			23			28		
Facilities Management BS	22			18			16			23		
Facilities Management CERT			7			3	0		6	0		4
Pre-Architectural Technology AAS	6			4			0			0		
Pre-Facilities Management BS	4			6			0			0		
PROGRAM LOCATION TOTAL	114	0	7	108	0	3	119	0	6	129	0	4
DEPARTMENT TOTAL		121			111			125			133	

AUTOMOTIVE												
Automotive Engineering Technology BS	183			169			171			169		
Automotive Management BS	36	13	20	38	11	21	32	10	17	23	9	23
Automotive Management (2+2) BS	1			0			3			2		
Automotive Service Technology AAS	26			25			27			31		
Pre-Automotive Engineering Technology BS	21			20			0			0		
Pre-Automotive Management BS	5			4			0			0		
Pre-Automotive Service Technology AAS	7			3			0			0		
PROGRAM LOCATION TOTAL	279	13	20	259	11	21	233	10	17	225	9	23
DEPARTMENT TOTAL	312			291			260			257		

CONSTRUCTION TECHNOLOGY & MANAGEMENT	NT											
Building Construction Technology AAS	75			119			152			166		
Civil Engineering Technology AAS	20			21			22			9		
Civil Eng Tech- Hwy Emphasis AAS							6			23		
Construction Administration CERT	1	0		0	0		0	0		0	0	
Construction Management BS	110	33		61	18		75	19		74	19	
Construction Mgt Commercial-Industrial BS				23			0			0		
Construction Mgt Highway-Bridge BS				1			0			0		
Pre-Building Construction Technology AAS	6			7			0			0		
Pre-Civil Engineering Technology AAS	2			3			0			0		
Pre-Construction Management BS	3			5			0			0		
PROGRAM LOCATION TOTAL	217	33	0	240	18	0	255	19	0	272	19	0
DEPARTMENT TOTAL	250			258			274			291		

ELECTRONICS/CNS												
Computer Networks & Systems BS	30			26			22			24		
Electrical/Electronics Engineering Tech BS	48			38			35			22		
Industrial Electronics Technology AAS	59			48			56			52		
Pre-Electrical/Electronics Eng Tech BS	4			3			0			0		
Pre-Industrial Electronics Technology AAS	3			7			0			0		
PROGRAM LOCATION TOTAL	144	0	0	122	0	0	113	0	0	98	0	0
DEPARTMENT TOTAL	144			122			113			98		

ENGINEERING TECHNOLOGY		2015/16	5	:	2016/17	'	:	2017/18	3	7	2018/19	)
ENGINEERING TECHNOLOGY	ON	OFF	OL									
ENERGY SYSTEMS												
Energy Systems Engineering BS	8			7			3			2		
Pre-Energy Systems Engineering BS	6			0			0			0		
PROGRAM LOCATION TOTAL	14	0	0	7	0	0	3	0	0	2	0	0
DEPARTMENT TOTAL	14				7			3			2	

HEAVY EQUIPMENT												
Heavy Equipment Service Engineering BS	27			34			43			35		
Pre-Heavy Equipment Service Eng. Tech BS	1			0			0			0		
Heavy Equipment Technology AAS	73			64			62			64		
Pre-Heavy Equipment Technology AAS	2			1			0			0		
PROGRAM LOCATION TOTAL	103	0	0	99	0	0	105	0	0	99	0	0
DEPARTMENT TOTAL		103			99			105			99	

HVACR												
HVACR Engineering Technology BS	6		0	0		0	0		0	0		
HVACR Eng. Tech. & Energy Mgmt. BS	32		59	52		70	49		73	41		82
HVACR Technology AAS	59			67			75			75		
Pre-HVACR Engineering Technology BS	4			2			0			0		
Pre-HVACR Technology AAS	6			6			0			0		
PROGRAM LOCATION TOTAL	107	0	59	127	0	70	124	0	73	116	0	82
DEPARTMENT TOTAL		166			197			197			198	

MANUFACTURING ENGINEERING TECHNOLOGY												
Basic CNC Programing & Machine Operation CERT										1		
Industrial Technology & Mgmt BAS		79			84			91			117	
Manufacturing Engineering Technology BS	43	54		39	68		65	70		55	77	
Manufacturing Technology AAS	54			51			36			31		
Pre-Manufacturing Engineering BS	19			21			0			0		
Pre-Manufacturing Tooling Technology AAS	4			1			0			0		
Quality Technology CERT	1	1		0	2		0	2		0	0	
PROGRAM LOCATION TOTAL	121	134	0	112	154	0	101	163	0	87	194	0
DEPARTMENT TOTAL	255			266			264			281		

MECHANICAL DESIGN												
CAD Drafting & Tool Design Technology AAS	31			35			39			24		
Mechanical Engineering Technology AAS	141			132			139			138		
Mechanical Engineering Technology BS	60			70			70			71		
Pre-CAD Drafting & Tool Design AAS	2			1			0			0		
Pre-Mechanical Engineering Tech. AAS	9			12			0			0		
Pre-Mechanical Engineering Technology BS	8			7			0			0		
Pre-Product Design Engineering BS	3			1			0			0		
Product Design Engineering Technology BS	37	19		53	8		48	22		48	19	
PROGRAM LOCATION TOTAL	291	19	0	311	8	0	296	22	0	281	19	0
DEPARTMENT TOTAL	310			319			318			300		

ENGINEERING TECHNOLOGY		2015/10	5	:	2016/17	7	7	2017/18	3	2	2018/19	)
ENGINEERING TECHNOLOGY	ON	OFF	OL									
PLASTICS & RUBBER												
Plastics Engineering Technology BS	59			77			85			72		
Plastics/Polymer Eng Tech AAS	141			94			118			104		
Pre-Plastics Engineering Technology BS	10			20			0			0		
Pre-Plastics Polymer Enginnering Tech. AAS	18			35			0			0		
Rubber Engineering Technology BS	1			5			3			2		
PROGRAM LOCATION TOTAL	229	0	0	231	0	0	206	0	0	178	0	0
DEPARTMENT TOTAL	229			231			206			178		

PRINTING & IMAGING TECHNOLOGY MANAGEME	NT											
Printing Management BS	1			1			1			1		
PROGRAM LOCATION TOTAL	1	0	0	1	0	0	1	0	0	1	0	0
DEPARTMENT TOTAL		1			1			1			1	

SURVEYING												
Geographic Information CERT	1			0			0			0		
Pre-Surveying Engineering BS	1			3			0			0		
Pre-Surveying Technology AAS	3			2			0			0		
Surveying Engineering BS	38			47			47			38		
Surveying Technology AAS	32			31			23			27		
PROGRAM LOCATION TOTAL	75	0	0	83	0	0	70	0	0	65	0	0
DEPARTMENT TOTAL		75			83			70			65	

WELDING ENGINEERING TECHNOLOGY												
Pre-Welding Engineering Technology BS	5			7			0			0		
Pre-Welding Technology AAS	31			33			0			0		
Welding Engineering Technology BS	79			84			76			81		
Welding Technology AAS	93			88			109			112		
PROGRAM LOCATION TOTAL	208	0	0	212	0	0	185	0	0	193	0	0
DEPARTMENT TOTAL		208			212			185			193	

COLLEGE LOCATION TOTAL	1,903	199	86	1,912	191	94	1,811	214	96	1,746	241	109
COLLEGE TOTAL		2,188			2,197			2,121			2,096	

HEALTH PROFESSIONS	:	2015/10	5	:	2016/17	7	:	2017/18	3	:	2018/19	)
HEALTH PROFESSIONS	ON	OFF	OL	ON	OFF	OL	ON	OFF	OL	ON	OFF	OL
CLINICAL LAB, RESPIRATORY CARE, & HEALTH AD	MINIST	RATION										
Cancer Information Management CERT					1			1	1		3	4
Health Care Systems Administration BS	200	47		159	43		116	31		94	17	
Health Information Management BS	55	15	16	43	14	15	34	16	12	29	13	9
Health Information Technology AAS	27	24		22	23		32	14		20	11	
Lean Healthcare CERT						1			2			0
Long Term Care CERT				2		1	0		17	1		30
Master of Healthcare Admin MHA				1		12	1		33	1		40
Master of Public Health			9			14			16			21
Medical Laboratory Science BS	43			44			39			36		
Medical Laboratory Technology AAS	5			6			0			1		
Molecular Diagnostics BS	10			18			18			12		
Pre-Medical Laboratory Science BS	22			19			0			0		
Pre-Medical Laboratory Technology AAS	6			5			0			0		
Pre-Medical Technology AAS	1			0			0			0		
Pre-Molecular Diagnostics BS	16			9			0			0		
Pre-Respiratory Care AAS	41	1		35	0		0	0		0	0	
Public Health	9			28			33			26		
Respiratory Care AAS	30	16		26	13		34	10		21	8	
Respiratory Therapy BS									2			6
PROGRAM LOCATION TOTAL	465	103	25	417	94	43	307	72	83	241	52	110
DEPARTMENT TOTAL		593			554			462			403	_

DENTAL HYGIENE & MEDICAL IMAGING												
Allied Health Science AAS	58			125			500			558		
Allied Health Science BS	107		74	80		60	92		58	63		51
Dental Hygiene AAS	53			63			68			65		
Dental Hygiene BS	1		37	0		42	1		38	3		31
Diagnostic Medical Sonography AAS	21			22			32			39		
Nuclear Medicine Technology BS	51	21	7	38	15	1	29	11	0	30	6	0
Pre-Dental Hygiene AAS	148			113			0			0		
Pre-Diagnostic Medical Sonography AAS	59			48			0			0		
Pre-Nuclear Medicine BS	23			28			0			0		
Pre-Radiography AAS	64			37			0			0		
Radiography AAS	49			69			66			66		
Vascular Ultrasound CERT									2			1
PROGRAM LOCATION TOTAL	634	21	118	623	15	103	788	11	98	824	6	83
DEPARTMENT TOTAL	773				741			897			913	

HEALTH PROFESSIONS		2015/1	6	:	2016/17	7	:	2017/18	3	:	2018/19	9
HEALTH PROFESSIONS	ON	OFF	OL	ON	OFF	OL	ON	OFF	OL	ON	OFF	OL
SCHOOL OF NURSING												
Doctor of Nursing Practice DNP									8			11
Master of Science in Nursing MSN			95			97			107			98
Nursing BS		13	480	1	0	449	0	3	373	0	2	301
Nursing (accelerated track) BS	22			0			0			0		
Nursing BSN	125			155			156			100		
Nursing Education CERT	0		1	0		1	0		1	0		0
Pre-Nursing BS	185			170			0			0		
PROGRAM LOCATION TOTAL	332	13	576	326	0	547	156	3	489	100	2	410
DEPARTMENT TOTAL	921				873			648			512	

COLLEGE LOCATION TOTAL	1,431	137	719	1,366	109	693	1,251	86	670	1,165	60	603
COLLEGE TOTAL		2,287			2,168			2,007			1,828	

KENDALL		2015/1	6	:	2016/1	7	7	2017/1	8	7	2018/19	)
REINDALL	KEN	OFF	OL	KEN	OFF	OL	KEN	OFF	OL	KEN	OFF	OL
DESIGN STUDIES												
Collaborative Design BFA	25			29			21			13		
Digital Art and Design BFA							44			95		
Digital Media BFA	141			158			133			71		
Furniture Design BFA	21			26			19			20		
Graphic Design BFA	210			183			174			157		
Illustration BFA	176			139			128			123		
Industrial Design BFA	93			67			60			59		
Interior Design BFA	96			91			76			81		
Master of Architecture MARCH	10			12			12			15		
Master of Arts Design MA				1			5			6		
Medical Illustration BFA	48			44			33			24		
Metals/Jewelry Design BFA	17			18			14			10		
Special Program NDSP	9			6			4			4		
Visual and Critical Studies	4			2			4			4		
PROGRAM LOCATION TOTAL	850	0	0	776	0	0	727	0	0	682	0	0
DEPARTMENT TOTAL	850				776			727			682	

FINE ARTS/FOUNDATION												
Art Education BFA	42			33			25			24		·
Drawing BFA	41			35			18			21		
Drawing With Printmaking Focus BFA	1			0			0					
Fashion Studies BFA	50			40			34			33		
Fine Arts Drawing MFA	8			7			6			3		
Fine Arts Painting MFA	14			12			13			14		
Fine Arts Photography MFA	1			4			5			3		
Fine Arts Printmaking MFA	6			5			3			3		
Painting BFA	23			19			13			12		
Photography BFA	57			49			47			41		
Printmaking BFA	11			11			6			6		
Sculpture/Functional Art BFA	17			15			11			7		
Undecided BFA							6			5		
PROGRAM LOCATION TOTAL	271	0	0	230	0	0	187	0	0	172	0	0
DEPARTMENT TOTAL	271			230			187			172		

LIBERAL ARTS & SCIENCES/ARTS HISTORY												
Art History BS	17			1			1			2		
Art History Academic Option				8			7			7		
Art Histroy Studio Option				6			4			4		
Master of Art Education	1			2			6			5		
PROGRAM LOCATION TOTAL	18	0	0	17	0	0	18	0	0	18	0	0
DEPARTMENT TOTAL	18			17			18			18		

KENDALL		2015/1	6	2	2016/17	7	2	2017/1	3	;	2018/19	)
KENDALL	KEN	OFF	OL	KEN	OFF	OL	KEN	OFF	OL	KEN	OFF	OL
KENDALL												
Fast Track	182			183			139			139		
Undecided BFA	7			8			0			0		
PROGRAM LOCATION TOTAL	189	0	0	191	0	0	139	0	0	139	0	0
DEPARTMENT TOTAL		189			191			139			139	
COLLEGE LOCATION TOTAL	1,328	0	0	1,214	0	0	1,071	0	0	1,011	0	0
COLLEGE TOTAL		1,328			1,214			1,071			1,011	

MICHIGAN COLLEGE OF		2015/1	6	7	2016/17	7	:	2017/18	3	:	2018/19	)
OPTOMETRY	ON	OFF	OL	ON	OFF	OL	ON	OFF	OL	ON	OFF	OL
OPTOMETRY												
Optometry OD	146			148			149			148		
PROGRAM LOCATION TOTAL	146	0	0	148	0	0	149	0	0	148	0	0
DEPARTMENT TOTAL		146			148			149			148	
COLLEGE LOCATION TOTAL	146	0	0	148	0	0	149	0	0	148	0	0
COLLEGE TOTAL	146			148			149			148		

### **FALL ENROLLMENT BY PROGRAM**

PHARMACY	2	2015/1	5	7	2016/17	7	7	2017/18	8	7	2018/19	)
PHARIVIACT	ON	OFF	OL	ON	OFF	OL	ON	OFF	OL	ON	OFF	OL
PHARMACY												
Pharmacy PD	598			581			565			576		
PROGRAM LOCATION TOTAL	598	0	0	581	0	0	565	0	0	576	0	0
DEPARTMENT TOTAL		598			581			565			576	
COLLEGE LOCATION TOTAL	598	0	0	581	0	0	565	0	0	576	0	0
COLLEGE TOTAL	598				581			565			576	

### **FALL ENROLLMENT BY PROGRAM**

PROFESSIONAL & TECHNOLOGICAL	2	2015/16	5	:	2016/17	,	:	2017/18	3	:	2018/19	)
STUDIES	ON	OFF	OL	ON	OFF	OL	ON	OFF	OL	ON	OFF	OL
<b>COLLEGE OF PROFESSIONAL &amp; TECHNOLOGICAL</b>	STUDIE	S										
Community College Leadership EDD	70			70	28		77	28		53	68	
PROGRAM LOCATION TOTAL	70	0	0	70	28	0	77	28	0	53	68	0
DEPARTMENT TOTAL		70			98			105			121	
COLLEGE LOCATION TOTAL	70	0	0	70	28	0	77	28	0	53	68	0
COLLEGE TOTAL	70				98			105			121	

UNIVERSITY COLLEGE		2015/10	5	:	2016/17	7	2017/18			2018/19		)
ONIVERSITY COLLEGE	ON	OFF	OL	ON	OFF	OL	ON	OFF	OL	ON	OFF	OL
DEVELOPMENTAL PROGRAM & CURRICULUM												
Career Exploration AA	104			102			120			23		
Directed Studies AA	31			47			36			10		
General Studies AA	434			394			414			475		
Intensive English Language Program	50			21			15			8		
PROGRAM LOCATION TOTAL	619	0	0	564	0	0	585	0	0	516	0	0
DEPARTMENT TOTAL		619			564			585			516	

UNIVERSITY COLLEGE												
Fast Track NDUG	430	46		590	0		732	0		674		
Non-Degree Undergraduate	39			48			53			37		
PROGRAM LOCATION TOTAL	469	46	0	638	0	0	785	0	0	711	0	0
DEPARTMENT TOTAL		515			638			785			711	

COLL	EGE LOCATION TOTAL	1,088	46	0	1,202	0	0	1,370	0	0	1,227	0	0
СО	LLEGE TOTAL		1,134			1,202			1,370			1,227	

### First Time in Any College (FTIAC) Student Profile Fall Enrollment

Total FTIAC										
	2009	2010	2011	2012	2013	*2014	2015	2016	2017	2018
Total	2,130	2,185	2,331	2,422	2,644	1,959	1,976	1,834	1,827	1,888

FTIAC by Gender										
	2009	2010	2011	2012	2013	*2014	2015	2016	2017	2018
Female	1,095	1,133	1,180	1,335	1,498	970	1,014	961	937	1,012
Male	1,035	1,052	1,151	1,087	1,146	989	962	873	890	876

FTIAC by Ethnicity										
	2009	2010	2011	2012	2013	*2014	2015	2016	2017	2018
American Indian/Alsk Nat	20	14	8	6	12	9	5	7	7	8
Asian	36	25	31	41	27	26	28	35	24	19
Black	200	187	196	211	181	164	200	161	169	198
Hispanic	49	63	75	91	108	82	106	112	121	136
International	9	22	38	39	51	52	43	25	22	24
Native Hawaiian/Pac Isla	1	1	1	2	1	1	2	1	1	3
Two or More Races	8	50	73	95	114	85	84	84	83	97
White	1,640	1,688	1,825	1,854	2,104	1,523	1,501	1,396	1,384	1,396
Unreported	167	135	84	83	46	17	7	13	16	7

FTIAC by Full-Time and Part-Time											
2009 2010 2011 2012 2013 *2014 2015 2016 2017 2018										2018	
Full-Time	Full-Time 1,954 1,959 2,074 2,099 1,975 1,892 1,924 1,792 1,778 1,839										
Part-Time 176 226 257 323 669 67 52 42 49 49											

FTIAC by Campus										
	2009	2010	2011	2012	2013	*2014	2015	2016	2017	2018
On	1,787	1,825	1,944	1,939	2,166	1,768	1,813	1,671	1,696	1,766
Off	42	52	34	37	33	32	32	21	23	23
On-Line	1	0	1	0	0	0	0	0	1	0
Kendall	300	308	352	446	445	159	131	142	107	99

FTIAC by Average HSGPA, ACT and SAT										
	2009	2010	2011	2012	2013	2014	2015	2016	2017	2018
HSGPA	3.21	3.19	3.20	3.22	3.23	3.23	3.24	3.26	3.27	3.27
ACT COMP	21.13	21.38	21.83	21.70	21.80	21.75	21.65	21.85	22.26	22.54
SAT Total**									1,056.52	1,055.57
SAT Math**									537.20	534.48
SAT Read/Write**									522.84	525.39

<sup>\*</sup>Beginning Fall 2014 new break-out codes were created for Dual Enrolled FTIACS and Dual Enrolled Continuing Students, (prior to 2014 these counts were included in the FTIAC counts).

<sup>\*\*</sup>Fall 2017 SAT became Michigan's test for high school students.

### First Time in Any College (FTIAC) Student Profile Fall Enrollment by Michigan County

MI County	2014	2015	2016	2017	2018
Alcona	4	3	4	1	2
Alger	1	0	0	3	1
Allegan	35	42	28	33	29
Alpena	6	4	3	3	9
Antrim	10	6	8	7	12
Arenac	2	3	4	4	5
Baraga	5	0	6	0	0
Barry	19	13	22	18	19
Bay	27	10	11	12	9
Benzie	6	2	4	7	4
Berrien	24	32	35	25	28
Branch	9	13	2	6	8
Calhoun	10	18	26	11	10
Cass	9	0	4	7	3
Charlevoix	11	9	7	10	4
Cheboygan	6	9	12	9	11
Chippewa	7	14	8	8	7
Clare	8	4	5	3	8
Clinton	21	11	21	28	18
Crawford	2	1	2	0	1
Delta	5	4	5	5	6
Dickinson	9	9	3	11	8
Eaton	22	25	21	32	26
Emmet	8	5	3	6	11
Genesee	61	43	43	49	35
Gladwin	3	7	3	3	3
Gogebic	1	1	0	1	0
Grand Traverse	8	15	18	20	19
Gratiot	8	11	9	13	16
Hillsdale	5	5	10	4	2
Houghton	2	3	5	6	2
Huron	6	4	7	12	11
Ingham	20	25	28	23	17
Ionia	19	18	21	27	36
losco	8	4	6	13	12
Iron	1	1	4	3	3
Isabella	20	22	6	14	14
Jackson	30	27	22	20	15
Kalamazoo	45	28	28	27	26
Kalkaska	1	5	3	2	7
Kent	199	252	248	268	262
Lake	4	11	8	6	5

### First Time in Any College (FTIAC) Student Profile Fall Enrollment by Michigan County

MI County cont.	2014	2015	2016	2017	2018
Lapeer	15	26	14	18	14
Leelanau	3	2	5	2	3
Lenawee	16	21	9	11	8
Livingston	39	15	22	34	35
Luce	0	3	1	0	2
Mackinac	2	3	1	6	5
Macomb	89	72	65	72	55
Manistee	12	6	13	2	12
Marquette	8	8	13	13	6
Mason	6	11	9	13	9
Mecosta	98	89	86	110	94
Menominee	5	1	2	5	0
Midland	20	11	10	18	21
Missaukee	6	6	6	5	8
Monroe	9	7	4	5	5
Montcalm	49	59	44	26	36
Montmorency	1	3	2	1	5
Muskegon	48	70	52	57	76
Newaygo	59	55	41	32	38
Oakland	117	106	100	74	97
Oceana	6	21	20	17	21
Ogemaw	4	6	2	2	3
Ontonagon	0	0	2	1	0
Osceola	38	45	45	28	29
Oscoda	1	3	0	2	1
Otsego	13	8	10	8	6
Ottawa	118	95	128	125	123
Presque Isle	2	5	8	5	4
Roscommon	2	4	12	8	17
Saginaw	24	30	47	32	34
Sanilac	8	12	10	7	9
Schoolcraft	1	1	0	2	2
Shiawassee	17	10	17	11	4
St. Clair	47	33	21	20	25
St. Joseph	5	6	8	10	11
Tuscola	11	10	7	10	12
Van Buren	15	11	11	11	10
Washtenaw	18	24	19	23	17
Wayne	109	175	104	104	133
Wexford	23	18	17	20	33
Total	1,771	1,810	1,700	1,710	1,747

### First Time in Any College (FTIAC) Student Profile Fall Enrollment by Top 20 High Schools and Top 20 Majors

High School	2018
Rockford Senior High School	38
Big Rapids High School	29
Morley-Stanwood High School	27
West Ottawa High School	26
Cadillac Senior High School	23
East Kentwood High School	19
Reed City High School	19
Lowell Senior High School	18
Muskegon High School	18
Hudsonville High School	16
Chippewa Hills High School	15
Zeeland East High School	14
Cedar Springs High School	14
Whitehall Senior High School	14
Tri-County Area High School	14
International High School	14
Thornapple Kellogg School	13
Crossroads Charter Academy	13
Lakeview High School	13
Howell High School	13

Major	2018
General Studies	343
Allied Health Science	188
Criminal Justice	127
Pre-Pharmacy	86
General Business	57
Digital Animation Game Design	56
Pre-Science	55
Marketing	49
Building Construction Tech	44
Mechanical Engineering Tech	40
Business Administration	38
Welding Technology	30
Psychology	29
Biology - Pre-Optometry	29
Architectural Technology	28
Info Security and Intelligence	25
Social Work	25
Digital Media	24
Digital Art and Design	24
Elementary Education	24

### First Time in Any College (FTIAC) Student Profile Fall Enrollment by States and Countries

State	2018
Arizona	1
California	3
Colorado	2
Connecticut	2
Delaware	1
Florida	8
Hawaii	1
Iowa	2
Illinois	40
Indiana	12
Kentucky	1
Massachusetts	1
Maryland	1
Michigan	1,747
Minnesota	3
Missouri	2
Mississippi	1
North Carolina	3
North Dakota	1
New Jersey	2
Ohio	8
Oklahoma	1
Pennsylvania	2
South Carolina	1
Tennessee	1
Texas	5
Virginia	1
Washington	1
Wisconsin	9
West Virginia	1

Country	2018
Brazil	1
Canada	1
China	8
Finland	1
Germany	3
India	2
Japan	1
South Korea	1
Saudi Arabia	1
Spain	1
United Kingdom	1
Vietnam	3

### **Transfer Student Profile**

#### **Fall Enrollment**

Total Transfer										
	2009	2010	2011	2012	2013	2014	2015	2016	2017	2018
Total	1,546	1,725	1,660	1,540	1,572	1,546	1,473	1,391	1,253	1,232

Transfer by Gender										
	2009	2010	2011	2012	2013	2014	2015	2016	2017	2018
Female	793	856	809	755	772	796	701	714	657	655
Male	753	869	851	785	800	750	772	677	596	577

	Transfer by Ethnicity										
	2009	2010	2011	2012	2013	2014	2015	2016	2017	2018	
American Indian/Alsk Nat	19	12	8	11	11	8	11	10	11	3	
Asian	30	20	26	26	20	22	18	26	17	24	
Black	98	118	121	133	145	141	108	108	105	107	
Hispanic	54	60	69	55	64	85	92	71	85	68	
International	12	33	23	42	33	52	36	26	36	29	
Native Hawaiian/Pac Isla	0	2	2	0	2	2	2	2	1	0	
Two or More Races	9	30	35	37	33	41	44	35	52	43	
White	1,197	1,358	1,299	1,199	1,235	1,170	1,150	1,103	931	946	
Unreported	127	92	77	37	29	25	12	10	15	12	

Transfer by Full-Time and Part-Time										
	2009	2010	2011	2012	2013	2014	2015	2016	2017	2018
Full-Time	909	975	953	922	892	871	853	828	745	724
Part-Time	637	750	707	618	680	675	620	563	508	508

Transfer by Campus										
	2009	2010	2011	2012	2013	2014	2015	2016	2017	2018
On	759	819	795	735	731	704	699	706	647	633
Off	518	616	575	523	585	541	509	428	396	392
On-Line	123	152	157	127	145	180	158	155	131	125
Kendall	146	138	133	155	111	121	107	102	79	82

Transfer by Average HSGPA, ACT and SAT										
	2009	2010	2011	2012	2013	2014	2015	2016	2017	2018
HSGPA	28.93	1.76	3.05	3.08	3.04	3.04	3.07	3.12	3.10	3.13
ACT COMP	20.70	20.57	20.24	20.87	20.29	20.50	20.78	20.91	20.85	20.55
SAT Total**									1,030.00	1,048.10
SAT Math**									490	518.30
SAT Read/Write**									540	532.81

<sup>\*\*</sup>Fall 2017 SAT became Michigan's test for high school students.

### Transfer Student Profile Fall Enrollment by Michigan County

MI County	2014	2015	2016	2017	2018
Alcona	1	0	0	1	1
Alger	1	0	0	0	0
Allegan	22	19	18	9	16
Alpena	3	5	10	6	11
Antrim	2	8	3	4	8
Arenac	3	1	3	1	1
Baraga	1	1	0	0	0
Barry	9	8	10	19	7
Bay	33	36	22	30	31
Benzie	0	6	4	4	2
Berrien	29	29	37	36	24
Branch	1	2	0	2	0
Calhoun	11	7	11	11	5
Cass	23	22	14	18	10
Charlevoix	4	4	7	4	3
Cheboygan	5	8	1	2	6
Chippewa	1	4	3	1	2
Clare	5	5	8	6	8
Clinton	22	20	18	14	14
Crawford	3	1	1	2	1
Delta	8	10	4	4	5
Dickinson	3	2	0	1	2
Eaton	23	32	24	15	24
Emmet	7	11	10	5	10
Genesee	54	43	51	44	50
Gladwin	4	5	1	0	3
Gogebic	2	1	0	0	1
Grand Traverse	84	51	57	65	40
Gratiot	9	3	7	6	6
Hillsdale	2	1	3	2	1
Houghton	1	0	2	3	4
Huron	5	1	3	5	3
Ingham	39	55	45	47	51
Ionia	13	12	12	9	5
losco	2	3	1	2	3
Iron	1	1	0	0	0
Isabella	9	4	15	12	5
Jackson	12	8	6	12	11
Kalamazoo	18	21	17	13	16
Kalkaska	5	5	7	5	5
Kent	260	280	212	190	210
Lake	0	4	7	3	1

MI County cont.	2014	2015	2016	2017	2018
Lapeer	16	13	10	10	7
Leelanau	10	9	8	6	8
Lenawee	4	4	5	3	0
Livingston	18	20	15	14	16
Luce	0	1	1	0	0
Mackinac	0	0	0	0	1
Macomb	59	56	50	47	55
Manistee	6	10	19	11	10
Marquette	1	0	2	4	2
Mason	20	16	19	11	15
Mecosta	21	26	38	24	24
Menominee	0	0	0	0	1
Midland	15	19	20	18	14
Missaukee	6	9	1	2	0
Monroe	5	2	2	4	10
Montcalm	24	30	27	19	26
Montmorency	1	2	1	1	1
Muskegon	44	39	33	43	36
Newaygo	24	24	18	21	17
Oakland	55	45	56	33	47
Oceana	16	6	8	7	17
Ogemaw	4	5	3	0	1
Ontonagon	0	0	0	0	1
Osceola	15	9	21	14	7
Oscoda	1	5	0	1	1
Otsego	6	7	3	1	6
Ottawa	54	46	60	43	58
Presque Isle	4	1	2	3	1
Roscommon	5	1	7	2	4
Saginaw	44	42	49	32	28
Sanilac	7	8	7	2	4
Schoolcraft	0	1	1	0	2
Shiawassee	7	5	7	6	7
St. Clair	39	36	30	27	15
St. Joseph	7	5	4	9	4
Tuscola	8	7	8	9	4
Van Buren	14	9	1	14	5
Washtenaw	16	14	10	11	9
Wayne	62	70	64	66	45
Wexford	17	13	11	14	5
Total	1,395	1,354	1,275	1,145	1,120

### Transfer Student Profile Fall Enrollment by Top 20 Majors

Major	2018
Criminal Justice- Generalist	138
Business Administration	107
Allied Health Science	83
Early Childhood Education	40
Nursing	40
General Studies	33
Elementary Education	29
Criminal Justice	29
Pre-Pharmacy	27
Digital Animation Game Design	25
Manufacturing Engineering Tech	23
Building Construction Tech	23
HVACR Eng Tech and Enrgy Mgmt	21
Industrial Technology and Mgmt	21
Long Term Care	20
Accountancy	20
Automotive Engineering Tech	18
Mechanical Engineering Tech	17
Marketing	17
Computer Information Systems	16

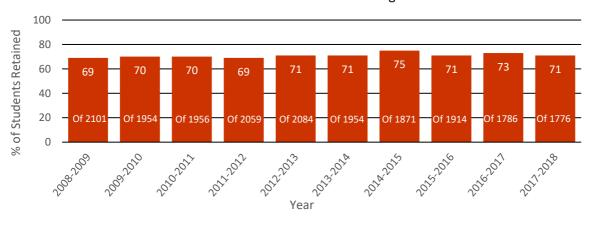
### Transfer Student Profile Fall Enrollment by States and Countries

-	
State	2018
Alaska	1
Arkansas	1
Arizona	1
California	2
Colorado	2
Connecticut	2
Florida	5
Georgia	3
Iowa	2
Illinois	23
Indiana	6
Kentucky	1
Louisiana	1
Massachusetts	1
Maryland	2
Michigan	1,120
Mississippi	1
North Carolina	4
New Hampshire	1
New Jersey	2
New York	3
Ohio	3
Oregon	2
Pennsylvania	3
Rhode Island	1
Texas	2
Virginia	1
Vermont	1
Washington	1
Wisconsin	5

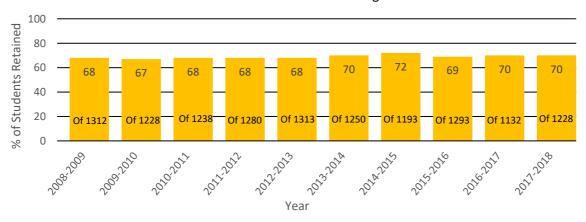
Country	2018
Australia	1
Brazil	1
Canada	1
China	1
France	1
Germany	4
Indonesia	1
India	1
Cote D'Ivoire	1
Japan	5
South Korea	1
Latvia	1
Netherlands	3
Pakistan	1
Saudi Arabia	3
United Kingdom	1
Vietnam	2

### FALL TO FALL FIRST-YEAR RETENTION RATES (Full-Time FTIACS)

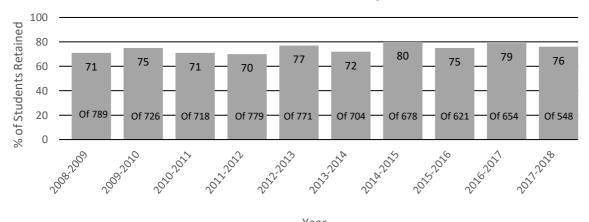
**Total University**Students Enrolled in 2 & 4 Year Programs



**2-Year**Students Enrolled in 2-Year Programs



**4-Year**Students Enrolled in 4-Year Programs



### **GRADUATION RATES**

### Percent of Full-Time FTIAC (First Time in Any College) Students Graduating Within 2 to 6 Years

### All Two and Four Year Degree Programs

Entering	# of	2 Yr	3 Yr	4 Yr	5 Yr	6 Yr
<u>Term</u>	FTIAC's	<b>Grad Rate %</b>	Grad Rate %	Grad Rate %	Grad Rate %	Grad Rate %
2007	2032	7	15	29	43	50
2008	2101	6	13	29	42	49
2009	1954	6	11	26	41	47
2010	1956	6	12	29	42	49
2011	2059	7	12	29	42	50
2012	2084	5	13	32	48	53
2013	1954	4	13	34	48	
2014	1871	5	16	39		
2015	1914	6	19			
2016	1786	6				

### **Two Year Degree Programs**

Entering <u>Term</u>	# of FTIAC's	2 Yr Grad Rate %	3 Yr Grad Rate %	4 Yr Grad Rate %	5 Yr Grad Rate %	6 Yr Grad Rate %
2007	1244	10	20	30	40	47
2008	1312	9	18	30	40	48
2009	1228	8	15	27	39	45
2010	1238	9	17	32	43	50
2011	1280	11	17	32	41	49
2012	1313	7	17	31	44	48
2013	1250	6	16	34	46	
2014	1193	8	22	39		
2015	1293	9	25			
2016	1132	10				

#### **Four Year Degree Programs**

Entering	# of	2 Yr	3 Yr	4 Yr	5 Yr	6 Yr
<u>Term</u>	FTIAC's	<b>Grad Rate %</b>				
2007	788	1	6	27	47	54
2008	789	1	5	26	44	51
2009	726	1	4	24	46	51
2010	718	1	3	24	42	47
2011	779	1	4	26	45	53
2012	771	1	6	34	54	60
2013	704	1	7	33	51	
2014	678	1	6	40		
2015	621	1	6			
2016	654	1				

### PERCENT OF FULL-TIME FTIAC FALL TO FALL RETENTION FALL 2008 - 09 to FALL 2017 - 18

		09-		11-	12-	13-	14-	15-	Fall 16- 17	
FULL-TIME BACHELOR STUDENTS	71%	75%	71%	70%	77%	72%	80%	75%	79%	76%
FULL-TIME ASSOCIATE STUDENTS	68%	67%	68%	68%	68%	70%	72%	69%	70%	69%
TOTAL STUDENTS	69%	70%	70%	69%	71%	71%	75%	71%	73%	71%

### FALL TO SPRING/FALL TO FALL RETENTION FALL 2013 - 2018 COHORTS

All Degree Seeking FTIACS by College

College	Fall 2013 FTIACS	Spring 2014	**************************************	Fall 2014 FTIACS	Spring 201E	Fall 2015	Fall 2015 FTING	Spring 2015	Fall 2016	Fall 2016 Frus	Spring 2017	Fall 2017	* Ret Fall 2017 FTIAGE	Spring 2018	- % Ret Fall 2018 % Ret
ARTS & SCIENCES	408	94%	78%	384	94%	80%	389	94%	79%	323	94%	80%	344	92%	74%
BUSINESS	356	88%	68%	323	89%	69%	313	87%	70%	258	90%	72%	291	86%	68%
ED. & HUMAN SVCS	244	88%	70%	271	89%	69%	269	90%	69%	271	87%	69%	256	88%	68%
ENG. TECHNOLOGY	293	91%	77%	291	90%	78%	300	87%	75%	198	89%	70%	260	87%	80%
HEALTH PROFESSIONS	217	91%	69%	191	91%	80%	182	95%	73%	141	91%	82%	180	91%	76%
KENDALL COLLEGE	192	86%	72%	159	91%	81%	131	87%	73%	301	90%	80%	107	93%	81%
UNIVERSITY COLLEGE	295	80%	57%	307	79%	66%	373	75%	58%	331	89%	73%	379	77%	59%
FSU Total	2,005	87%	70%	1,926	89%	74%	1,957	87%	71%	1,823	89%	73%	1,817	87%	71%

## Full-Time FITIAC (First Time in Any College) 1st-Year to 2nd-Year Progression Rates (% Earning 30 FSU Credit Hours 1st Fall to 2nd Fall)

Fall 2013	Fall 2014	Fall 2015	Fall 2016	Fall 2017	Fall 2018
(Fall 2012 Cohort)	(Fall 2013 Cohort)	(Fall 2014 Cohort)	(Fall 2015 Cohort)	(Fall 2016 Cohort)	(Fall 2017 Cohort)
26.63%	26.78%	28.07%	24.64%	26.79%	25.59%

### Average # of Credits Taken by Full-Time (12+ credits) Students By Class Level Summer 2015 thru Fall 2018

	Summer	Fall	Spring	Summer	Fall	Spring	Summer	Fall	Spring	Summer	Fall
	<u>2015</u>	<u>2015</u>	<u>2016</u>	<u> 2016</u>	<u>2016</u>	<u>2017</u>	<u>2017</u>	<u>2017</u>	<u>2018</u>	<u>2018</u>	<u>2018</u>
Freshman	12.56	13.68	13.78	12.26	13.72	13.82	12.00	13.69	13.81	12.00	13.78
Sophomore	13.05	13.91	13.86	12.64	13.83	13.75	12.33	13.82	13.81	13.15	13.84
Junior	13.65	13.85	13.82	13.26	13.90	13.79	13.46	13.82	13.77	13.65	13.88
Senior	14.04	13.92	13.98	13.69	14.02	13.97	13.61	14.00	13.96	13.73	14.06
Graduate	13.26	13.09	12.9	12.00	13.45	12.97	N/A	13.67	12.77	N/A	13.39
1st Professional	13.97	16.30	16.7	13.93	16.07	16.70	13.94	16.30	15.98	13.68	15.65
Total Avg	13.85	14.01	14.09	13.56	14.03	14.07	13.59	14.02	14.02	13.67	14.03
Undergrad Avg	13.84	13.84	13.87	13.48	13.87	13.85	13.50	13.84	13.85	13.67	13.89

### **TRANSFER IN STUDENTS**

## STUDENTS WHO TRANSFERRED TO FERRIS STATE UNIVERSITY FROM MICHIGAN COMMUNITY COLLEGES & PUBLIC UNIVERSITIES Summer 2017, Fall 2017, Spring 2018

COMMUNITY COLLEGES		<u>UNIVERSITIES</u>					
Alpena Community College	21	Central Michigan University	61				
Bay Mill Community College	2	Eastern Michigan University	20				
Bay De Noc Community College	7	Grand Valley State University	75				
Delta College	142	Lake Superior State University	6				
Glen Oaks Community College	8	Michigan State University	36				
Gogebic Community College	2	Michigan Technological University	10				
Grand Rapids Community College	293	Northern Michigan University	22				
Henry Ford Community College	9	Oakland University	20				
Jackson Community College	21	Saginaw Valley State University	27				
Kalamazoo Valley Community College	32	University of Michigan - Ann Arbor	11				
Kellogg Community College	17	University of Michigan - Dearborn	5				
Kirtland Community College	11	University of Michigan - Flint	10				
Lake Michigan College	30	Wayne State University	17				
Lansing Community College	129	Western Michigan University	29				
Macomb Community College	98						
Mid-Michigan Community College	38						
Monroe County Community College	6						
Montcalm Community College	31						
Mott Community College	84						
Muskegon Community College	71						
North Central Michigan College	24						
Northwestern Michigan College	112						
Oakland Community College	40						
Schoolcraft College	33						
Southwestern Michigan College	61						
St. Clair County Community College	46						
Washtenaw Community College	28						
Wayne County Community College	41						
West Shore Community College	39						
TRANSFERS FROM COMMUNITY COLLEGES	1476	TRANSFERS FROM UNIVERSITIES	349				
TOTAL TRANSFERS FROM MI COMMUNITY COLLEGES & PUBLIC UNIVERSITIES TO FERRIS TOTAL TRANSFERS FROM OTHER THAN MI COMMUNITY COLLEGES & PUBLIC UNIVERSITIES TO FERRIS TOTAL TRANSFERS TO FERRIS							

Source: National Student Clearinghouse

# TRANSFER OUT STUDENTS STUDENTS WHO TRANSFERRED FROM FERRIS STATE UNIVERSITY TO OTHER COLLEGES & UNIVERSITIES PARTICIPATING IN THE NSC DATA SYSTEM Summer 2017, Fall 2017, Spring 2018

COMMUNITY COLLEGES		<u>UNIVERSITIES</u>					
Bay De Noc Community College	3	Adrian College	3				
Delta College	37	Albion College	4				
Glen Oaks Community College	3	Alma College	5				
Grand Rapids Community College	178	Aquinas College	6				
Henry Ford Community College	5	Baker College - Flint	15				
Jackson College	32	Bowling Green State University	3				
Kalamazoo Valley Community College	19	Calvin College	10				
Kellogg Community College	11	Cedarville University	3				
Lake Michigan College	6	Central Michigan University	49				
Lansing Community College	69	Chamberlain College	3				
Macomb Community College	45	Columbia Southern University	4				
Mid Michigan Community College	16	College for Creative Studies	4				
Montcalm Community College	7	College of Dupage	4				
Moraine Valley Community College	3	Concordia University - Ann Arbor	3				
Mott Community College	22	Cornerstone University Undergr	3				
Muskegon Community College	36	DavenPort University	32				
North Central Michigan College	4	Eastern Michigan University	18				
Northwestern Michigan College	25	Grand Valley State University	100				
Oakland Community College	23	Hope College	5				
Savannah College of Art and Design	4	Indiana University - South Bend	5				
Schoolcraft College	8	Michigan State University	83				
Southwestern Michigan College	5	Michigan Technological University	11				
St. Clair County Community College	17	Northern Michigan University	28				
Washtenaw Community College	19	Northwood University	6				
Wayne County Community College	16	Oakland University	26				
West Shore Community College	10	Saginaw Valley State University	22				
		Siena Heights University	3				
		Southern New Hampshire	4				
		University of Detroit Mercy	10				
		University of Michigan	28				
		University of Michigan - Dearborn	5				
		University of Michigan - Flint	15				
		Valparaiso University	3				
		Walden University	3				
		Wayne State University	26				
		Western Michigan University	38				
TOTAL TRANSFERS TO INSTITUTIONS (THREE	OR MORE TRANS	SFERS ENROLLED) - LISTED ABOVE	132				
TOTAL TRANSFERS TO INSTITUTIONS (LESS TI		•	1213				
TOTAL TRANSFERS FROM FERRIS STATE							

Source: National Student Clearinghouse

### ENROLLMENT SUMMARY OF STUDENTS BY AGE FALL 2018

#### **Full-Time Students**

	<u>Under</u>	<u>Undergraduate</u>		<u>duate</u>	First Pro	ofessional .	<u>Doctorate</u>	
Age	Men	Women	Men	Women	Men	Women	Men	Women
Under 18	60	152	0	0	0	0	0	0
18-19	1,368	1,623	0	0	0	0	0	0
20-21	1,370	1,393	0	3	36	54	0	0
22-24	879	629	12	37	178	235	0	0
25-29	239	144	14	24	91	84	0	1
30-34	57	51	5	14	16	7	5	5
35-39	23	26	1	10	4	0	11	16
40-49	13	35	4	4	0	0	16	28
50-64	6	11	2	5	0	0	8	27
65 & Over	0	0	0	0	0	0	0	2
Unknown	0	0	0	0	0	0	0	0
Total	4,015	4,064	38	97	325	380	40	79

#### **Part-Time Students**

	<u>Under</u>	graduate	<u>Gra</u>	<u>duate</u>	First Pro	ofessional	Doc	torate
Age	Men	Women	Men	Women	Men	Women	Men	Women
Under 18	209	537	0	0	0	0	0	0
18-19	86	88	0	0	0	0	0	0
20-21	176	233	1	3	0	0	0	0
22-24	398	381	13	26	5	3	0	0
25-29	286	302	25	54	4	6	0	0
30-34	163	186	19	61	0	1	0	0
35-39	102	181	18	45	0	0	0	0
40-49	118	194	16	54	0	0	1	0
50-64	49	112	11	38	0	0	0	1
65 & over	2	3	0	1	0	0	0	0
Unknown	0	0	0	0	0	0	0	0
Total	1,589	2,217	103	282	9	10	1	1

#### **Average Age**

	<u>Full-Time</u>	Part-Time
Undergraduate Degree Seeking	21	29
Undergraduate Non-Degree Seeking	25	18
Graduate	29	36
First Professional	24	25
Doctorate	45	46
All Students	21	28

Source: Office of Institutional Research & Testing

94

Ferris State University

### STUDENT CREDIT HOURS BY COLLEGE

College	Fall 2014	Fall 2015	Fall 2016	Fall 2017	Fall 2018
Arts & Sciences	59,866	59,880	58,025	57,004	55,818
On-Campus	54,550	53,951	52,043	51,455	49,711
Off-Campus	1,732	1,627	1,560	1,560	1,162
Internet	3,584	4,302	4,422	3,989	4,945
Business	26,101	26,579	25,579	24,029	22,370
On-Campus	20,374	20,210	19,132	18,095	16,634
Off-Campus	2,157	2,190	1,959	1,707	1,230
Internet	3,570	4,179	4,488	4,227	4,506
Education & Human Services	15,074	15,128	13,921	14,084	14,017
On-Campus	6,968	7,140	7,132	7,363	8,111
Off-Campus	7,741	7,641	6,499	6,452	5,743
Internet	365	347	290	269	163
Engineering Technology	17,826	18,709	18,522	18,427	18,438
On-Campus	16,473	17,055	17,086	16,638	16,391
Off-Campus	864	1,109	876	1,043	1,243
Internet	489	545	560	746	804
Health Professions	16,309	15,646	15,243	14,438	12,612
On-Campus	9,250	8,881	8,665	8,139	6,602
Off-Campus	1,163	879	845	635	511
Internet	5,896	5,886	5,733	5,664	5,499
Kendall College Of Art & Design	15,169	14,069	12,833	11,368	10,548
Kendall	15,169	14,069	12,833	11,368	10,548
Michigan College Of Optometry	2,420	2,456	2,332	2,326	2,330
On-Campus	2,383	2,422	2,297	2,289	2,294
Off-Campus	0	0	0	0	0
Internet	37	34	35	37	36
Pharmacy	8,905	9,346	9,012	8,811	8,447
On-Campus	8,905	9,346	9,012	8,811	8,447
Internet	0	0	0	0	0
Professional & Technological Studies	943	955	865	875	944
On-Campus	483	478	194	153	105
Off-Campus	460	477	671	722	839
University College	3,841	3,919	3,721	3,680	3,464
On-Campus	3,541	3,439	3,223	3,101	3,042
Off-Campus	0	15	220	346	183
Internet	300	465	278	233	239
University Total	166,453	166,686	160,053	155,042	148,988
On-Campus	122,926	122,921	118,784	116,044	111,337
Off-Campus	14,117	13,938	12,630	12,465	10,911
Internet	14,241	15,758	15,806	15,165	16,192
Kendall	15,169	14,069	12,833	11,368	10,548

Note: SCH based on course section

#### **NCAA Graduation Rates**

#### Federal Graduation Rate (FGR)

Cohort Year	<u>2006/07</u>	<u>2007/08</u>	<u>2008/09</u>	<u>2009/10</u>	<u>2010/11</u>	<u>2011/12</u>
Federal Graduation Rate (FGR)	57%	45%	64%	49%	46%	55%

Federal Graduation Rate (FGR): Federally mandated calculation for all schools that offer athletic scholarships. Counts all transfers as academic failures, so essentially measures the percentage of students who complete a BA/BS from their initial school within six years.

#### **DI Graduation Success Rate (GSR)**

Cohort Year	<u>2006</u>	<u>2007</u>	<u>2008</u>	<u>2009</u>	<u>2010</u>	<u>2011</u>
DI Graduation Success Rate (GSR)	80%	86%	92%	100%	100%	N/A

Graduation Success Rate (GSR): Division I rate that accounts for transfers in/out. Also tracks graduation over six years. In addition to accounting for likely transfers in/out, the GSR also includes mid-year enrollees and non-scholarship athletes at Division I schools that do not offer athletics scholarships.

#### **DII Graduation Success Rate (ASR)**

Cohort Year	2006/07	2007/08	2008/09	2009/10	<u>2010/11</u>	2011/12
DII Academic Success Rate (ASR)	68%	65%	63%	61%	58%	62%

Academic Success Rate (ASR): The Division II Academic Succes Rate (ASR) is calculated in much the same way as the Division I GSR. The primary difference is: The ASR includes all non-scholarship freshmen ("walk-ons"), whether or not the school or squad offers aid does not matter, and as a result, the ASR counts about 50% more student-athletes than the federal graduation rate.

Source: NCAA.org, Registrar's Office

## **DEGREES**

### **DEGREES CONFERRED BY PROGRAM**

ACADEMIC YEAR (SUMMER, FALL, SPRING SEMESTERS)

			2045	16				2016	17					2047	10	
ARTS & SCIENCES	CERT	AS	2015 BA	-16 BS	MA	CERT	AS	2016- BA	17 BS	MA	CE	RT /	AS	2017-1 BA	L8 BS	MA
BIOLOGY	CLKI	AJ	DA	- 53	IVIA	CLKI	AJ	DA	D3	IVIA	CL	KI /	13	אט	טט	IVIA
Biology	1		1	31	I		I	0	28			1	0	23		
				7		-		-	8			+	$\dashv$	13		
Biology - Environmental				6					10		Н	+	$\dashv$	3		
Biology - Forensic											Н	+	$\dashv$			
Biology - Pre-Dentistry				5					1				$\dashv$	3		
Biology - Pre-Medicine				13					15		╢┈	+	$\dashv$	9		
Biology - Pre-Optometry	-			10					16		Ш	_	$\dashv$	8		
Biology - Pre-Pharmacy				14			-		21		╙	-	$\dashv$	32		-
Biology - Pre-Phys Therapy				8					3		ш	_	_	6		
Biology - Pre-Veterinary				2					3		ш	4	_	2		
Biotechnology				8					12		I —		_	7		
Pre-Science		49					41					_	26			
TOTAL	0	49	1	104	0	0	41	0	117	0		)   2	26	106	0	0
COLLEGE OF ARTS & SCIENCES																
		I		62	I		1	I	56			1	$\neg$	77		$\overline{}$
Integrative Studies	0	0	0	62 62	0		0	0	<b>56</b>	0		+	0	77	0	0
TOTAL	0	0	U	62	0	U	0	U	56	U	,	<u>,                                    </u>	U	//	U	0
*ENGLISH, LITERATURE, & WORLD LANGUAGES																
Journalism												2				
Liberal Arts													5			
TOTAL	0	0	0	0	0	0	0	0	0	0		2	5	0	0	0
_						_					_					
HUMANITIES		_					_			1						
Applied Speech Communication		3		17			1		10		╙	_	2		13	
Communication			1					2						0		
History			7					3			╙			4		
Public Advocacy						1										
Sports Communication								9			نااا	1			8	
TOTAL	0	3	8	17	0	1	1	14	10	0	:	1	2	4	21	0
LANGUAGES & LITERATURE																
	1	l	I		l	1	I	1			$\vdash$	<u> </u>	$\neg$			
Creative Writing			1		1	<u> </u>		6			<b>Ⅲ</b> —'	<del>'</del>	$\dashv$	_		
English	1		4			$\vdash$		0			I –	+	$\dashv$	5		
Journalism	1				1	2					Ш-	)	$\dashv$			
Journalism and Technical Communication		4.6		4	1		4.0		2		╙		_		3	
Liberal Arts		16					12				ш		12		_	
Spanish for the Professions											ш	4	_		4	
Technical & Professional Communication				4					3				_		4	
Technical Writing											_	2				
TOTAL	1	16	4	8	0	3	12	6	5	0		2   1	L2	5	11	0
MATHEMATICS																
Actuarial Science				4					2				$\neg$		5	
Applied Mathematics	+	1		5			1		4			+	$\dashv$		6	<b> </b>
	+			3	1		1	<del>                                     </del>	3			+	$\dashv$		0	
Applied Mathematics Actuarial Science	+	1			1		1	<del>                                     </del>	_			+	$\dashv$			
Applied Mathematics Computer Science	+_			5			1	<u> </u>	2			+	$\dashv$		3	<del></del>
Computer Science	1	_	_	4-	_	1	+_	<del>  _</del>	44	_		4	ᅴ		4.5	_
TOTAL	1	0	0	17	0	1	0	0	11	0	-	1	0	0	14	0
PHYSICAL SCIENCES																
Biochemistry													$\neg$	3	1	
Chemistry	1		8				1	3				$\dashv$	$\dashv$	6		
Industrial Chemistry	+		Ť				1	Ť	1			$\dashv$	$\dashv$	-	4	
Industrial Chemistry Technology		6					8		_			$\dashv$	8		7	
Natural Science	+		<b> </b>		1		1						1			<del>                                     </del>
	+						13	<del>                                     </del>					1 39			
Pre-Pharmacy TOTAL	^	6	8	0	_	0	21	3	1	^			18	9	5	0
TOTAL	0	ס	_ 0	U	0	U		3	1	0		<u>,                                    </u>	ю	9	כ	U

### **DEGREES CONFERRED BY PROGRAM**

ACADEMIC YEAR (SUMMER, FALL, SPRING SEMESTERS)

		2015-16					2016-17					1	2017-18					
ARTS & SCIENCES	CERT	AS	BA	BS	MA		CERT	AS	BA	BS	MA	l	CERT	AS	BA	BS	MA	
**SOCIAL & BEHAVIORAL SCIENCES																		
Political Science				3						6		1				3		
Psychology				28		1		4		30		1		8	1	36		
Sociology			3			1			3			1			4			
TOTAL	0	0	3	31	0	1	0	4	3	36	0	1	0	8	5	39	0	
***SOCIAL WORK																		
Social Work				69	19			8	0	70	29			8		59	37	
TOTAL	0	0	0	69	19		0	8	0	70	29		0	8	0	59	37	
_																		
COLLEGE TOTAL	2	74	24	308	19		5	87	26	306	29		9	109	206	149	37	

<sup>\*</sup>Prior 2017 Languages & Literature

<sup>\*\*</sup>Prior 2017 Social Sciences

<sup>\*\*\*</sup>Social Work changed departments from Social Science to Social Work in 2016

### **DEGREES CONFERRED BY PROGRAM**

ACADEMIC YEAR (SUMMER, FALL, SPRING SEMESTERS)

										2017.12					
	_		5-16					6-17		2017-18					
BUSINESS	CERT	AS	BS	MS	L	CERT	AS	BS	MS	CER	т А:	<u> </u>	BS	MS	
ACCOUNTING, FINANCE, INFO SYSTEMS											_				
Accountancy		8	48		l		4	51			7		28		
Accountancy/Computer Information Systems			2					2					1		
Accountancy/Finance			3					3					5		
Accountancy/Prof Directed			1					0					0		
Accountancy/Public Accounting			1					0					0		
Advanced Studies in Business Intel. & Info.	3					0				2					
Advanced Studies in Business Intelligence	17					24				4					
Advanced Studies in Project Management	37					41				10					
Computer Information Systems		2	31		1		2	18			5		26		
Computer Information Technology			6		ĺ			18					13		
Finance			10		1			15					13		
Homeland Security - Dig. Security & Forensics	3				İ	2				1	1				
Information Security Intelligence			33	64	İ			30	60		1		34	11	
Project Management	3				i	2				3		1			
TOTAL	63	10	135	64	i	69	6	137	60	20	13	<del>,</del>	120	11	
707.12	- 00			•		05									
MANAGEMENT															
Advanced Studies in Design & Innovation	11				i	12				6		Т			
Advanced Studies in Incident Response	19				i	21				5	+				
Advanced Studies in Mgmt Tools & Techniques	16				ł	11				8	+	+			
Advanced Studies in Performance Metrics	10				ł	1				4	+	$\dashv$			
BUAD w/Professional Tracks			49		ł	Ė		65		H	+	$\dashv$	69		
Business Administration	+		118		ł			137			+	$\dashv$	155		
Business Administration - Aviation			4		ł			2	-	_	+	+	2		
			9		ł			7		-	+		9		
Business Admin Legal Studies Business Administration - Maritime			7		ł			5		-	+		2		
	1		<u> </u>		ł	2				2	+	-			
Event Managemnet	1				ł	3				9	+	+			
Fleet Management	1	13			ł	3	22			9	2	. +			
General Business	17	13	7		ł	17	22			1 22	<del>  2</del> .	L	20		
Human Resource Management	17		7		ł	17		8		22	+	+	20		
International Business	1				ł	3				7	+-	+			
Leadership and Supervision	35				ļ	38				28	+	4			
Lean Systems	2				ļ	1	_			2	+	_			
Legal Studies		13			ļ		8				13	3			
Manufacturing Operations	2				ļ	0				2		_			
Masters of Business Administration				30					28			$\dashv$		28	
Operations and Supply Management			7					7	igsqcut		4_		11		
Real Estate	4					1				0		4			
Risk Management & Insurance			3					4		4		$\perp$	6		
Small Business Management	5					2				7		$\perp$			
Spa Management						1				0					
Supervision	2					0				0		T			

116 26 204 30

TOTAL

113 30 235 28

106 34 274 28

**ACADEMIC YEAR (SUMMER, FALL, SPRING SEMESTERS)** 

		201	5-16		Ī		201	6-17		П		201	7-18	
BUSINESS	CERT	AS	BS	MS		CERT	AS	BS	MS	Ш	CERT	AS	BS	MS
MARKETING										П				$\neg$
Advertising/Integrated Marketing Communication			15			1		15		İ			19	
Business Data Analytics			3					2					8	
Business to Business Marketing	4					4					7			
Data Mining						5					2			
Digital Marketing	2					2					8			
Direct Marketing	5					10					4			
E-Commerce Marketing	3					0					0			
Graphic Communication		4					8					2		
Graphic Design		23	12				31	12				7	12	
Graphic Media Management			7					12					2	
Healthcare Marketing								2					1	
Integrated Marketing Techniques						1					0			
Marketing		12	58			1	23	50			0	20	34	
Marketing/Sales	1					6					3			
Public Relations	1		12			0		15			0		15	
Retailing	2					0					0			
TOTAL	18	39	107	0		30	62	108	0		24	29	91	0
Catering Management Club Management Culinary Management Dietary and Food Service Management Hospitatlity Management	1 4 1	2				2 2	3	5			3 0 6	3	17	
Hotel Management			15					10		<b>!</b> ├	1		3	
Hotel, Restaurant, & Food Industry Management			11					12		<b>!</b> ├			9	
Music Industry Management			31					33		<b>!</b>		_	30	
Nutrition/Food Service Management										<b>!</b> ├		2		<b>-</b>
PGA Golf Management			34					43		Į Į.			37	
Professional Brew Management										Į Į.		4		
Professional Tennis Management			6					15		-			7	
Resort Management			12					20		-			5	
Restaurant & Food Industry Management	2	17				5	12				3	12		
Ski Resort Management	$\downarrow$					igwdown				ļ	1			
Special Event & Meeting Planning	2					2					0			
TOTAL	10	19	109	0		12	15	138	0		14	21	108	0
COLLEGE TOTAL	207	94	555	94		224	113	618	88		164	97	593	39

ACADEMIC YEAR (SUMMER, FALL, SPRING SEMESTERS)

		201	5-16		Ī		201	6-17				201	7-18	
EDUCATION & HUMAN SERVICES	CERT	AS	BS	MS	П	CERT	AS	BS	MS	CEI	₹T	AS	BS	MS
CRIMINAL JUSTICE					П									
Criminal Justice					1							18		
Criminal Justice - Corrections			21		1			20					10	
Criminal Justice - Generalist			314		1			302					268	
Criminal Justice - Law Enforcement			45		1			41			T		32	
Criminal Justice Administration				17	1				33		1			17
Pre-Criminal Justice		70			1		108				T	53		
TOTAL	0	70	380	17	1	0	108	363	33		_	71	310	17
RECREATION, LEISURE SVCS, & WELLNESS														
Recreation Leadership & Management			3		1			0					0	
TOTAL	0	0	3	0	1	0	0	0	0			0	0	0
					_						!			
SCHOOL OF DIGITAL MEDIA														
Digital Animation/Game Design			18		1			14					28	
Digital Media Software Engineering			1		1			3			$\top$		3	
Pre-Digital Media		1	_		1		5				$\top$	4		
Television & Digital Media Production		_	17		1			13			+	_	16	
TOTAL	0	1	36	0	1	0	5	30	0		+	4	47	0
TOTAL			30					30	Ū			_	77	
SCHOOL OF EDUCATION														
Biology Education			2		1			1					5	
Career & Technical Education - Admin			_	1	1			_	1		$\top$			0
Career & Technical Education - Instructor				4	1				5		$^{+}$			2
Career & Technical Education - Post Sec Admin				2	1				1		+			5
Career & Technical Education - Train Dev				2	1				1		+			0
Chemistry Education			1		1			0			+		2	
Curriculum & Instruction			_	3	1				0		+			0
Curriculum & Instruction - Special Needs Ed				11	1				7					7
·				12	1				7		-			3
Curriculum & Instruction - Subject Area		12	26	12	ł		1.0	20	/		+	11	21	
Early Childhood Education		13	26		1		16	28		-	-	11	31 0	
Early Childhood Lead Teacher				4	ł			2	0	-	-		U	4
Educational Leadership				1	ł			4.4	8	-	-		- 11	4
Elementary Education			50		1			44		-	+		41	
English Education			4		1			4		-	-		3	
History Education			2		1			0			+		1	
Mathematics Education			4		-			4			+		5	
Political Science Education											+		1	
Pre-Teaching Elementary		1					1			-	+	1		
Pre-Teaching Secondary		4					4			<u> </u>	+	5		
Pro-Mo-TEd Technical Education			3		Į			2		<u> </u>	+		3	
Social Studies & Elementary Education			3					1			+		0	
Social Studies Education			9					6			$\perp$		3	
Technical Education			1					0			$\perp$		0	
Total Quality Management in Education														
TOTAL	0	18	105	36		0	21	92	30	0		17	95	21
COLLEGE TOTAL	0	89	524	53		0	134	485	63	0		92	452	38

ACADEMIC YEAR (SUMMER, FALL, SPRING SEMESTERS)

		201	5-16		1		201	6-17			2	017-18	3	
ENGINEERING TECHNOLOGY	CERT	AS	BS	MS	L	CERT	AS	BS	MS	CER				MS
ARCHITECTURAL TECH & FACILITIES MGMT														
Architectural Technology		19			1		21				32	2		
Architecture & Sustainability			17		1			3				14	4	
Facility Management	7		13		1	4		16		4		1	1	
TOTAL	7	19	30	0	1	4	21	19	0	4	32	_	$\rightarrow$	0
	•										-			
AUTOMOTIVE														
Automotive & Heavy Equipment Management			1		1			0				0		
Automotive Engineering Technology			44		1			50				4	6	
Automotive Management			15		1			24				18	3	
Automotive Management (2+2)			1		1			0				0		
Automotive Service Technology		14			1		2				1:			
Performance Machining	3				1	5				3				
Performance Motorsports	43				1	41				47				
TOTAL	46	14	61	0	1	46	2	74	0	50	1:	. 64	4	0
												•		
CONSTRUCTION TECHNOLOGY & MGMT														
Advanced Construction Management					1									
Building Construction Technology		29			1		52				44			
Civil Engineering Technology		8			1		12				17	7		
Construction Mgt/Commercial-Industrial			3		1			0				0		
Construction Management			44		1			51				5:	1	
TOTAL	0	37	47	0		0	64	51	0	0	6:	. 5:	ı	0
ELECTRONICS/CNS														
Computer Networks & Systems			8					9				4		
Electrical/Electronics Engineering Technology			21					16				20	)	
Industrial Electronics Technology		12					15				8			
TOTAL	0	12	29	0		0	15	25	0	0	8	24	4	0
	•													
ENERGY SYSTEMS ENGINEERING														
Energy Systems Engineering			4					4				1		
TOTAL	0	0	4	0		0	0	4	0	0	0	1		0
HEAVY EQUIPMENT														
Electrical Power Generation	4					6				3				
Heavy Equipment Service Engineering Tech			13					17				20	)	
Heavy Equipment Technology		29					28				3:			
TOTAL	4	29	13	0		6	28	17	0	3	3:	. 20	)	0
HVACR														
HVACR Eng Tech and Energy Mgmt			28					30				40	)	
HVACR Engineering Technology			9					1				C		
HVACR Technology		24					29				28	_	_	
TOTAL	0	24	37	0		0	29	31	0	0	28	4	)	0

ACADEMIC YEAR (SUMMER, FALL, SPRING SEMESTERS)

		201	5-16			201	6-17			201	17-18	
ENGINEERING TECHNOLOGY	CERT	AS	BS	MS	CERT	AS	BS	MS	CER	T AS	BS	MS
MANUFACTURING ENGINEERING TECH												
Basic CNC Prog & Machine Operations	32				46				37			
Industrial Practices	5				8				10			
Industrial Technology and Management			26				26				28	
Manufacturing Engineering Technology			32				23			1	48	
Manufacturing Technology		13				28				18		
Product Design	8				7				8			
Quality Engineering Technology			1				0			1	0	
Quality Leadership					1				1			
Quality Technology	72				71				86			
TOTAL	117	13	59	0	133	28	49	0	142	18	76	0
MECHANICAL DESIGN				<u> </u>								
CAD Drafting & Tool Design Technology		9				23				7	Τ	
Mechanical Engineering Technology		45	32			52	33			33	45	
Product Design Engineering Technology			16				21			1	18	
TOTAL	0	54	48	0	0	75	54	0	0	40	63	0
PLASTICS & RUBBER												
			31		_		49			<b>T</b>	49	T
Plastics Engineering Technology Plastics Technology			31	-	_	1	43			0	43	
Plastics/Polymer Engineering Technology	+	67		-	_	56				51	+	
Rubber Engineering Technology	+	- 07	3	-	_	30	3			+ 51	2	
TOTAL	0	67	34	0	0	57	52	0	0	51	51	0
PRINTING & IMAGING TECHNOLOGY MGMT												
Printing & Digital Graphic Imaging Technology		1			_	0				0		
TOTAL	0	1	0	0	0	0	0	0	0	0	0	0
SURVEYING												-
Geographic Information Systems	3				0				1			
Positioning for Hydrographic Surveying	2				2				0	1		
Surveying Engineering			12				13				19	
Surveying Technology		7				19				18		
TOTAL	5	7	12	0	2	19	13	0	1	18	19	0
WELDING ENGINEERING TECHNOLOGY												
Welding Engineering Technology			37	$\Box$			33			1	45	Г
Welding Technology		44		$\vdash \vdash \vdash$		41	<u> </u>			39	ᢡ	
TOTAL	0	44	37	0	0	41	33	0	0	39	45	0
COLLEGE TOTAL	179	318	407	0	191	382	426	0	200	337	478	0

ACADEMIC YEAR (SUMMER, FALL, SPRING SEMESTERS)

		2	015-1	.6				2	016-1	.7			2	017-1	.8	
HEALTH PROFESSIONS	CERT	AAS	BS	BSN	MS	Ш	CERT	AAS	BS	BSN	MS	CERT	AAS	BS	BSN	MS
CLINICAL LAB, RESP CARE & HEALTH ADM.	_					П										
Cancer Information Management												2				
Gerontology	53						48					52				
Health Care Systems Administration			85						79					71		
Health Information Management			17						27					24		
Health Information Technology		42						30					31			
Lean Healthcare							1					2				
Long Term Care							18					29				
Master of Healthcare Administration																1
Medical Laboratory Science			20						22					18		
Medical Laboratory Technology		1						3					5			
Molecular Diagnostics			13						4					5		
Public Health									1					12		3
Respiratory Care		24						16					32			
TOTAL	53	67	135	0	0		67	49	133	0	0	85	68	130	0	4
DENTAL HYGIENE & MEDICAL IMAGING												_				
Allied Health Science		2	55					18	55			_	33	73		
Dental Hygiene		39	16					37	12			_	39	19		
Diagnostic Medical Sonography		19						19				_	17			
Nuclear Medicine Technology			37						36			_		14		
Radiography		39						42				_	39			
TOTAL	0	99	108	0	0		0	116	103	0	0	0	128	106	0	0
												_				
SCHOOL OF NURSING												_				
Master of Science in Nursing					27						25	_				22
Nursing*			184							156					0	
Nursing Education							2					5				
Nursing Accelerated Track			20						1					0		
Nursing- B.S.N.				66						54					261	
TOTAL	0	0	204	66	27		2	0	1	210	25	5	0	0	261	22
COLLEGE TOTAL	53	166	447	66	27		69	165	237	210	25	90	196	236	261	26

<sup>\*</sup>Nursing is counted with Nursing-B.S.N. as of 2017-18.

ACADEMIC YEAR (SUMMER, FALL, SPRING SEMESTERS)

		201	5-16			201	6-17				201	7-18	
KENDALL	CERT	BS	BFA	MFA	CERT	BS	BFA	MFA	П	CERT	BS	BFA	MFA
DESIGN STUDIES													
Colaborative Design			6				8					9	
Digital Media			28				24					31	
Visual and Critical Studies								1					3
Master of Architecture								8					6
Furniture Design			4				6					5	
Graphic Design			66				42					40	
Illustration			43				35					29	
Industrial Design			24				14					20	
Interior Design			26				20					13	
Masters of Arts in Design				15				0					1
Medical Illustration			9				16					8	
Metals/Jewelry Design			5				3					4	
TOTAL	0	0	211	15	0	0	168	9		0	0	159	10
FINE ARTS/FOUNDATION													
Art Education			5				8					5	
Drawing			7				10					5	
Drawing with Printmaking Focus			1				0					0	
Fashion Studies			8				13					5	
Fine Arts Drawing				2				3					2
Fine Arts Painting				7				3					3
Fine Arts Photography													1
Fine Arts Printmaking				3				2					1
Painting			3				3					5	
Photography			11				25					10	
Printmaking			5				6					3	
Sculpture/Functional Art			4				3					6	
TOTAL	0	0	44	12	0	0	68	8		0	0	39	7
LIBERAL ARTS/SCIENCE/ART HISTORY													
Art History			1			0					0		
Art History Academic Option			2			2					2		
Art History Studio Option			3			4					0		
Master of Art Education				1				1					1
TOTAL	0	0	6	1	0	6	0	1		0	2	0	1
COLLEGE TOTAL	0	0	261	28	0	6	236	18		0	2	198	18

ACADEMIC YEAR (SUMMER, FALL, SPRING SEMESTERS)

		201	5-16			201	6-17			201	7-18	
MICHIGAN COLLEGE OF OPTOMETRY	CERT	AS	BS	OD	CERT	AS	BS	OD	CERT	AS	BS	OD
Optometry				35				35				36
Vision Science			8				7				5	
	-	•	•									
COLLEGE TOTAL	0	0	8	35	0	0	7	35	0	0	5	36

		201	5-16	-	] [		201	6-17	-		201	7-18	
PHARMACY	CERT	AS	BS	Pharm D	Ш	CERT	AS	BS	Pharm D	CERT	AS	BS	Pharm D
Pharmacy				147					147				126
COLLEGE TOTAL	0	0	0	147		0	0	0	147	0	0	0	126

		201	5-16			201	6-17			201	7-18	
PROFESSIONAL & TECHNOLOGICAL STUDIES	CERT	AS	BS	EDD	CERT	AS	BS	EDD	CERT	AS	BS	EDD
Community College Leadership				16				16				16
TOTAL	0	0	0	16	0	0	0	16	0	0	0	16
COLLEGE TOTAL	0	0	0	16	0	0	0	16	0	0	0	16

		201	5-16			201	6-17		'		201	7-18	
UNIVERSITY COLLEGE	CERT	AS	BS	EDD	CERT	AS	BS	EDD		CERT	AS	BS	EDD
Developmental Program & Curriculum													
General Studies											8		
COLLEGE TOTAL	0	0	0	0	0	0	0	0		0	8	0	0

#### **DEGREES CONFERRED AT FERRIS STATE UNIVERSITY**

ACADEMIC YEAR (SUMMER, FALL, SPRING SEMESTERS)

	<u>CERTIFICATE</u>	ASSOCIATE	BACHELOR	MASTER	PROFESSIONAL PRACTICE	<u>Doctorate</u>	TOTAL
1998 - 1999	96	839	1,140	83	41		2,199
1999 - 2000	130	821	1,186	81	44		2,262
2000 - 2001	100	722	1,217	116	52		2,207
2001 - 2002	157	764	1,325	152	45		2,443
2002 - 2003	247	808	1,312	168	58		2,593
2003 - 2004	217	830	1,410	148	121		2,726
2004 - 2005	245	843	1,403	158	149		2,798
2005 - 2006	259	905	1,615	134	147		3,060
2006 - 2007	327	873	1,639	169	154		3,162
2007 - 2008	264	861	1,839	137	158		3,259
2008 - 2009	292	794	1,952	197	176		3,411
2009 - 2010	283	787	2,004	156	177		3,407
2010 - 2011	247	718	2,199	165	178		3,507
2011 - 2012	298	819	2,310	149	185		3,761
2012 - 2013	249	790	2,359	127	150	5	3,680
2013 - 2014	288	683	2,412	164	178	8	3,733
2014 - 2015	370	695	2404	144	163	24	3800
2015 - 2016	441	741	2,600	221	182	11	4,196
2016 - 2017	489	881	2,557	223	182	16	4,348
2017 - 2018	462	839	2,581	158	162	16	4,218

#### APPROVED PROGRAM MAJORS

 $\ensuremath{^*}$  exception for programs with concentration that were built as an individual degree

#### **COLLEGE OF ARTS AND SCIENCES**

Department	Program	Degree
Arts & Sciences Dean's Office	Integrative Studies	AA
Arts & Sciences Dean's Office	Integrative Studies	BS
Biological Sciences	Biology	BS
Biological Sciences	*Biology/Environmental Biology	BS
Biological Sciences	*Biology/Forensic Biology	BS
Biological Sciences	*Biology/Pre-Dentistry	BS
Biological Sciences	*Biology/Pre-Medicine	BS
Biological Sciences	*Biology/Pre-Optometry	BS
Biological Sciences	*Biology/Pre-Pharmacy	BS
Biological Sciences	*Biology/Pre-Physical Therapy	BS
Biological Sciences	*Biology/Pre-Veterinary Medicine	BS
Biological Sciences	Biotechnology	BS
Biological Sciences	Pre-Science	AS
Biological Sciences/Physical Sciences	Natural Science	AS
English, Literature, and World Languages	English	ВА
English, Literature, and World Languages	Journalism & Technical Communication	BS
English, Literature, and World Languages	Liberal Arts	AA
English, Literature, and World Languages	Pre-Technical Communication	AA
English, Literature, and World Languages	Spanish for the Professions	BS
English, Literature, and World Languages	Technical & Professional Communication	BS
Humanities	Applied Speech Communication	AA
Humanities	Applied Speech Communication	BS
Humanities	History	ВА
Humanities	Sports Communication	BS
Mathematics	Actuarial Science	BS
Mathematics	Applied Mathematics	BS
Mathematics	Applied Mathematics/Computer Science	BS
Mathematics	Pre-Engineering	AS
Physical Sciences	Biochemistry	ВА
Physical Sciences	Biochemistry	BS
Physical Sciences	Chemistry	ВА
Physical Sciences	Chemistry/Pre-Pharmacy	ВА
Physical Sciences	Industrial Chemistry	BS
Physical Sciences	Industrial Chemistry Technology	AAS
Physical Sciences	Pre-Pharmacy	AS
Social and Behavioral Sciences	Political Sciences	BS
Social and Behavioral Sciences	Psychology	AA
Social and Behavioral Sciences	Psychology	BS
Social and Behavioral Sciences	Sociology	ВА
Social Work	Social Work	AA
Social Work	Social Work	BSW
Social Work	Social Work	MSW

#### APPROVED PROGRAM MAJORS

 $\ensuremath{^*}$  exception for programs with concentration that were built as an individual degree

#### **COLLEGE OF BUSINESS**

Department	Program	Degree
Accountancy, Finance, & Information Systems	Accountancy	AAS
Accountancy, Finance, & Information Systems	Accountancy	BS
Accountancy, Finance, & Information Systems	Accountancy/Computer Information Systems	BS
Accountancy, Finance, & Information Systems	*Accountancy/Finance	BS
Accountancy, Finance, & Information Systems	Computer Information Systems	AAS
Accountancy, Finance, & Information Systems	Computer Information Systems	BS
Accountancy, Finance, & Information Systems	Computer Information Technology	BS
Accountancy, Finance, & Information Systems	Finance	BS
Accountancy, Finance, & Information Systems	Information Security & Intelligence	AAS
Accountancy, Finance, & Information Systems	Information Security & Intelligence	BS
Accountancy, Finance, & Information Systems	Information Security & Intelligence	MS
Management	Business Administration	BS
Management	Business Administration	MBA
Management	*Business Administration with Professional Tracks	BS
Management	Business Administration w/PharmD	MBA
Management	General Business	AAS
Management	Human Resource Management	BS
Management	Operations and Supply Management	BS
Management	Risk Management and Insurance	BS
Marketing	Advertising/Integrated Marketing Communication	BS
Marketing	Business Data Analytics	BS
Marketing	Graphic Communications	AAS
Marketing	Graphic Design	BS
Marketing	Graphic Media Management	BS
Marketing	Healthcare Marketing	BS
Marketing	Marketing	AAS
Marketing	Marketing	BS
Marketing	Public Relations	BS
Sport Entertainment and Hospitality Mgmt	Nutrition and Food Service Management	AAS
Sport Entertainment and Hospitality Mgmt	Hospitality Management	BS
Sport Entertainment and Hospitality Mgmt	Music Industry Management	BS
Sport Entertainment and Hospitality Mgmt	PGA Golf Management	BS
Sport Entertainment and Hospitality Mgmt	Professional Brew Management	BS
Sport Entertainment and Hospitality Mgmt	Professional Tennis Management	BS
Sport Entertainment and Hospitality Mgmt	Restaurant & Food Industry Management	AAS

#### APPROVED PROGRAM MAJORS

 $\ensuremath{^*}$  exception for programs with concentration that were built as an individual degree

#### **COLLEGE OF EDUCATION AND HUMAN SERVICES**

School	Program	Degree
Criminal Justice	Criminal Justice Administration	
Criminal Justice	*Criminal Justice/Corrections Option	BS
Criminal Justice	*Criminal Justice/Generalist Option	BS
Criminal Justice	*Criminal Justice/Law Enforcement Option	BS
Criminal Justice	Criminal Justice	AA
Digital Media	Digital Animation and Game Design	BAS
Digital Media	Digital Media Software Engineering	BS
Digital Media	Digital Media	AS
Digital Media	Television and Digital Media Production	BS
Education	Biology Education	BS
Education	Business Education - Marketing	BS
Education	Business Mgmt Marketing & Tech Education	BS
Education	*Career & Technical Education/Instructor	MTE
Education	*Career & Technical Education/Postsecondary Administration	MTE
Education	*Career & Technical Education/Training and Development	MTE
Education	Chemistry Education	BS
Education	Curriculum & Instruction - Administrative	M.Ed.
Education	*Curriculum & Instruction - Reading Specialist Option	M.Ed.
Education	*Curriculum & Instruction - Special Education	M.Ed.
Education	*Curriculum & Instruction - Subject Area	M.Ed.
Education	Early Childhood Education	AAS
Education	Early Childhood Education	BS
Education	Educational Leadership	MS
Education	Elementary Education	BS
Education	English Education	BS
Education	Geography Education	BS
Education	History Education	BS
Education	Mathematics Education	BS
Education	Political Sciences Education	BS
Education	Pre-Teaching Elementary	AA
Education	Pre-Teaching Secondary	AA
Education	Social Studies Elementary Education	BS
Education	Social Studies Secondary Education	BS
Education	Technical Education	BS
Education	Technical Education - Prof. Modularized Teaching Education	BS
Leisure Studies and Wellness	Recreation Leadership & Management	BS

#### APPROVED PROGRAM MAJORS

 $\ensuremath{^*}$  exception for programs with concentration that were built as an individual degree

#### **COLLEGE OF ENGINEERING TECHNOLOGY**

School	Program	Degree
Automotive and Heavy Equipment	Automotive Engineering Technology	BS
Automotive and Heavy Equipment	Automotive Management	BS
Automotive and Heavy Equipment	Automotive Service Technology	AAS
Automotive and Heavy Equipment	Heavy Equipment Service Engineering Technology	BS
Automotive and Heavy Equipment	Heavy Equipment Technology	AAS
Built Environment	Architectural Technology	AAS
Built Environment	Architecture & Sustainability	BS
Built Environment	Building Construction Technology	AAS
Built Environment	Civil Engineering Technology	AAS
Built Environment	Construction Management	BS
Built Environment	Facility Management	BS
Built Environment	HVACR Engineering Technology and Energy Management	BS
Built Environment	HVACR Technology	AAS
Design and Manufacturing	CAD Drafting & Tool Design Technology	AAS
Design and Manufacturing	Industrial Technology and Management	BAS
Design and Manufacturing	Manufacturing Engineering Technology	BS
Design and Manufacturing	Manufacturing Technology	AAS
Design and Manufacturing	Plastics & Polymer Engineering Technology	AAS
Design and Manufacturing	Plastics Engineering Technology	BS
Design and Manufacturing	Rubber Engineering Technology	BS
Design and Manufacturing	Welding Engineering Technology	BS
Design and Manufacturing	Welding Technology	AAS
Engineering and Computing Technology	Computer Networks & Systems	BS
Engineering and Computing Technology	Electrical/Electronics Engineering Technology	BS
Engineering and Computing Technology	Industrial Electronics Technology	AAS
Engineering and Computing Technology	Mechanical Engineering Technology	BS
Engineering and Computing Technology	Mechanical Engineering Technology	AAS
Engineering and Computing Technology	Product Design Engineering Technology	BS
Engineering and Computing Technology	Surveying Engineering	BS
Engineering and Computing Technology	Surveying Technology	AAS

#### APPROVED PROGRAM MAJORS

 $\ensuremath{^*}$  exception for programs with concentration that were built as an individual degree

#### **COLLEGE OF HEALTH PROFESSIONS**

Clinical Laboratory, Respiratory, Health Admin Health Care Systems Administration BS Clinical Laboratory, Respiratory, Health Admin Health Information Management AS Clinical Laboratory, Respiratory, Health Admin Health Information Technology AS Clinical Laboratory, Respiratory, Health Admin Health Information Technology AS Clinical Laboratory, Respiratory, Health Admin Medical Laboratory Technology AS Clinical Laboratory, Respiratory, Health Admin Medical Laboratory Technology BS Clinical Laboratory, Respiratory, Health Admin Medical Laboratory Science BS Clinical Laboratory, Respiratory, Health Admin Molecular Diagnostics BS Clinical Laboratory, Respiratory, Health Admin Public Health BS Clinical Laboratory, Respiratory, Health Admin Public Health Medical Expiratory, Respiratory, Health Admin Public Health Medical Expiratory, Respiratory, Health Admin Respiratory Care AM Clinical Laboratory, Respiratory, Health Admin Respiratory Care AM Clinical Laboratory, Respiratory, Health Admin Respiratory Therapy BS Dental Hygiene & Medical Imaging Allied Health Science BS Dental Hygiene & Medical Imaging Allied Health Science AM Dental Hygiene & Medical Imaging Dental Hygiene AMedical Imaging Dental Hygiene AMedical Imaging Dental Hygiene AMedical Imaging Diagnostic Medical Sonography AS Dental Hygiene & Medical Imaging Nuclear Medicine Technology BS Dental Hygiene & Medical Imaging Nuclear Medicine Technology BS Nursing Nursing Nursing Nursing RN to BSN Nursing Nursing RN to BSN Nursing Nursing RN to BSN Nursing Nursing RN to BSN Nursing Nursing RN to BSN Nursing Nursing RN to BSN Nursing Nursing RN to BSN POPPOREMENTAL AND TECHNOLOGICAL STUDIES  Program Degree Doctor of Pharmacy  Program Degree Doctor of Pharmacy  Program Degree Pharm.D. Poppram Degree Pharm.D. Poppram Degree Pharm.D. Poppram Degree Doctor of Optometry  Program Degree Doctor of Optometry  Degree Doctor of Optometry  Degree Doctor of Optometry  Degree Doctor of Optometry	Department/School	Program	Degree
Clinical Laboratory, Respiratory, Health Admin Health Information Technology MHA Clinical Laboratory, Respiratory, Health Admin Medical Laboratory Technology AS Clinical Laboratory, Respiratory, Health Admin Medical Laboratory Science BS Clinical Laboratory, Respiratory, Health Admin Medical Laboratory Science BS Clinical Laboratory, Respiratory, Health Admin Molecular Diagnostics BS Clinical Laboratory, Respiratory, Health Admin Public Health Molecular Diagnostics BS Clinical Laboratory, Respiratory, Health Admin Public Health BMPH Clinical Laboratory, Respiratory, Health Admin Public Health BMPH Clinical Laboratory, Respiratory, Health Admin Respiratory Care AMPH Clinical Laboratory, Respiratory, Health Admin Respiratory Therapy BS Dental Hygiene & Medical Imaging Allied Health Science BS Dental Hygiene & Medical Imaging Dental Hygiene BMEdical Imaging Muclear Medicial Sonography AS Dental Hygiene BMEdical Imaging Nuclear Medicial Sonography AS Dental Hygiene BMEdical Imaging Nuclear Medicial Sonography AS Dental Hygiene BMEdical Imaging Nuclear Medicial Sonography BS Dental Hygiene BMEdical Imaging Nuclear Medicial Sonography AS Dental Hygiene BMEdical Imaging Nuclear Medicial Sonography BS Dental Hygiene BMEdical Imaging Nuclear Medicial Sonography BS Dental Hygiene BMEdical Imaging Nuclear Medicial Sonography BS Dental Hygiene BMEdical Imaging Nuclear Medicial Sonography BS Dental Hygiene BMEDICAL Imaging Nuclear Medicial Sonography BS Dental Hygiene BMEDICAL Imaging Nuclear Medicial Sonography BS Dental Hygiene BMEDICAL Imaging Nuclear Medicial Sonography BS Dental Hygiene BMEDICAL Imaging Nuclear Medicial Sonography BS Dental Hygiene BMEDICAL Imaging Nuclear Medicial Sonography BS Dental Hygiene BMEDICAL Imaging Nuclear Medicial Sonography BS Dental Hygiene BMEDICAL Imaging Nuclear Medicial Sonography BS Dental Hygi	Clinical Laboratory, Respiratory, Health Admin	Health Care Systems Administration	BS
Clinical Laboratory, Respiratory, Health Admin Medical Laboratory Technology AAS Clinical Laboratory, Respiratory, Health Admin Medical Laboratory Technology BS Clinical Laboratory, Respiratory, Health Admin Modical Laboratory Science BS Clinical Laboratory, Respiratory, Health Admin Molecular Diagnostics BS Clinical Laboratory, Respiratory, Health Admin Public Health BS Clinical Laboratory, Respiratory, Health Admin Public Health MPH Clinical Laboratory, Respiratory, Health Admin Public Health MPH Clinical Laboratory, Respiratory, Health Admin Respiratory Care AA Clinical Laboratory, Respiratory, Health Admin Respiratory Therapy BS Dental Hygiene & Medical Imaging Allied Health Science BS Dental Hygiene & Medical Imaging Allied Health Science AS Dental Hygiene & Medical Imaging Dental Hygiene BS Dental Hygiene & Medical Imaging Dental Hygiene AMEdical Imaging AAS Dental Hygiene & Medical Imaging Dental Hygiene AMEdical Imaging Diagnostic Medical Sonography AAS Dental Hygiene & Medical Imaging Nuclear Medicine Technology BS Dental Hygiene & Medical Imaging Nuclear Medicine Technology BS Nursing Nursing Nursing (accelerated track) BSN Nursing Nursing Nursing Nursing MSN Nursing Nursing Nursing Nursing MSN Nursing Nursing Nursing Nursing MSN Dental Hygiene & Medical Imaging Diagnostic Medical SN Nursing Nursing Nursing Nursing Nursing MSN Dental Hygiene MSN Nursing Pharmacy Degree Doctor of Pharmacy Degree Doctor of Pharmacy Degree Doctor of Pharmacy Degree Doctor of Pharmacy Degree Doctor of Pharmacy Degree Doctor of Pharmacy Degree Doctor of Pharmacy Degree Doctor of Pharmacy Degree Doctor of Pharmacy Degree Doctor of Pharmacy Degree Doctor of Pharmacy Degree Doctor Of Pharmacy Degree Doctor Of Pharmacy Degree Doctor Of Pharmacy Degree Doctor Of Pharmacy Degree Doctor Of Pharmacy Degree Doctor Of Pharmacy Degree Doctor Of Pharmacy Degree Doctor Of Pharmacy Degree Doctor Of Pharmacy Degree Doctor Of Pharmacy Degree Doctor Of Pharmacy Degree Doctor Of Pharmacy Degree Doctor Of Pharmacy Degree Doctor Of Pharmacy D	Clinical Laboratory, Respiratory, Health Admin	Health Information Management	BS
Clinical Laboratory, Respiratory, Health Admin Medical Laboratory Technology BS Clinical Laboratory, Respiratory, Health Admin Molecular Diagnostics BS Clinical Laboratory, Respiratory, Health Admin Molecular Diagnostics BS Clinical Laboratory, Respiratory, Health Admin Public Health Molecular Diagnostics MPH Clinical Laboratory, Respiratory, Health Admin Public Health MPH Clinical Laboratory, Respiratory, Health Admin Public Health MPH Clinical Laboratory, Respiratory, Health Admin Respiratory Care AA Clinical Laboratory, Respiratory, Health Admin Respiratory Therapy BS Dental Hygiene & Medical Imaging Allied Health Science BS Dental Hygiene & Medical Imaging Dental Hygiene Medical Imaging Dental Hygiene Medical Imaging Dental Hygiene Medical Imaging Dental Hygiene Medical Imaging Dental Hygiene Medical Imaging Dental Hygiene Medical Imaging Dental Hygiene Medical Imaging Dental Hygiene Medical Imaging Muclear Medicine Technology BS Dental Hygiene Medical Imaging Nuclear Medicine Technology BSN Dental Hygiene Medical Imaging Nuclear Medicine Technology BSN Dental Hygiene Medical Imaging Nuclear Medicine Technology BSN Dental Hygiene Medical Imaging Nuclear Medicine Technology BSN Dental Hygiene Medical Imaging Nuclear Medicine Technology BSN Dental Hygiene Medical Imaging Nuclear Medicine Technology BSN Dental Hygiene Medical Imaging Nuclear Medicine Technology BSN Dental Hygiene Medical Imaging MSN Dental Hygiene MSN Dental Hygiene MSN Dental Hygiene MSN Dental Hygiene MSN	Clinical Laboratory, Respiratory, Health Admin	Health Information Technology	AAS
Clinical Laboratory, Respiratory, Health Admin Medical Laboratory Science BS Clinical Laboratory, Respiratory, Health Admin Molecular Diagnostics BS Clinical Laboratory, Respiratory, Health Admin Public Health Molecular Diagnostics BS Clinical Laboratory, Respiratory, Health Admin Public Health Molecular Diagnosticy MPH Clinical Laboratory, Respiratory, Health Admin Respiratory Care AA Clinical Laboratory, Respiratory, Health Admin Respiratory Therapy BS Dental Hygiene & Medical Imaging Allied Health Science BS Dental Hygiene & Medical Imaging Dental Hygiene Medical Imaging Dental Hygiene Medical Imaging Dental Hygiene Medical Imaging Dental Hygiene Medical Imaging Dental Hygiene Medical Imaging Dental Hygiene Medical Imaging Dental Hygiene Medical Imaging Dental Hygiene Medical Imaging Muclear Medicine Technology BS Dental Hygiene & Medical Imaging Nuclear Medicine Technology BS Dental Hygiene & Medical Imaging Nuclear Medicine Technology BS Dental Hygiene & Medical Imaging Nursing Myrsing (accelerated track) BSN Nursing Nursing Nursing (accelerated track) BSN Nursing Nursing Nursing Nursing Nursing MSN Nursing Nursing Nursing Nursing DNP  COLLEGE OF PHARMACY  Program Degree Doctor of Pharmacy Degree Doctor of Pharmacy Degree Community College Leadership Epperature Forgram Degree Community College Leadership Degree Togram Degree	Clinical Laboratory, Respiratory, Health Admin	Healthcare Administration	MHA
Clinical Laboratory, Respiratory, Health Admin Public Health BS Clinical Laboratory, Respiratory, Health Admin Public Health MPH Clinical Laboratory, Respiratory, Health Admin Public Health MPH Clinical Laboratory, Respiratory, Health Admin Respiratory Care AA Clinical Laboratory, Respiratory, Health Admin Respiratory Care AA Clinical Laboratory, Respiratory, Health Admin Respiratory Therapy BS Dental Hygiene & Medical Imaging Allied Health Science BS Dental Hygiene & Medical Imaging Allied Health Science AAS Dental Hygiene & Medical Imaging Dental Hygiene AAS Dental Hygiene & Medical Imaging Dental Hygiene AAS Dental Hygiene & Medical Imaging Dental Hygiene AAS Dental Hygiene & Medical Imaging Dental Hygiene AAS Dental Hygiene & Medical Imaging Nuclear Medicine Technology BS Dental Hygiene & Medical Imaging Nuclear Medicine Technology BS Dental Hygiene & Medical Imaging Nursing AAS Nursing Nursing Nursing ABS Nursing Nursing Nursing (accelerated track) BSN Nursing Nursing Nursing Nursing MSN Nursing Nursing Nursing DNP  COLLEGE OF PHARMACY  Program Degree Doctor of Pharmacy Pharmacy  COLLEGE OF PROFESSIONAL AND TECHNOLOGICAL STUDIES  Program Degree Community College Leadership MICHIGAN COLLEGE OF OPTOMETRY  Program Degree Togram Degree	Clinical Laboratory, Respiratory, Health Admin	Medical Laboratory Technology	AAS
Clinical Laboratory, Respiratory, Health Admin Public Health MPH Clinical Laboratory, Respiratory, Health Admin Respiratory Care AA Clinical Laboratory, Respiratory, Health Admin Respiratory Care AA Clinical Laboratory, Respiratory, Health Admin Respiratory Therapy BS Dental Hygiene & Medical Imaging Allied Health Science BS Dental Hygiene & Medical Imaging Dental Hygiene AMedical Imaging Dental Hygiene Medical Imaging Dental Hygiene AMedical Imaging Diagnostic Medical Sonography AAS Dental Hygiene AMedical Imaging Nuclear Medicine Technology BS Dental Hygiene AMedical Imaging Nuclear Medicine Technology BS Nursing Nursing (accelerated track) BSN Nursing Nursing (accelerated track) BSN Nursing Nursing Nursing RN to BSN Nursing Nursing RN to BSN Nursing Nursing Nursing RN to BSN Nursing Nursing Nursing RN to BSN Nursing Nursing DNP  COLLEGE OF PHARMACY  Program Degree Doctor of Pharmacy Degree COLLEGE OF PROFESSIONAL AND TECHNOLOGICAL STUDIES  Program Oegree Community College Leadership EDD  MICHIGAN COLLEGE OF OPTOMETRY  Program Degree	Clinical Laboratory, Respiratory, Health Admin	Medical Laboratory Science	BS
Clinical Laboratory, Respiratory, Health Admin     Public Health     MPH       Clinical Laboratory, Respiratory, Health Admin     Respiratory Care     AA       Clinical Laboratory, Respiratory, Health Admin     Respiratory Therapy     BS       Dental Hygiene & Medical Imaging     Allied Health Science     BS       Dental Hygiene & Medical Imaging     Allied Health Science     AAS       Dental Hygiene & Medical Imaging     Dental Hygiene     AB       Dental Hygiene & Medical Imaging     Dental Hygiene     AAS       Dental Hygiene & Medical Imaging     Diagnostic Medical Sonography     AAS       Dental Hygiene & Medical Imaging     Nuclear Medicine Technology     BS       Dental Hygiene & Medical Imaging     Nursing     BSN       Nursing     Nursing     BSN       Nursing     Nursing (accelerated track)     BSN       Nursing     Nursing     MSN       Nursing     Nursing     MSN       Nursing     Nursing     Deprec       COLLEGE OF PHARMACY       Program     Degree       DoctleGE OF PROFESSIONAL AND TECHNOLOGICAL STUDIES     Pogree       Community College Leadership     EDD       MICHIGAN COLLEGE OF POTOMETRY	Clinical Laboratory, Respiratory, Health Admin	Molecular Diagnostics	BS
Clinical Laboratory, Respiratory, Health Admin Respiratory Care 885 Clinical Laboratory, Respiratory, Health Admin Respiratory Therapy 85 Dental Hygiene & Medical Imaging Allied Health Science 85 Dental Hygiene & Medical Imaging Allied Health Science AAS Dental Hygiene & Medical Imaging Dental Hygiene Medical Imaging Dental Hygiene Medical Imaging Dental Hygiene Medical Imaging Dental Hygiene Medical Imaging Dental Hygiene Medical Imaging Dental Hygiene Medical Imaging Dental Hygiene Medical Imaging Dental Hygiene Medical Imaging Dental Hygiene Medical Imaging Nuclear Medicine Technology BS Dental Hygiene & Medical Imaging Nuclear Medicine Technology BS Dental Hygiene & Medical Imaging Nuclear Medicine Technology BSN Nursing Nursing Nursing (accelerated track) BSN Nursing Nursing Nursing Nursing (accelerated track) BSN Nursing	Clinical Laboratory, Respiratory, Health Admin	Public Health	BS
Clinical Laboratory, Respiratory, Health AdminRespiratory TherapyBSDental Hygiene & Medical ImagingAllied Health ScienceAASDental Hygiene & Medical ImagingAllied Health ScienceAASDental Hygiene & Medical ImagingDental HygieneBSDental Hygiene & Medical ImagingDental HygieneAASDental Hygiene & Medical ImagingDiagnostic Medical SonographyAASDental Hygiene & Medical ImagingNuclear Medicine TechnologyBSDental Hygiene & Medical ImagingRadiographyAASNursingNursingBSNNursingNursing (accelerated track)BSNNursingNursing RN to BSNMSNNursingMSNNursingNursingMSNNursingNursingDPCOLLEGE OF PHARMACYPogreeProgramDegreeCOLLEGE OF PROFESSIONAL AND TECHNOLOGICAL STUDIESPogreeCommunity College LeadershipEDDMICHIGAN COLLEGE OF OPTOMETRYDegree	Clinical Laboratory, Respiratory, Health Admin	Public Health	MPH
Dental Hygiene & Medical Imaging Allied Health Science AAS Dental Hygiene & Medical Imaging Dental Hygiene & Medical Imaging Dental Hygiene & Medical Imaging Dental Hygiene & Medical Imaging Dental Hygiene & Medical Imaging Dental Hygiene & Medical Imaging Dental Hygiene & Medical Imaging Dental Hygiene & Medical Imaging Dental Hygiene & Medical Imaging Diagnostic Medical Sonography AAS Dental Hygiene & Medical Imaging Nuclear Medicine Technology BS Dental Hygiene & Medical Imaging Nuclear Medicine Technology BS Dental Hygiene & Medical Imaging Nursing Radiography AAS Nursing Nursing Nursing (accelerated track) BSN Nursing Nursing Nursing RN to BSN MSN Nursing Nursing Nursing Nursing MSN Nursing Nursing Nursing MSN Dental Hygiene & Medical Imaging MSN Nursing PharmACY  Program Degree Doctor of Pharmacy Pharmacy Pharmacy Degree COLLEGE OF PROFESSIONAL AND TECHNOLOGICAL STUDIES  Program Degree Community College Leadership EDD  MICHIGAN COLLEGE OF OPTOMETRY  Program Degree  Pogram Degree Community College Leadership EDD	Clinical Laboratory, Respiratory, Health Admin	Respiratory Care	AA
Dental Hygiene & Medical Imaging Allied Health Science BS Dental Hygiene & Medical Imaging Dental Hygiene AMedical Imaging Dental Hygiene AMedical Imaging Dental Hygiene AMedical Imaging Dental Hygiene AMedical Imaging Diagnostic Medical Sonography AAS Dental Hygiene & Medical Imaging Nuclear Medicine Technology BS Dental Hygiene & Medical Imaging Nuclear Medicine Technology BS Dental Hygiene & Medical Imaging Nuclear Medicine Technology BS Dental Hygiene & Medical Imaging Nuclear Medicine Technology BSN Nursing Nursing Nursing Accelerated track) BSN Nursing Nursing Nursing Nursing Nursing MSN Nursing Nursing Nursing MSN Dental Hygiene AMedy  Program Degree Doctor of Pharmacy Pharmacy Pharm.D.  COLLEGE OF PROFESSIONAL AND TECHNOLOGICAL STUDIES  Program Degree Community College Leadership EDD  MICHIGAN COLLEGE OF OPTOMETRY  Program Degree  Program Degree  Pogram Degree	Clinical Laboratory, Respiratory, Health Admin	Respiratory Therapy	BS
Dental Hygiene & Medical Imaging Dental Hygiene AAS Dental Hygiene & Medical Imaging Dental Hygiene AAS Dental Hygiene & Medical Imaging Diagnostic Medical Sonography AAS Dental Hygiene & Medical Imaging Diagnostic Medicine Technology BS Dental Hygiene & Medical Imaging Nuclear Medicine Technology BS Dental Hygiene & Medical Imaging Radiography AAS Nursing Nursing Nursing Mursing BSN Nursing Nursing Nursing (accelerated track) BSN Nursing Nursing Nursing Nursing MSN Nursing Nursing Nursing Nursing MSN Nursing Nursing Nursing MSN Deptec Deptect	Dental Hygiene & Medical Imaging	Allied Health Science	BS
Dental Hygiene & Medical ImagingDental HygieneAASDental Hygiene & Medical ImagingDiagnostic Medical SonographyAASDental Hygiene & Medical ImagingNuclear Medicine TechnologyBSDental Hygiene & Medical ImagingRadiographyAASNursingNursingBSNNursingNursing (accelerated track)BSNNursingNursing RN to BSNBSNNursingMSNNursingNursingDNPCOLLEGE OF PHARMACYProgramDegreeDoctor of PharmacyPharm.D.COLLEGE OF PROFESSIONAL AND TECHNOLOGICAL STUDIESProgramDegreeCommunity College LeadershipEDDMICHIGAN COLLEGE OF OPTOMETRYDegree	Dental Hygiene & Medical Imaging	Allied Health Science	AAS
Dental Hygiene & Medical Imaging Diagnostic Medical Sonography BS Dental Hygiene & Medical Imaging Nuclear Medicine Technology BS Dental Hygiene & Medical Imaging Radiography AAS Nursing Roursing Nursing SSN Nursing Nursing (accelerated track) BSN Nursing Nursing Nursing RN to BSN Nursing Nursing Nursing Nursing MSN Nursing Nursing Nursing DNP  COLLEGE OF PHARMACY  Program Degree Doctor of Pharmacy Pharmacy  COLLEGE OF PROFESSIONAL AND TECHNOLOGICAL STUDIES  Program Degree Community College Leadership EDD  MICHIGAN COLLEGE OF OPTOMETRY  Program Degree  Dogree	Dental Hygiene & Medical Imaging	Dental Hygiene	BS
Dental Hygiene & Medical ImagingNuclear Medicine TechnologyBSDental Hygiene & Medical ImagingRadiographyAASNursingNursingBSNNursingNursing (accelerated track)BSNNursingNursing RN to BSNBSNNursingNursingMSNNursingNursingDNPCOLLEGE OF PHARMACYProgramDegreeDoctor of PharmacyPharm.D.COLLEGE OF PROFESSIONAL AND TECHNOLOGICAL STUDIESProgramDegreeCommunity College LeadershipEDDMICHIGAN COLLEGE OF OPTOMETRYPogree	Dental Hygiene & Medical Imaging	Dental Hygiene	AAS
Dental Hygiene & Medical ImagingRadiographyAASNursingNursingBSNNursingNursing (accelerated track)BSNNursingNursing RN to BSNBSNNursingNursingMSNNursingNursingDNPCOLLEGE OF PHARMACYProgramDegreeDoctor of PharmacyPharm.D.COLLEGE OF PROFESSIONAL AND TECHNOLOGICAL STUDIESProgramDegreeCommunity College LeadershipEDDMICHIGAN COLLEGE OF OPTOMETRYDegree	Dental Hygiene & Medical Imaging	Diagnostic Medical Sonography	AAS
NursingNursing (accelerated track)BSNNursingNursing (accelerated track)BSNNursingNursing RN to BSNBSNNursingNursingMSNNursingNursingDNPCOLLEGE OF PHARMACYProgramDegreeDoctor of PharmacyPharm.D.COLLEGE OF PROFESSIONAL AND TECHNOLOGICAL STUDIESProgramDegreeCommunity College LeadershipEDDMICHIGAN COLLEGE OF OPTOMETRYDegree	Dental Hygiene & Medical Imaging	Nuclear Medicine Technology	BS
Nursing Nursing (accelerated track) BSN Nursing Nursing RN to BSN Nursing Nursing Nursing RN to BSN Nursing Nursing Nursing Nursing DNP  COLLEGE OF PHARMACY  Program  COLLEGE OF PROFESSIONAL AND TECHNOLOGICAL STUDIES  Program Community College Leadership MICHIGAN COLLEGE OF OPTOMETRY  Program Degree  Degree  Degree  Degree  Degree	Dental Hygiene & Medical Imaging	Radiography	AAS
Nursing Nursing Nursing RN to BSN Nursing MSN Nursing MSN Nursing Nursing Nursing DNP COLLEGE OF PHARMACY  Program Doctor of Pharmacy Pharmacy COLLEGE OF PROFESSIONAL AND TECHNOLOGICAL STUDIES  Program Degree Community College Leadership EDD MICHIGAN COLLEGE OF OPTOMETRY  Program Degree Community College Degree Degr	Nursing	Nursing	BSN
Nursing Nursing Nursing DNP  COLLEGE OF PHARMACY  Program Degree Doctor of Pharmacy Pharm.D.  COLLEGE OF PROFESSIONAL AND TECHNOLOGICAL STUDIES  Program Degree Community College Leadership EDD  MICHIGAN COLLEGE OF OPTOMETRY  Program EDD  Degree	Nursing	Nursing (accelerated track)	BSN
Nursing Nursing DNP  COLLEGE OF PHARMACY  Program Doctor of Pharmacy Pharm.D.  COLLEGE OF PROFESSIONAL AND TECHNOLOGICAL STUDIES  Program Degree Community College Leadership EDD  MICHIGAN COLLEGE OF OPTOMETRY  Program Degree DDG  MICHIGAN COLLEGE OF OPTOMETRY  Degree Degree Degree Degree Degree Degree DDG  MICHIGAN COLLEGE OF OPTOMETRY	Nursing	Nursing RN to BSN	BSN
COLLEGE OF PHARMACY  Program Doctor of Pharmacy COLLEGE OF PROFESSIONAL AND TECHNOLOGICAL STUDIES  Program Degree Community College Leadership MICHIGAN COLLEGE OF OPTOMETRY  Program Degree	Nursing	Nursing	MSN
Program Doctor of Pharmacy Pharm.D. COLLEGE OF PROFESSIONAL AND TECHNOLOGICAL STUDIES  Program Degree Community College Leadership MICHIGAN COLLEGE OF OPTOMETRY  Program Degree  Degree	Nursing	Nursing	DNP
Doctor of Pharmacy COLLEGE OF PROFESSIONAL AND TECHNOLOGICAL STUDIES  Program Community College Leadership MICHIGAN COLLEGE OF OPTOMETRY  Program Degree  Degree	COLLEGE OF PHARMACY		
COLLEGE OF PROFESSIONAL AND TECHNOLOGICAL STUDIES  Program Community College Leadership MICHIGAN COLLEGE OF OPTOMETRY  Program Degree	Program		Degree
ProgramDegreeCommunity College LeadershipEDDMICHIGAN COLLEGE OF OPTOMETRYDegreeProgramDegree	Doctor of Pharmacy		Pharm.D.
Community College Leadership  MICHIGAN COLLEGE OF OPTOMETRY  Program  EDD  Degree	COLLEGE OF PROFESSIONAL AND TECHNOLOGICAL S	STUDIES	
MICHIGAN COLLEGE OF OPTOMETRY  Program  Degree	Program		Degree
Program Degree	Community College Leadership		EDD
	MICHIGAN COLLEGE OF OPTOMETRY		
Doctor of Optometry OD	Program		Degree
	Doctor of Optometry		OD

#### APPROVED PROGRAM MAJORS

 $\ensuremath{^*}$  exception for programs with concentration that were built as an individual degree

#### KENDALL COLLEGE OF ART AND DESIGN

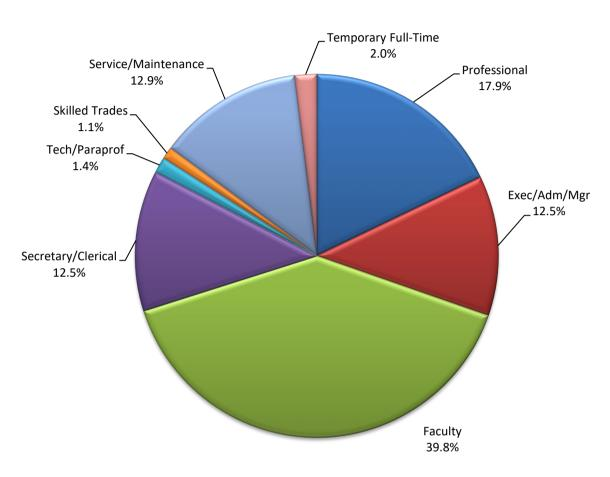
Program	Degree
Art Education	BFA
Collaborative Design	BFA
Digital Media	BFA
Drawing	BFA
Fashion Studies	BFA
Furniture Design	BFA
Graphic Design	BFA
Illustration	BFA
Industrial Design	BFA
Interior Design	BFA
Medical Illustration	BFA
Metals and Jewelry Design	BFA
Painting	BFA
Photography	BFA
Printmaking	BFA
Sculpture and Functional Art	BFA
Art History	BS
Design	MA
Visual and Critical Studies	MA
Architecture	MArch
Art Education	MAE
*Fine Arts/Drawing	MFA
*Fine Arts/Painting	MFA
*Fine Arts/Photography	MFA
*Fine Arts/Printmaking	MFA

Source: Academic Affairs

# FACULTY & STAFF

# UNIVERSITY STAFF BY JOB CATEGORY AND GENDER FALL 2018

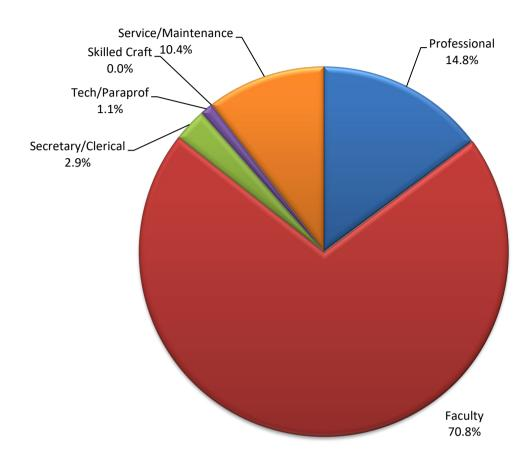
#### **FULL-TIME**



JOB CATEGORY	MALE <u>NUMBER</u>	PERCENT	FEMALE NUMBER	PERCENT	TOTAL <u>NUMBER</u>	PERCENT
Professional	112	44.1%	142	55.9%	254	17.9%
Exec/Adm/Mgr	86	48.6%	91	51.4%	177	12.5%
Faculty	312	55.2%	253	44.8%	565	39.8%
Secretary/Clerical	9	5.1%	169	94.9%	178	12.5%
Tech/Paraprof	11	55.0%	9	45.0%	20	1.4%
Skilled Trades	15	100.0%	0	0.0%	15	1.1%
Service/Maintenance	106	57.6%	78	42.4%	184	12.9%
Temporary Full-Time	11	39.3%	17	60.7%	28	2.0%
TOTAL	662	46.6%	759	53.4%	1421	100.0%

# UNIVERSITY STAFF BY JOB CATEGORY AND GENDER FALL 2018

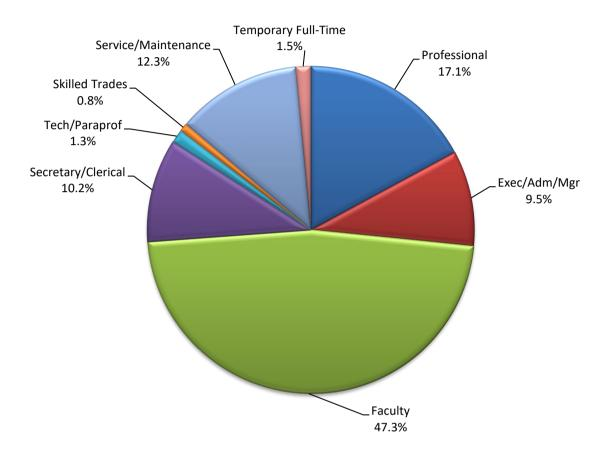
#### **PART-TIME**



JOB CATEGORY	MALE <u>NUMBER</u>	PERCENT	FEMALE <u>NUMBER</u>	PERCENT	TOTAL <u>NUMBER</u>	PERCENT
Professional	22	32.8%	45	67.2%	67	14.8%
Faculty	166	51.9%	154	48.1%	320	70.8%
Secretary/Clerical	4	30.8%	9	69.2%	13	2.9%
Tech/Paraprof	1	20.0%	4	80.0%	5	1.1%
Skilled Craft	0	0.0%	0	0.0%	0	0.0%
Service/Maintenance	22	46.8%	25	53.2%	47	10.4%
TOTAL	215	47.6%	237	52.4%	452	100.0%

# UNIVERSITY STAFF BY JOB CATEGORY AND GENDER FALL 2018

#### **TOTAL**



JOB CATEGORY	MALE <u>NUMBER</u>	PERCENT	FEMALE NUMBER	PERCENT	TOTAL NUMBER	PERCENT
Professional	134	41.7%	187	58.3%	321	17.1%
Exec/Adm/Mgr	86	48.6%	91	51.4%	177	9.5%
Faculty	478	54.0%	407	46.0%	885	47.3%
Secretary/Clerical	13	6.8%	178	93.2%	191	10.2%
Tech/Paraprof	12	48.0%	13	52.0%	25	1.3%
Skilled Trades	15	100.0%	0	0.0%	15	0.8%
Service/Maintenance	128	55.4%	103	44.6%	231	12.3%
Temporary Full-Time	11	39.3%	17	60.7%	28	1.5%
TOTAL	877	46.8%	996	53.2%	1873	100.0%

#### FALL FACULTY AND STAFF BY RACE/ETHNICITY AND GENDER

#### **FULL-TIME & PART-TIME EMPLOYEES - 11/1/2018**

	<u>FEMALE</u>	MALE	<u>TOTAL</u>
AMERICAN INDIAN OR ALASKAN NATIVE	2	4	6
ASIAN	13	19	32
BLACK OR AFRICAN AMERICAN	27	27	54
HISPANIC OR LATINO	15	9	24
INTERNATIONAL	4	10	14
NATIVE HAWAIIAN OR PACIFIC ISLANDER	1	1	2
TWO OR MORE RACES	3	7	10
WHITE	909	780	1,689
UNREPORTED	22	20	42
TOTAL	996	877	1,873

The following definitions are used in determining racial/ethnic designations:

#### **American Indian or Alaskan Native:**

A person having origins in any of the original peoples of North and South America (including Central America), and who maintains cultural identification through tribal affiliation or community attachment.

#### Asian:

A person having origins in any of the original peoples of the Far East, Southeast Asia, or the Indian Subcontinent including, for example, Cambodia, China, India, Japan, Korea, Malaysia, Pakistan, the Philippine Islands, Thailand, and Vietnam.

#### **Black or African American:**

A person having origins in any of the black racial groups of Africa.

#### **Hispanic or Latino:**

A person of Cuban, Mexican, Puerto Rican, Central or South American, or other Spanish culture or origin, regardless of race.

#### International:

A person who is not a citizen of the United States, and who is in this country on a temporary basis and does not have a right to remain indefinitely. (Prior to 2015, International Counts were reflected in the actual race/ethnicity, to keep consistent with State/Federal reporting the counts are now reflected in "International").

#### **Native Hawaiian or Pacific Islander:**

A person having origins in any of the original peoples of Hawaii, Guam, Samoa, or other Pacific Island.

#### White:

A person having origins in any of the original peoples of Europe, the Middle East, or North Africa.

#### **FALL STUDENT EMPLOYEE BY RACE/ETHNICITY AND GENDER**

#### PART-TIME STUDENT EMPLOYEES - 11/1/2018

	<u>FEMALE</u>	<u>MALE</u>	<b>TOTAL</b>
AMERICAN INDIAN OR ALASKAN NATIVE	3	2	5
ASIAN	24	23	47
BLACK OR AFRICAN AMERICAN	131	77	208
HISPANIC OR LATINO	68	46	114
INTERNATIONAL	4	5	9
NATIVE HAWAIIAN OR PACIFIC ISLANDER	2	1	3
TWO OR MORE RACES	53	25	78
WHITE	806	635	1,441
UNREPORTED	12	10	22
TOTAL	1,103	824	1,927

The following definitions are used in determining racial/ethnic designations:

#### **American Indian or Alaskan Native:**

A person having origins in any of the original peoples of North and South America (including Central America), and who maintains cultural identification through tribal affiliation or community attachment.

#### Asian:

A person having origins in any of the original peoples of the Far East, Southeast Asia, or the Indian Subcontinent including, for example, Cambodia, China, India, Japan, Korea, Malaysia, Pakistan, the Philippine Islands, Thailand, and Vietnam.

#### **Black or African American:**

A person having origins in any of the black racial groups of Africa.

#### **Hispanic or Latino:**

A person of Cuban, Mexican, Puerto Rican, Central or South American, or other Spanish culture or origin, regardless of race.

#### International:

A person who is not a citizen of the United States, and who is in this country on a temporary basis and does not have a right to remain indefinitely. (Prior to 2015, International Counts were reflected in the actual race/ethnicity, to keep consistent with State/Federal reporting the counts are now reflected in "International").

#### **Native Hawaiian or Pacific Islander:**

A person having origins in any of the original peoples of Hawaii, Guam, Samoa, or other Pacific Island.

#### White:

A person having origins in any of the original peoples of Europe, the Middle East, or North Africa.

#### **DISTINGUISHED TEACHER AWARD**

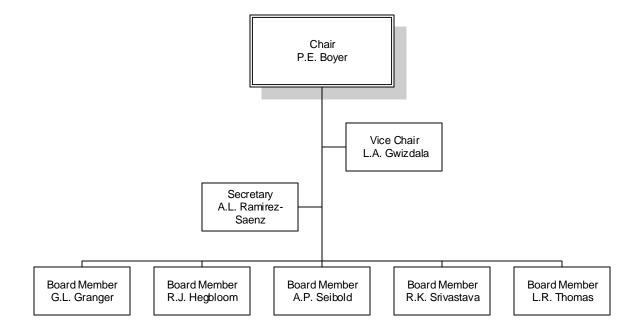
The Ferris State University Academic Senate oversees the selection of the Distinguished Teacher Awards. Teachers receiving this award have been nominated by their peers based on the following criteria: teaching excellence; participation in professional development activities; interest in students outside the classroom/laboratory; and exhibiting distinction as a member of the university community.

YEAR	RECIPIENT	COLLEGE	,	YEAR	RECIPIENT	COLLEGE
1972	George N. Holcomb	Pharmacy		1995	Maude Bigford	Arts & Sciences
1973	Richard Hunter	Allied Health		1995	Judy Schottle	Allied Health Sciences
1974	Roger F. Kennedy	Technology		1996	Michael Keating	Optometry
1975	Everett J. Nienhouse	Arts & Sciences		1996	Caroline Stern	Arts & Sciences
1976	Barbara Sengelaub	Allied Health		1997	J. Randall Vance	Optometry
1977	Max T. Yeley	Technology		1998	Walt Hoeksema	Arts & Sciences
1978	Richard L. Shaw	Technology		1998	Mitchell LeClaire	Technology
1979	Joseph J. Mitala	Pharmacy		1999	Maryanne Heidemann	Arts & Sciences
1980	Sidney P. Sytsma	Business		1999	James (Ted) Walker	Arts & Sciences
1981	Richard A. Santer	Arts & Sciences		2000	Daniel E. Noren	Arts & Sciences
1982	Michael D. Ells	Allied Health		2000	Richard J. Pisacreta	Arts & Sciences
1982	Neill H. Nutter	Arts & Sciences		2001	Abdollah Ferdowsi	Business
1983	Herbert L. Carson	Arts & Sciences		2001	J. Randall Groves	Arts & Sciences
1984	Robert E. Friar	Arts & Sciences		2002	Sheila Squicciarini	Allied Health Sciences
1984	Newell H. Johnson	Technology		2003	David Aiken	Arts & Sciences
1985	Julia H. Bonkowski	Allied Health		2003	David Hanna	Technology
1985	James P. Lehnert	Arts & Sciences		2003	Phillip Middleton	Arts & Sciences
1986	Ada Lou Carson	Arts & Sciences		2004	David Pilgrim	Arts & Sciences
1987	Michael C. Cooper	Business		2005	Robert McCullough	Arts & Sciences
1987	Rose Ann Swartz	Business		2005	Fred Heck	Arts & Sciences
1988	Robert C. Ferguson	Arts & Sciences		2006	Pasquale Di Raddo	Arts & Sciences
1988	Garth S. McHattie	Education		2007	Mary Murnik	Arts & Sciences
1989	Mark A. Curtis	Technology		2008	Khagendra Thapa	Technology
1989	James D. Maas	Business		2009	Daniel Adsmond	Arts & Sciences
1990	Marilyn Keigley	Business		2010	Richard Goosen	Engineering Technology
1990	Christine Towner	Allied Health		2011	Greg Gogolin	Business
1991	Roxanne M. Cullen	Arts & Sciences		2012	Clifton V. Franklund	Arts & Sciences
1991	Gary C. Horn	Arts & Sciences		2013	Avesh Raghunandan	Optometry
1992	Bruce L. Beetley	Arts & Sciences		2014	Gary Huey	Arts & Sciences
1992	John H. Landis	Allied Health Sciences		2014	Jennifer Johnson	Arts & Sciences
1993	Doug Fonner	Arts & Sciences		2015	Not Awarded	
1993	Terry Nerbonne	Education		2016	Sharon Colley	Health Professions
1994	Fred Lovgren	Business		2017	John Scott Gray	Arts & Sciences
1994	Edward Stuart	Technology		2018	Deborah Rockman	Kendall

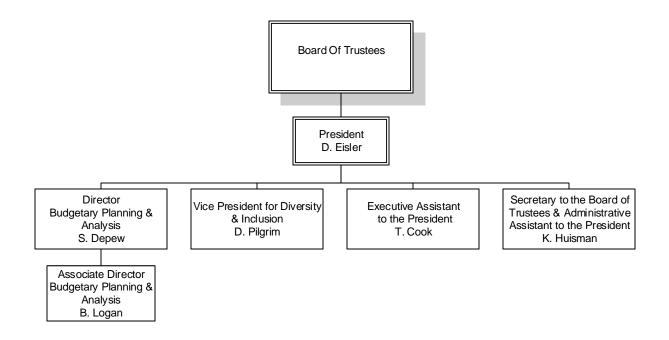
Source: Academic Senate

# ORGANIZATIONAL CHARTS

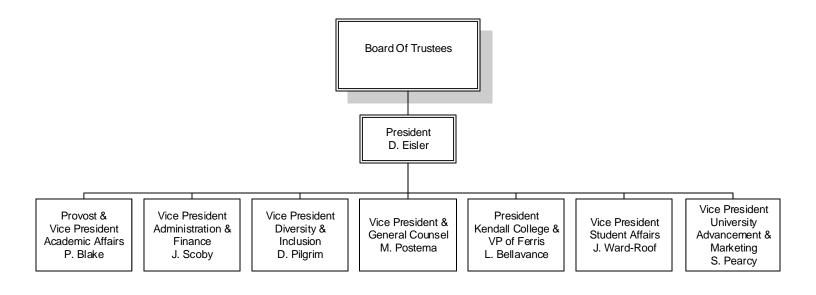
#### **BOARD OF TRUSTEES**



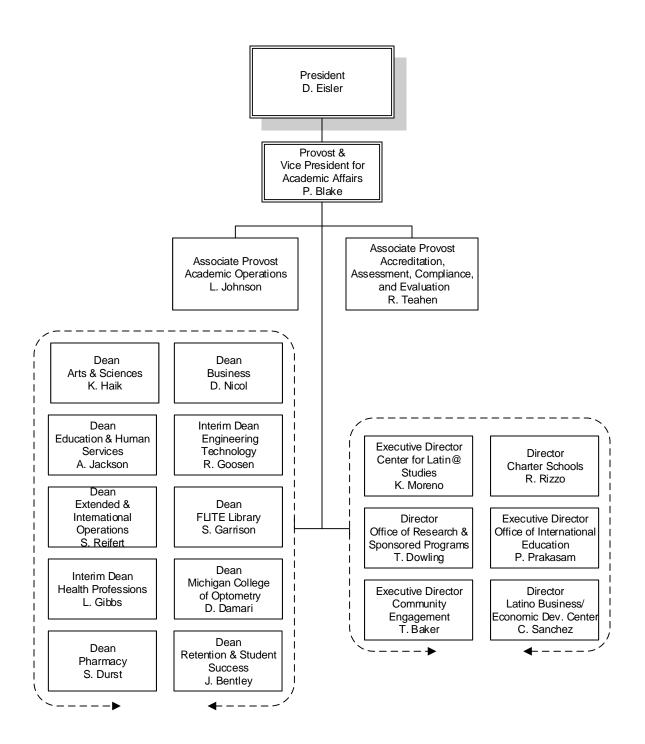
#### **EXECUTIVE DIVISION**



#### PRESIDENT'S COUNCIL

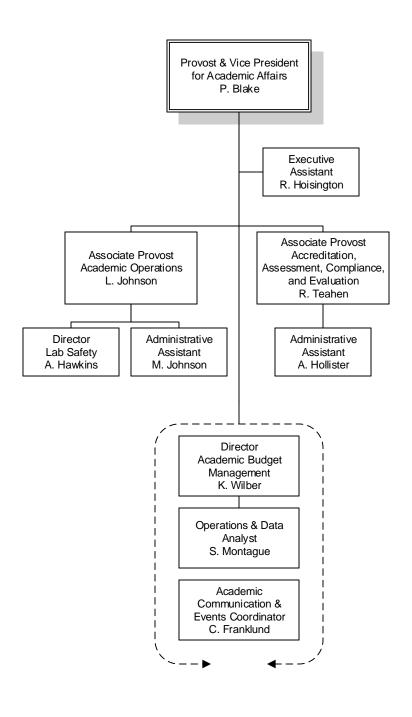


ACADEMIC AFFAIRS DIVISION



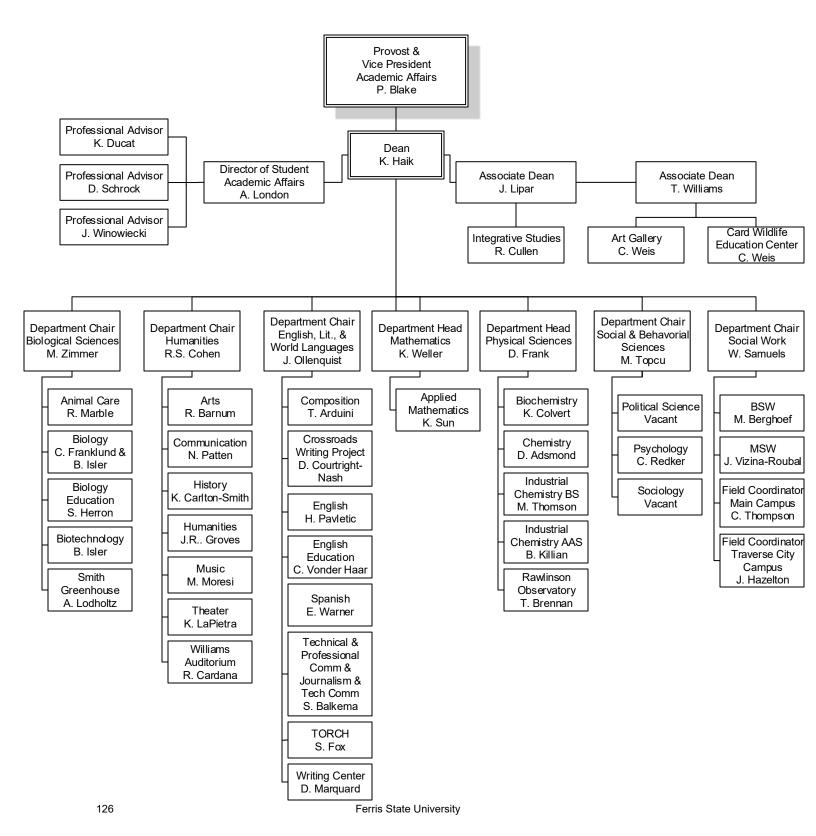
ACADEMIC AFFAIRS DIVISION

#### OFFICE OF ACADEMIC AFFAIRS



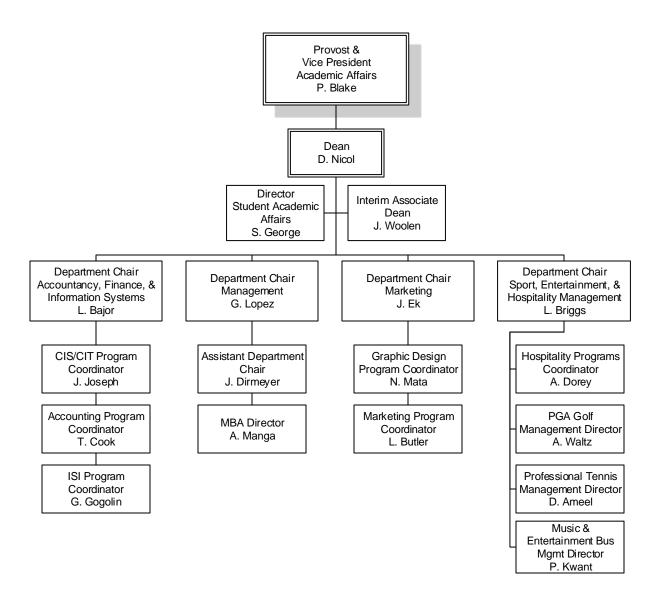
ACADEMIC AFFAIRS DIVISION

#### **COLLEGE OF ARTS & SCIENCES**



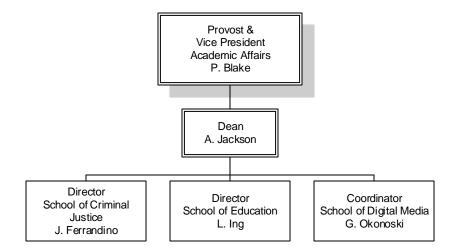
ACADEMIC AFFAIRS DIVISION

#### **COLLEGE OF BUSINESS**



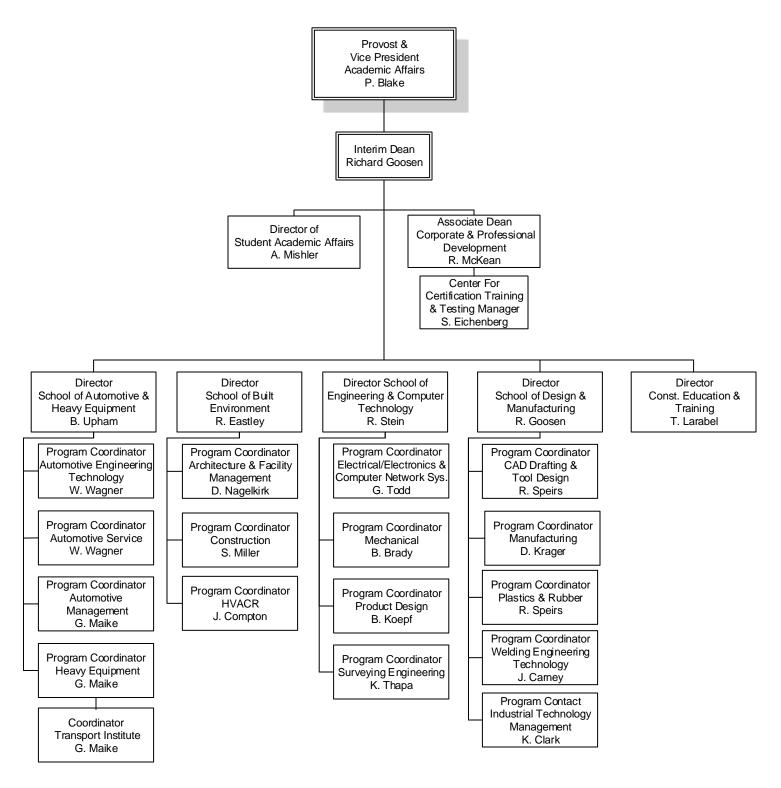
ACADEMIC AFFAIRS DIVISION

#### **COLLEGE OF EDUCATION & HUMAN SERVICES**



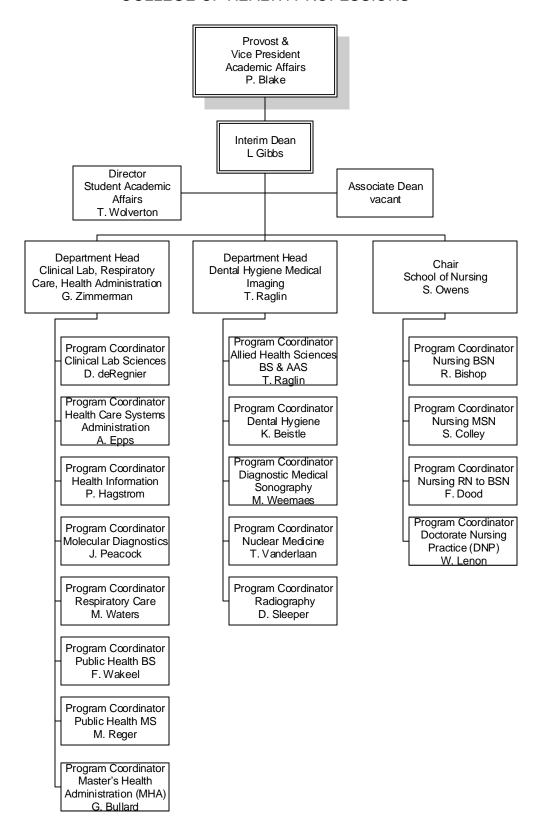
ACADEMIC AFFAIRS DIVISION

#### COLLEGE OF ENGINEERING TECHNOLOGY



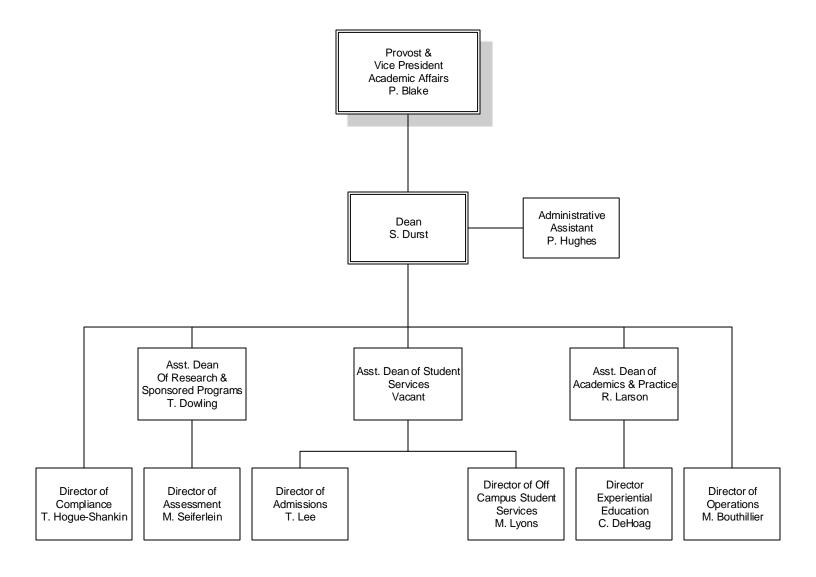
ACADEMIC AFFAIRS DIVISION

#### **COLLEGE OF HEALTH PROFESSIONS**

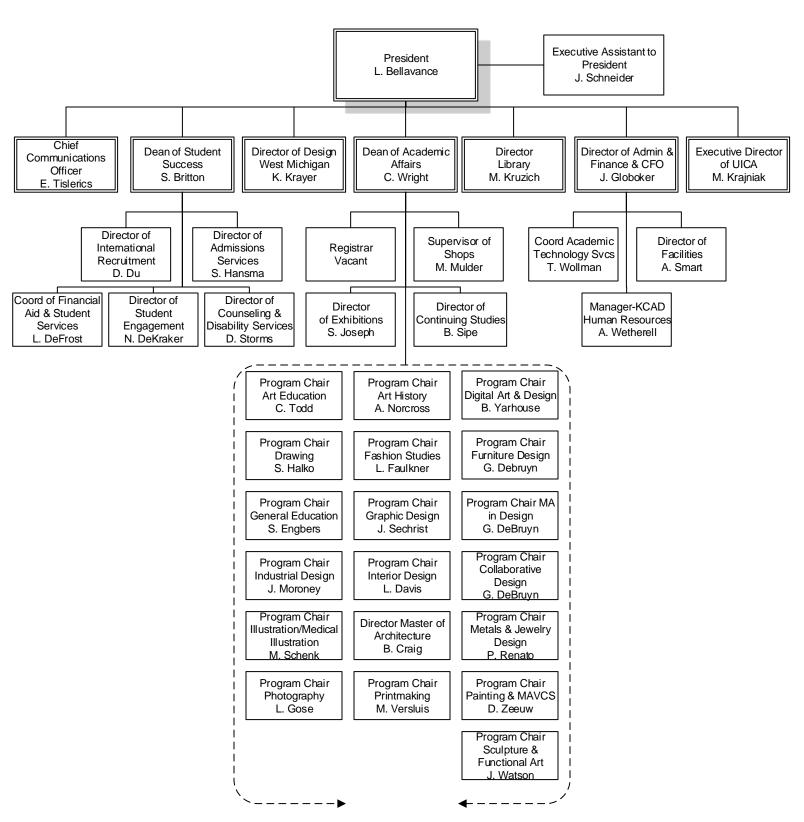


ACADEMIC AFFAIRS DIVISION

#### **COLLEGE OF PHARMACY**

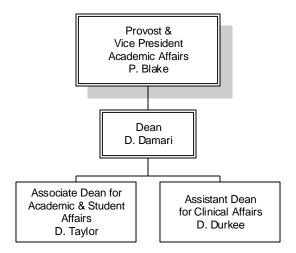


KENDALL COLLEGE OF ART & DESIGN



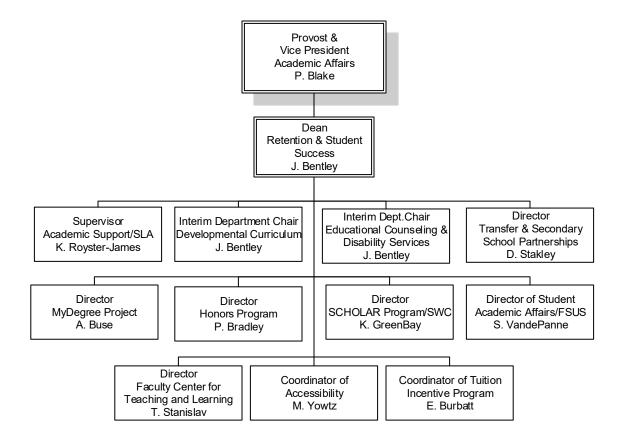
ACADEMIC AFFAIRS DIVISION

#### MICHIGAN COLLEGE OF OPTOMETRY AT FERRIS STATE UNIVERSITY



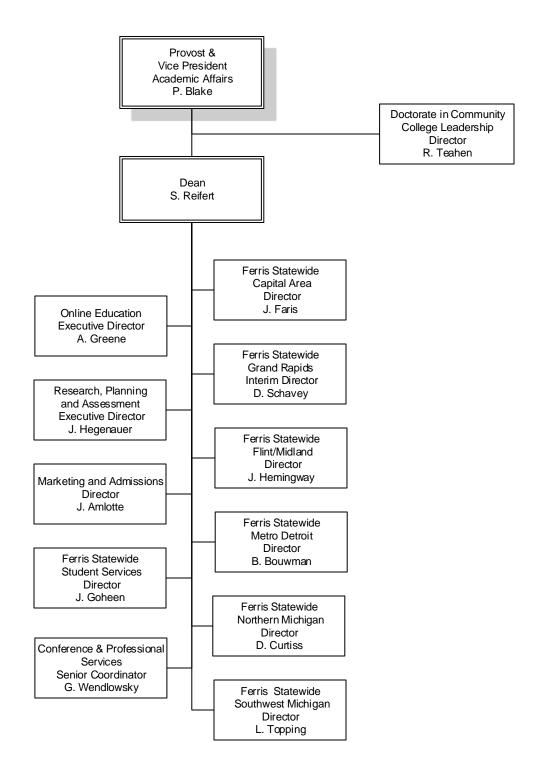
ACADEMIC AFFAIRS DIVISION

#### **RETENTION & STUDENT SUCCESS**



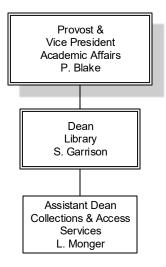
ACADEMIC AFFAIRS DIVISION

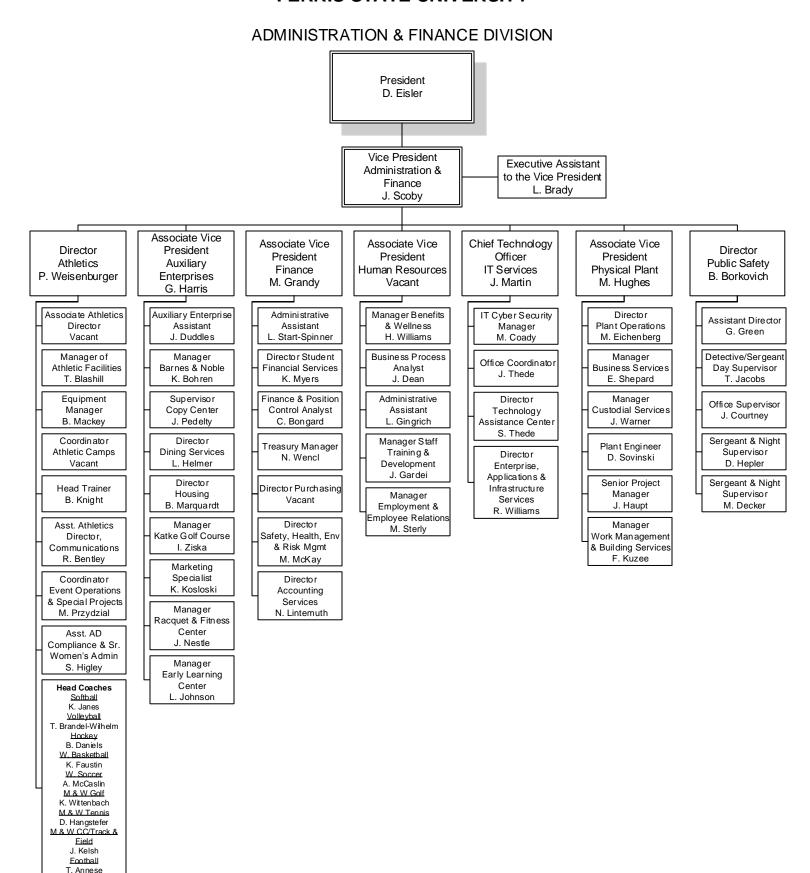
#### **EXTENDED & INTERNATIONAL OPERATIONS**



ACADEMIC AFFAIRS DIVISION

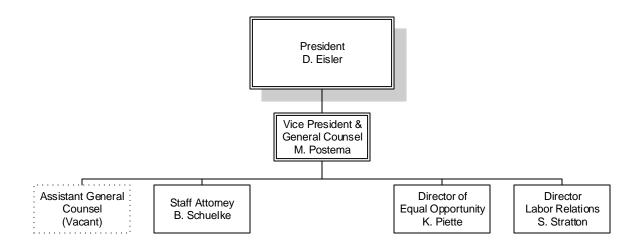
#### **LIBRARY**



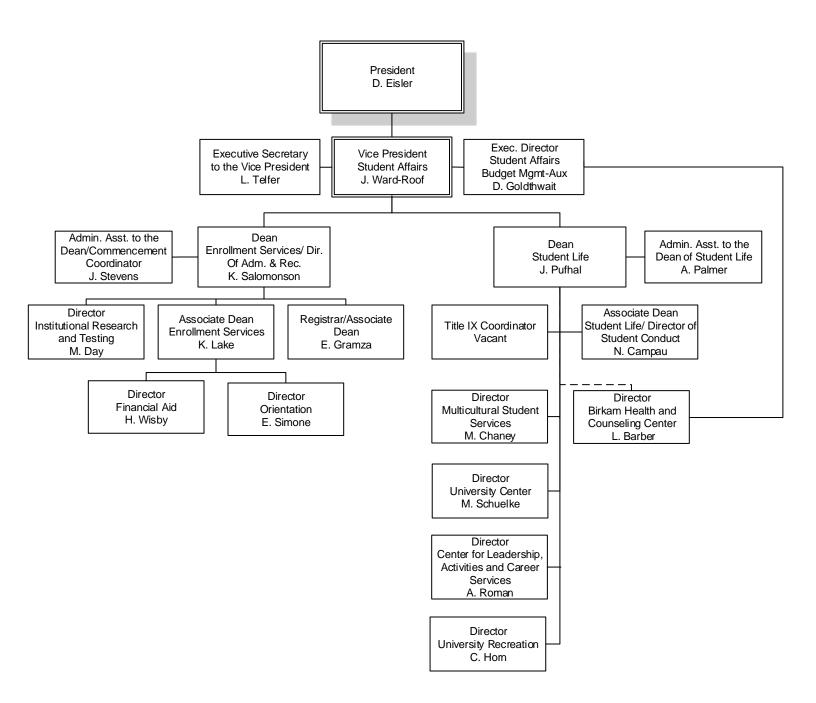


M. Basketball A. Bronkema

#### GOVERNMENTAL RELATIONS & GENERAL COUNSEL

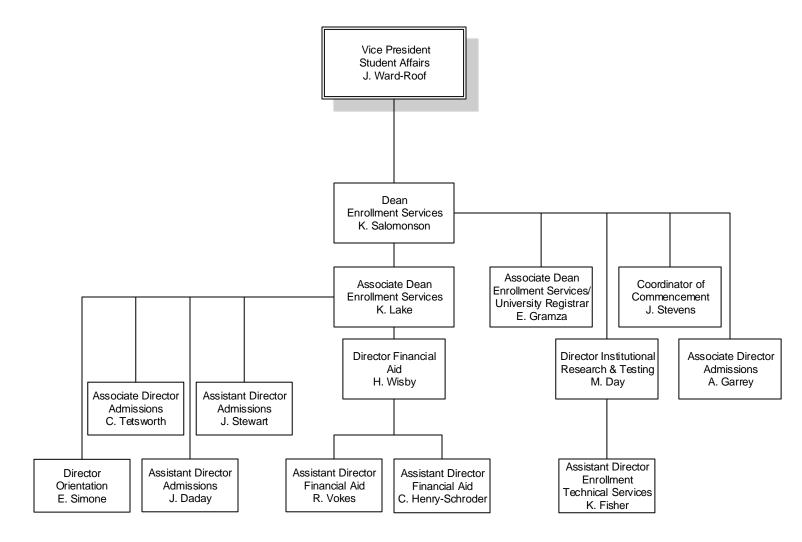


STUDENT AFFAIRS DIVISION



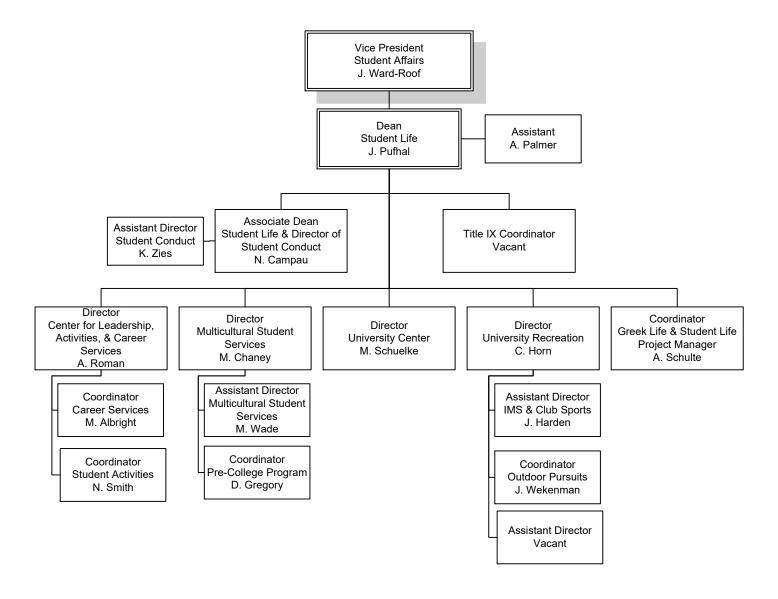
STUDENT AFFAIRS DIVISION

#### **ENROLLMENT SERVICES**

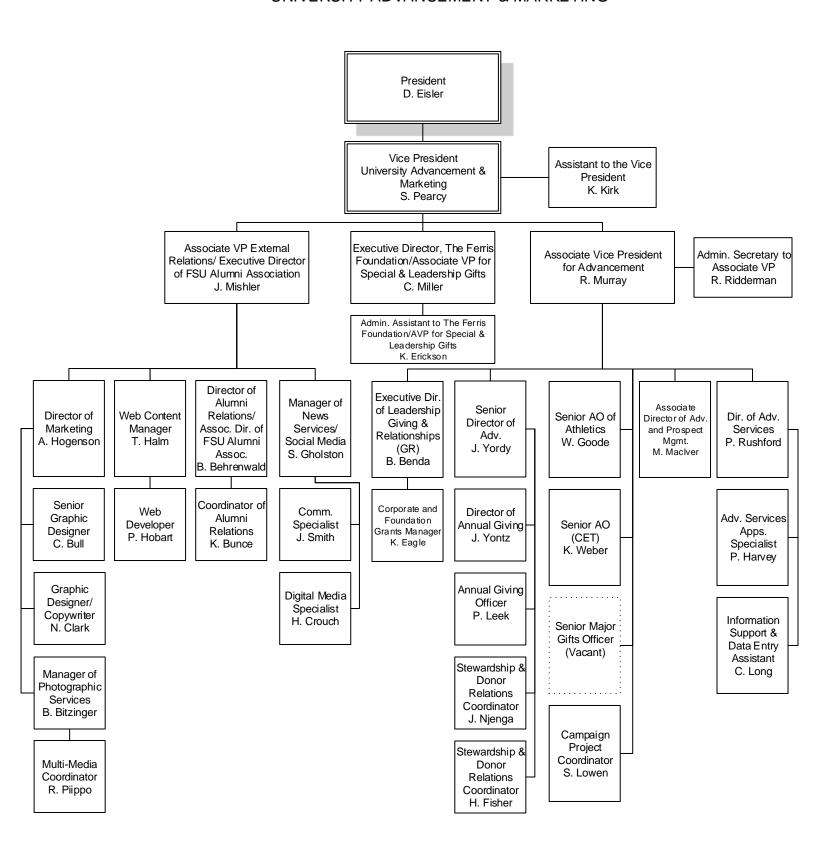


STUDENT AFFAIRS DIVISION

#### STUDENT LIFE



#### UNIVERSITY ADVANCEMENT & MARKETING



# <u>ALUMNI</u>

#### **ALUMNI BY STATE 2018**

Alabama	280	Missouri	410
Alaska	200	Montana	156
Arizona	1,459	Nebraska	117
Arkansas	163	Nevada	392
Armed Forces California	17	New Hampshire	119
Armed Forces Florida	3	New Jersey	261
Armed Forces New York	53	New Mexico	184
California	2,186	New York	694
Colorado	1,238	North Carolina	1,449
Connecticut	194	North Dakota	65
Delaware	59	Ohio	2,058
District of Columbia	54	Oklahoma	193
Florida	4,204	Oregon	356
Georgia	1,237	Pennsylvania	625
Hawaii	123	Rhode Island	33
Idaho	118	South Carolina	749
Illinois	3,148	South Dakota	78
Indiana	2,157	Tennessee	876
Iowa	281	Texas	2,098
Kansas	190	Utah	149
Kentucky	385	Vermont	55
Louisiana	125	Virginia	848
Maine	90	Washington	620
Maryland	434	West Virginia	89
Massachusetts	303	Wisconsin	1,603
Michigan	134,112	Wyoming	101
Minnesota	738		
Mississippi	84	TOTAL	168,013

Source: University Advancement & Marketing

#### **ALUMNI BY COUNTRY 2018**

Canada		Congo	2	Japan	106	Russia	1
Alberta	38	Costa Rica	7	Jordan	1	Saudi Arabia	270
British Columbia	46	Cote D'Ivoire	1	Kenya	16	Senegal	1
Canada	4	Croatia	1	Kuwait	12	Singapore	1
Manitoba	32	Cyprus	1	Lebanon	6	South Africa	6
New Brunswick	2	Denmark	3	Liberia	1	South Korea	146
Nova Scotia	3	Dominica	1	Liechtenstein	1	Spain	12
Ontario	386	Ecuador	1	Malawi	1	Sri Lanka	5
Quebec	10	Egypt	2	Malaysia	24	Sudan	1
Saskatchewan	15	England	8	Mali	2	Swaziland	4
Total Canada	536	Finland	24	Mexico	11	Sweden	8
		France	51	Micronesia	1	Switzerland	7
Afghanistan	2	Gambia	1	Morocco	8	Syrian Arab Rep.	2
Africa	6	German Demo. Rep.	1	Myanmar	3	Taiwan	17
American Samoa	1	Germany	70	Nepal	18	Tanzania, United Rep	1
Australia	13	Germany, Fed Rep	3	Netherlands	64	Thailand	54
Austria	6	Ghana	4	Netherlands Antille	16	Trinidad & Tobago	1
Bahamas	4	Great Britain & N. Ire	1	New Zealand	5	Turkey	27
Bahrain	1	Greece	4	Niger	2	United Arab Emirate	10
Bangladesh	2	Guam	3	Nigeria	40	United Kingdom	30
Barbados	3	Guatemala	2	North Korea	9	Vatican City	1
Belgium	1	Honduras	3	Norway	3	Venezuela	5
Belize	3	Hong Kong	8	Nor. Mariana Islands	1	Vietnam	26
Bermuda	1	Hungary	2	Oman	2	Virgin Islands	13
Bolivia	2	Iceland	1	Pakistan	9	West Indies Fed.	3
Botswana	80	India	235	Panama	4	Yemen	1
Brazil	13	Indonesia	10	Papua New Guinea	1	Yemen, Sanaa	1
British Virgin Islands	2	Iran	1	Peru	1	Zambia	18
Burkina FASO	1	Iraq	1	Phillippines	1	Zimbabwe	2
Burma	2	Ireland	1	Portugal	1		
Cameroon	1	Israel	4	Puerto Rico	10		
China, Peoples Rep.	80	Italy	1	Qatar	1		
Columbia	12	Jamaica	3	Romania	3		
				TOTAL OF ALL COUNTR	ES INCLUI	DING CANADA	2,291

Source: University Advancement & Marketing

#### **ALUMNI BY COLLEGE 2018**

	Active <u>Alumni</u>	Total <u>Alumni</u>
Arts & Sciences	21,107	26,176
Business	45,591	51,926
Education & Human Services	22,514	23,613
Engineering Technology	33,457	35,445
Health Professions	22,272	22,800
Kendall College of Art & Design	10,552	10,804
Michigan College of Optometry at FSU	2,095	2,167
Pharmacy	7,143	9,930
Professional & Technological Studies	716	717
University College	6,957	6,977
TOTAL	172,404	190,555

**Total Donations - Fiscal Year 2018** 

\$12,813,607

Numbers may be duplicated if a degree was earned from more than one college.

Active Alumni includes everyone except deceased alumni.

Total Alumni includes deceased alumni.

Source: University Advancement & Marketing

#### **PLACEMENT RATES**

Categories	<u>2012-13</u>	<u>2013-14</u>	<u>2014-15</u>	<u>2015-16</u>	<u>2016-17</u>
Placement rate includes graduates who are continuing their education or are employed.	85%	88%	88%	96%	94%
Graduates in the job market who found jobs.	85%	86%	90%	89%	89%
Graduates who found jobs, employed in their field.	75%	89%	78%	89%	89%
Response rate of graduates completing the Graduate Follow-Up Survey.	27%	27%	24%	29%	18%

Respondents who are working and continuing their education concurrently are reported in both of these categories. The placement rate includes individuals only once and does not include those not seeking employment.

 Categories
 2012-13
 2013-14
 2014-15
 2015-16
 2016-17

 Associate Degree graduates continuing their education at Ferris State. \*
 47%
 49%
 46%
 47%
 53%

Source: Office of Institutional Research & Testing

<sup>\*</sup>Based on 4th Day Headcount

#### RECIPIENTS OF ALUMNI AWARDS

Since 1956, Commencement week activities have included the presentation by the Ferris State University Alumni Association of Distinguished Alumni Awards recognizing exceptional career success and noteworthy fidelity and devotion to the University. Recipients from 1966-2016:

1967 <u> 1978</u> 1989 2012 Albert F. Cleveland Ruth Gibson Butler Albert J. Coudron Robert S. Buckingham Karl Huffman Leonard W. Gopp Ron Nichols Roy A. Darling Kenneth W. Kirk John D. Chinonis James C. Finney, Sr. Robert C. Redman George J. Menoutes Robyn D. Myers **George Nicolas** Robert K. Scranton Willard J. Nash <u> 1979</u> Jerry R. Tubbs Terrence Rollins Peggy A. Frazier Hazel Seaba Norman E. Borgerson Thomas P. Scholler Philip E. Hoffman John C. Bond Teresa Szymanski Ann W. Sawasky Lee A. Westberg Dennis B. Lerner Joseph J. Corcoran II 2013 Reuben E. Trippensee 1980 Roger G. Stoll James B. Meyer Terry Berden E. Elaine Davies Clinton L. Swinehart Mike Suman 1969 2003 Carroll Boutell Kuno Hammerberg 1991 William J. Buckingham 2014 Elmon Cataline John F. Mangrum Darroll Z. Howard Suzette Compton Matthew Bissett 1970 Jane Reagan Jones Steven London 1981 2004 Charles E. Fairman Alvin L. Burridge Kenneth E. McCourt Mark E. Alley Vivian Pickard **Ethel Taylor Pierce** Floyd E. Curtis 1992 Stephen R. Ehardt **Andrew Young** Avis J. Ericson Paul E. Boyer Dr. Gary Kadlec John Stahlin 2015 1982 Richard E. Hurst **Richard Sauve Denise Beachy** Stanley J. Byington Howard L. Dell Carolyn C. Kilpatrick 2005 David Frian Gerald McKessy Jack M. Newcomb James Middaugh Dick Dolack Kenneth Friar **Raymond Sines** Rena D. Westra 1993 Randy Seaman Carolyn 'Carrie' Germain <u> 1983</u> Eugene A. DeFouw Amy Proos <u> 1972</u> 2006 Clarence Freeman Douglas W. Call Douglas P. Johnson Terrence G. Gohl 2016 **Delbert Long** Darnell E. Cole Barbara L. Ottinger Ken Lawless **Kevin Cross** Margaret Ethel Denise Mary Garvelink Ramsay Wardrop Louis M. Sesti 2007 Elton "Ott" Gingrich Kurt A. Barrett Matt Nawrocki 1973 1994 Bert C. Brennan 1984 Joseph C. Barney, Jr. Emily F. Hancock Jeff Rowe Richard C. Andersen Vernita Burrows Albert B. Doherty, III 2008 Jon Sprague John W. Spicer Edmund D. Farhat R. Thomas Cook Brian F. Barry <u>2017</u> **Billy Hawkins** Fred A. Westerman Kenneth J. Hicks Michael J. Bettiga Kenneth Hoexum 1974 1985 Robert N. Tenney Paul T. Doyle David Kendall Frank Curtis Jean D. Deupree 1995 David L. Stickles Kimberly Ridings Jerome Schwind Phillip Runkel Arnold L. Johnson William Adrian 2009 Colin Smith Bruce N. Parsons Jack Bates Ronald Mahoney 2018 Mark Beiderwieden 1975 1986 John Bradac Tim Moore Rex O. Graff Richard L. Antonini Lawrence Marfechuk Mary Jane Thomson Brendan Locke Fred Schnarr Bertil G. Carlson **Ronald Snead** 2010 Linda Meewenberg Chester I. Williams Raymond Baker Kenneth L. Cook 1996 Thomas Norris David V. Dellar Richard Shaw 1976 lack D. Lewis **Brent Knight** S. John Byington James Rhodes 1987 1997 Gerald L. DeHaan Roger W. Anderson John Wheeler Mark Swan Clare G. Johnson Maurice Q. Bectel John Trestrail III <u> 1998</u> H. James Renaud H. Kearney Walters Steve Harvey 2011 1988 Richard L. Antonini II 1977 1999 James R. Hess Marjorie L. Fleming Jerry Woodcock John Matlock Florence I. Holden Gordon E. Kamstra 2000 Curt McAllister Robert J. Norsworthy Daniel F. Niccolai Charles E. Lippert

The Pacesetter Award recognizes alumni who have been in the job field up to 13 years with exceptional success. Recipients are:

2002 2006 2009 2013 2017 Mechele A. Churchfield William Davis Shaun Phillips Carlvin Dorvilier Scott French Michael Travis Kathy LeMieux **Heather Schalk** Scotty Kehoe Scott M. Mark **Douglas Searles** Javier Olvera 2003 2007 Mimi Miles James P. Chenier Keith Guy 2010 2018 2014 Mary Lee Pakieser Barbara Horn James Maher Mark Langowski Michael DeBolt Michael Moll 2011 **David Stevens** Kristin O'Brien 2004 Bradley A. Henion Scott Seifferlein Jason Mitchell 2015 Elizabeth Wirgau Kenneth W. Mance 2008 Ryan Pohl **Emily Coles** Mathew M. Vivona Michael J. Oxner Corey Wiggins Kristian Schroder 2012 2005 2016 Mark Guindon Jessica Wortley Adler Jonathan Barrera Mikulich Michael Pung David Cox Michael Noble

Recco Richardson

Source: University Advancement and Marketing

George H. Ryan, Sr.

# FINANCIAL AID

#### **FINANCIAL AID APPLICANTS & AID AWARDED**

**Total Eligible, Total Receiving Aid and Aid Totals** 

		Total Fall	Number of	Percent of	
		<b>Undergrads</b> in	Students	Total	Fall
	Applications	an Aid Eligible	Receving Any	<b>Receiving Any</b>	Undergrads
Aid Year	Received	Program	Aid	Aid	Total Aid
1213	27,930	12,713	10,863	85.4	147,690,000
1314	27,342	12,651	10,710	84.7	145,216,000
1415	26,150	12,625	10,635	84.2	146,954,000
1516	24,823	12,553	10,465	83.4	143,091,000
1617	23,556	11,998	9,964	83.0	135,111,000
1718*	26,242	11,525	9,665	83.9	133,350,000
1819**	25,017	10,971	9,003	82.1	124,243,000

#### **Type of Aid Awarded**

	Pell	Pell Grant		sed Aid	Tuition Incenti	ve Program
				Percent of		Percent of
Aid Year	Student Count	<b>Percent of Total</b>	Student Count	Total	<b>Student Count</b>	Total
1213	5,524	43.5	8,603	67.7	1,072	8.4
1314	5,467	43.2	8,387	66.3	1,200	9.5
1415	5,444	43.1	8,159	64.6	1,274	10.1
1516	5,255	41.9	7,869	62.7	1,412	11.2
1617	4,722	39.4	7,274	60.6	1,425	11.9
1718*	4,718	40.9	7,163	62.2	1417	12.3
1819**	4,318	39.4	6,476	59.0	1576	14.4

#### **First Generation Students**

	First Generation College				
Aid Year	Student Count	Percent of Total			
1213	3,538	28			
1314	3,474	27			
1415	3,417	27			
1516	3,247	26			
1617	2,890	24			
1718*	2,749	24			
1819**	2,481	23			

<sup>\*1718</sup> Updated from prior year to include Spring 2018 and Summer 2018 terms.

Source: The Financial Aid Office

<sup>\*\*1819</sup> Statistics are preliminary and will be finalized next year.

#### **FINANCIAL AID DISBURSEMENTS 2017-2018**

	<u>Undergraduate</u>		<u>Graduate</u>		<u>Total</u>	
	Student		Student		Student	
<b>Fund Source</b>	Count	Paid	Count	Paid	Count	Paid
Federal	8,708	\$84,659,255	867	\$20,626,828	9,575	\$105,286,083
State	2,330	\$9,499,461	6	\$31,414	2,336	\$9,530,875
Institutional	6,684	\$27,642,520	263	\$1,509,831	6,947	\$29,152,351
Private *	1,452	\$3,668,220	294	\$880,655	1,746	\$4,548,875
Other	1,217	\$11,473,562	91	\$1,027,364	1,308	\$12,500,926
<b>GRAND TOTAL</b>		\$136,943,018		\$24,076,092		\$161,019,110

<sup>\*</sup> Includes scholarships that students bring with them (e.g. Lion's Club, Boy Scouts, etc.)

#### **STUDENT LOAN DEBT**

Graduating Cohort	Student Count	Total Cumulative Loan Debt	Cumulative Federal Loan Debt	Percent Borrowers	Percent Federal Borrowers
2012-2013	747	37,325	28,600	81	80
2013-2014	773	35,720	28,300	83	82
2014-2015	736	35,660	27,870	82	82
2015-2016	807	35,710	28,400	76	76
2016-2017	858	35,606	27,571	78	77
2017-2018	876	36,525	27,860	76	75

Cumulative Loan Debt of Students Graduating with a Bachelor's Degree as reported on the Peterson's Annual Survey of Undergraduate Financial Aid.

Average debt includes only students who borrowed.

Includes only students who entered Ferris as FTIACs, and maintained enrollment until graduation with a first bachelor's degree.

Does not include parent loans.

#### THREE-YEAR OFFICIAL COHORT DEFAULT RATE

Entered	
Repayment	Default Rate
Fiscal Year 2011	9.5%
Fiscal Year 2012	7.6%
Fiscal Year 2013	6.3%
Fiscal Year 2014	7.3%
Fiscal Year 2015	7.3%

Percent of borrowers who defaulted within 3 years of entering repayment (US Dept of Educ)

Source: The Financial Aid Office

# **BUDGET**

## FERRIS STATE UNIVERSITY FY 2018-19 GENERAL FUND OPERATING BUDGET

(AMOUNTS IN MILLIONS)

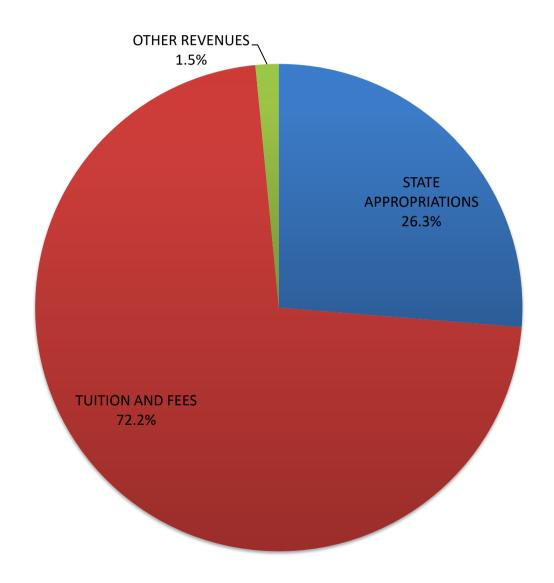
<u>REVENUES</u>	FY 2018-19 OPERATING BUDGET
STATE APPROPRIATIONS	\$55.0
TUITION/FEES	\$150.9
OTHER REVENUES	\$3.2
TOTAL REVENUE	\$209.1
EXPENDITURES	
COMPENSATION	\$148.0
OPERATING EXPENSE	\$35.8
STUDENT ASSISTANCE	\$25.3
TOTAL EXPENDITURES	\$209.1
REVENUE/EXPENDITURE NET	\$0

Source: Office of Budgetary Planning & Analysis, General Fund Operating Budget FY- 18/19

### FERRIS STATE UNIVERSITY FY 2018-19 REVENUE SUMMARY

(AMOUNTS IN MILLIONS)

	AMOUNT	PERCENT
STATE APPROPRIATIONS	\$55.0	26.3%
TUITION AND FEES	\$150.9	72.2%
OTHER REVENUES	<u>\$3.2</u>	<u>1.5%</u>
TOTAL	\$209.1	100%

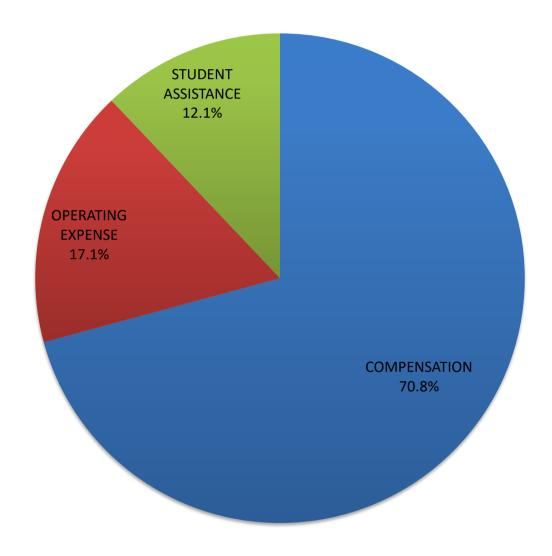


Source: Office of Budgetary Planning & Analysis, General Fund Operating Budget FY- 18/19

### FERRIS STATE UNIVERSITY FY 2018-19 EXPENDITURE SUMMARY

(AMOUNTS IN MILLIONS)

	AMOUNT	PERCENT
COMPENSATION	\$148.0	70.8%
OPERATING EXPENSE	\$35.8	17.1%
STUDENT ASSISTANCE	<u>\$25.3</u>	<u>12.1%</u>
TOTAL	\$209.1	100%



Source: Office of Budgetary Planning & Analysis, General Fund Operating Budget FY- 18/19

# **FACILITIES**

#### FERRIS STATE UNIVERSITY PLANT OPERATIONAL SERVICES

#### STATEMENT OF FACILITIES AT THE BIG RAPIDS CAMPUS

NUMBER		SQUARE	CUBIC	YEAR CONSTRUCTED
OF BUILDINGS	GENERAL FUNDED FACILITIES	FEET	FEET	OR IMPROVED
OI BOILDINGO	SENERAL I GNDED I AGIEITIEG		11	OK IIIII KOVED
1.00	ALUMNI BUILDING	34,600	510,000	1929
1.00	ARTS/SCIENCE COMMONS	79,259	1,054,984	1996-99
1.00	ATHLETIC TRAINER BUILDING	756	6,297	2017
1.00	AUTOMOTIVE CENTER	77,000	1,235,400	1956-88
1.00	BISHOP HALL	50,900	480,600	1968-87
1.00	BUSINESS BUILDING	90,600	700,000	1970
1.00	CARRILON TOWER	100	4,900	1968
1.00	CREATIVE ARTS	7,200	93,900	1965
1.00	DEPARTMENT OF PUBLIC SAFETY	400	3,200	1959-83-99-03
1.00	ELASTOMER/PLASTICS CENTER	43,392	510,555	1987-99
0.67	EWIGLEBEN SPORTS COMPLEX	76,600	1,280,806	1974-82-99
1.00	FLITE LIBRARY	173,484	2,081,800	2001
1.00	GENERAL SERVICES ANNEX	15,282	320,922	2005
1.00	GENERAL SERVICES BUILDING	28,571	518,885	1984-88-05
3.00	GENERAL SERVICES GROUNDS	7,232	80,856	1979-06
1.00	GRANGER CENTER (CTC)	75,298	1,358,200	1962-03
0.50	HEALTH CENTER (50%)	9,200	91,250	1959-67
1.00	HEAVY EQUIPMENT TECHNOLOGY	52,000	1,188,000	1987
1.00	INSTRUCTIONAL RESOURCE CENTER	61,425	683,800	1969-2008
1.00	JOHNSON HALL	33,600	328,600	1959
1.00	MCKESSY BARN	2,000	36,000	1989
1.00	MCKESSY HOUSE	2,800	23,000	1989-97
1.00	MICHIGAN COLLEGE OF OPTOMETRY	86,104	11,193,520	2010
1.00	MUSIC CENTER	10,000	137,900	1962
1.00	NORTH STORAGE FACILITY	10,711	152,900	2001
1.00	PARSON'S FIRING RANGE	576	4,608	2018
1.00	PHARMACY BUILDING	62,200	1,214,300	1972
1.00	POWER PLANT	19,900	421,900	1955-88
1.00	PRAKKEN BUILDING	42,100	503,900	1952
1.00	SCIENCE BUILDING	109,148	1,697,000	1955-67-97-99
1.00	SCIENCE CHILLER COMPLEX	3,200	57,600	2010
1.00	STARR BUILDING	86,400	1,607,200	1962-96
1.00	STUDENT RECREATION CENTER	123,854	2,584,688	1962-99-2018
1.00	SWAN BUILDING	220,634	3,095,864	1966-88-2004-2018
1.00	TIMME CRT FOR STUDENT SERVICES	59,179	752,227	1967-02
1.00	TOP TAGGART WHEELER PAVILION	10,593	152,000	2001
1.00	VFS ALLIED HEALTH BUILDING	67,400	1,493,800	1979
1.00	WEST BUILDING	23,700	292,500	1952-85
1.00	WEST COMMONS	19,800	269,300	1968
40.17	TOTAL GENERAL FUNDED	1,877,198	38,223,162	

#### FERRIS STATE UNIVERSITY PLANT OPERATIONAL SERVICES

#### STATEMENT OF FACILITIES AT THE BIG RAPIDS CAMPUS

NUMBER OF BUILDINGS	NON-GENERAL FUNDED FACILITIES	SQUARE FEET	CUBIC FEET	YEAR CONSTRUCTED OR IMPROVED
2.00	DOND HALL	00.500	000 400	4000
2.00	BOND HALL BROPHY HALL	90,500	820,400	1966 1962
1.00		47,000	482,750	
1.00	CLARK HALL	41,500	360,900	1960
1.00	COPY CENTER PERRY STREET	2,070	30,015	2006
3.00	CORPORATE & PROF DEVELOP CTR	16,836	192,612	1985-87
1.00	CRAMER HALL	91,700	824,700	1969
3.00	EAST CAMPUS SUITES	107,910	971,190	2011
1.00	HALLISY HALL	44,700	406,000	1958
0.50	HEALTH CENTER (50%)	9,200	91,250	1959-67
1.00	HENDERSON HALL	44,900	405,500	1965
0.33	ICE ARENA	69,460	980,570	1974-99
1.00	KATKE GOLF CART STORAGE	2,800	27,600	1984
1.00	KATKE GOLF CLUB HOUSE	5,700	57,000	2000
1.00	KATKE GOLF MAINTENANCE BLD.	3,200	44,800	1974
1.00	KNOLLCREST COMMONS	11,094	292,860	1961
1.00	MCNERNEY HALL	47,000	482,750	1962
1.00	MERRILL HALL	51,700	515,050	1961
1.00	MILLER HALL	47,382	444,245	1963
1.00	NORTH HALL	124,019	1,775,047	2017
1.00	PICKELL HALL	50,400	468,600	1964
1.00	PUTERBAUGH HALL	46,400	436,400	1965
1.00	RACQUET BALL FACILITY	50,884	1,244,000	1980-87-01
1.00	SOUTH COMMONS ROCK	34,020	418,937	1963-64-94-09
1.00	SOUTHWEST COMMONS	19,500	253,600	1965-86
1.00	SOUTHWEST POWER PLANT	2,200	33,200	1964
1.00	TAGGART HALL	47,800	450,600	1964
1.00	TRAVIS HALL	51,700	515,050	1961
1.00	UNIVERSITY CENTER	142,779	1,443,705	2015
1.00	VANDERCOOK HALL	41,500	386,350	1957-98
1.00	WARD HALL	41,320	407,260	1963
34.00	WEST CAMPUS APTS.	267,944	5,419,036	1995; 2016
1.00	WEST CAMPUS COMMUNITY BLDG.	5,785	52,000	1996
1.00	WOMEN'S SOFTBALL FACILITY	1,008	25,200	2001
69.83	TOTAL NON-GENERAL FUNDED	1,661,911	20,759,177	
110.00	GRAND TOTAL	3,539,109	58,982,339	

#### **BUILDING KEY**



#### **Driving Directions to Big Rapids Campus**

**Driving from East** (Detroit): Take I-96 West to Grand Rapids. Take US-131 North to Big Rapids, Exit 139. Turn right and follow Perry Street 1.7 miles to the last stop light which is State Street (Business Loop-131). Proceed straight through the stoplight into the main campus.

**Driving from East** (Flint): Take I-69 West to Lansing. Take I-96 West to Grand Rapids. Take US-131 North to Big Rapids, Exit 139. Turn right and follow Perry Street 1.7 miles to the last stop light which is State Street (Business Loop-131). Proceed straight through the stoplight into the main campus.

**Driving from East** (Mt. Pleasant): Take M-20 West to Big Rapids, turn south (left) on State Street. Follow State Street (which is Business Loop-131) and stay in the left lane. You will drive past Burger King (which is on your right). Turn left at the next stoplight (Perry Street), which is the main entrance to campus.

**Driving from North** (Cadillac): US-131 South to Big Rapids, Exit 139. Turn left and follow Perry Street 1.7 miles to the last stop light which is State Street (Business Loop-131). Proceed straight through the stoplight into the main campus.

**Driving from North** (Old US-131): Continue on Old US-131 (which is State Street), stay in the left lane. You will drive past Burger King (which is on your right). Turn left at the next stoplight (Perry Street), which is the main entrance to campus.

**Driving from South** (Grand Rapids and Kalamazoo): US-131 North to Big Rapids, Exit 139. Turn right and follow Perry Street 1.7 miles to the last stop light which is State Street (Business Loop-131). Proceed straight through the stoplight into the main campus.

**Driving from West:** Take M-20 East to Stanwood and then US-131 North to Big Rapids, exit 139. Turn right and follow Perry Street 1.7 miles to the last stop light which is State Street (Business Loop-131). Proceed straight through the stoplight into the main campus.

# MICHIGAN PUBLIC UNIVERSITIES

#### **ENROLLMENT MICHIGAN PUBLIC UNIVERSITIES**

	Fall 2014	Fall 2015	Fall 2016	Fall 2017	Fall 2018*
Central Michigan University	27,069	26,968	24,445	23,335	21,605
Eastern Michigan University	22,261	21,634	21,105	20,313	18,838
Ferris State University	14,600	14,715	14,187	13,798	13,250
Grand Valley State University	25,094	25,325	25,460	25,049	24,677
Lake Superior State University	2,260	2,142	2,229	2,138	2,160
Michigan State University	50,085	50,543	50,344	50,019	50,351
Michigan Tech University	7,140	7,242	7,270	7,319	7,203
Northern Michigan University	8,781	8,303	7,750	7,612	7,595
Oakland University	20,004	20,261	20,012	19,333	19,309
Saginaw Valley State University	9,829	9,766	9,165	8,662	8,536
University of Michigan - Ann Arbor	43,625	43,651	44,718	46,002	46,716
University of Michigan - Dearborn	9,193	9,083	9,131	9,339	9,468
University of Michigan - Flint	8,574	8,470	8,044	7,836	7,532
Wayne State University	27,578	27,222	27,298	27,089	27,053
Western Michigan University	23,914	23,556	23,252	22,894	22,562

Note: Fall numbers are from MASU Enrollment Report. Fall 2012-Fall 2016 were updated to match MASU Enrollment Report.

Source: Budget Office

<sup>\*</sup>Enrollment numbers are Preliminary and will be finalized next year.

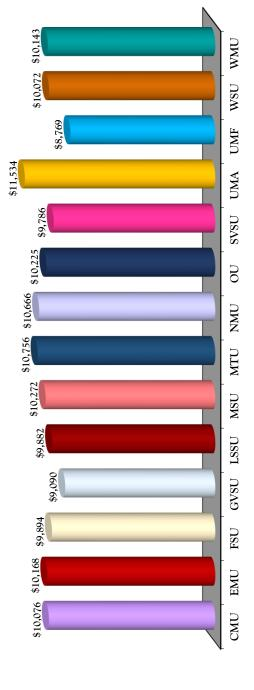
# BUDGETARY PLANNING AND ANALYSIS SUMMARY OF 2018-19 TUITION & FEES AND ROOM & BOARD MICHIGAN PUBLIC UNIVERSITIES

	FY-19 TUITION	TUITION RANK	FY-19 ROOM & BOARD	ROOM & BOARD RANK	FY-19 TOTAL COST	TOTAL COST RANK
Central Michigan University	\$12,960	5	\$10,076	7	\$23,036	6
Eastern Michigan University	\$12,708	8	\$9,627	12	\$22,335	9
Ferris State University	\$12,630	9	\$9,894	9	\$22,524	8
Grand Valley University	\$12,484	10	\$9,090	13	\$21,574	12
Lake Superior University	\$12,090	12	\$9,882	10	\$21,972	10
Michigan State University	\$14,523	3	\$10,272	4	\$24,795	3
Michigan Tech University	\$15,646	1	\$10,756	2	\$26,402	2
Northern Michigan University	\$10,983	14	\$10,666	3	\$21,649	11
Oakland University	\$12,893	7	\$10,225	5	\$23,118	5
Saginaw Valley University	\$10,308	15	\$9,786	11	\$20,094	14
University of Michigan	\$15,262	2	\$11,534	1	\$26,796	1
University of Michigan - Dearborn	\$12,930	6	\$0	N/A	N/A	N/A
University of Michigan - Flint	\$11,820	13	\$8,769	14	\$20,589	13
Wayne State University	\$13,347	4	\$10,072	8	\$23,419	4
Western Michigan	\$12,483	11	\$10,143	6	\$22,626	7
UNWEIGHTED AVERAGE	\$12,871		\$10,057		\$22,924	

Note: FTIAC rates.

Source: MASU Tuition & Fees Report, State Universities of Michigan

# Annual Room and Board Costs FY 2019



		Five Year Trend	r Trend		
	FY '15	FY '16	FY '17	FY '18	FY '19
CMU	\$8,780	\$80'6\$	\$9,406	\$9,736	\$10,076
EMU	8,940	9,344	9,592	10,168	10,168
FSU	9,168	9,434	9,652	9,894	9,894
GVSU	8,200	8,360	8,740	000'6	060'6
NSS1	8,987	9,290	9,442	9,594	9,882
MSU	9,154	9,474	9,734	9/6′6	10,272
UTM	9,516	9,857	10,105	10,477	10,756
NMU	8,954	9,286	9,838	10,328	10,666
ΩO	8,895	9,250	9,620	9,910	10,225
SVSU	8,400	8,600	9,236	9,378	9,786
UMA	10,246	10,554	10,872	11,198	11,534
UMF	7,911	9,527	8,178	8,437	8,769
WSU	9,713	9,713	9,811	9,762	10,072
WMU	8,943	9,238	9,561	9,848	10,143

Source: Office of Budgetary Planning & Analysis/MASU Tuition & Fees Report

Note: Based on FTIAC Tuition Rates

11,820

13,097

12,729

12,269

15,262 12,930

14,826

14,402

13,856 11,304 10,458 11,814 11,329

13,486

UMA

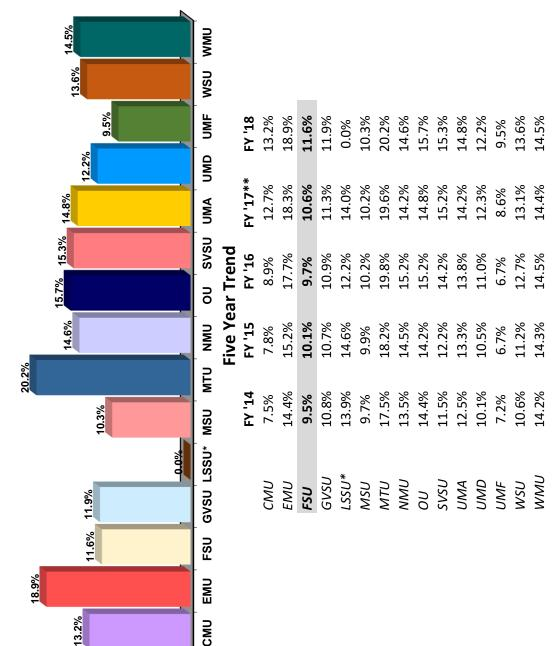
10,952 10,138 11,448

UMD UMF

12,472 11,334

12,032 10,884

Financial Aid as a Percent of Total General Fund Spending FY 2018

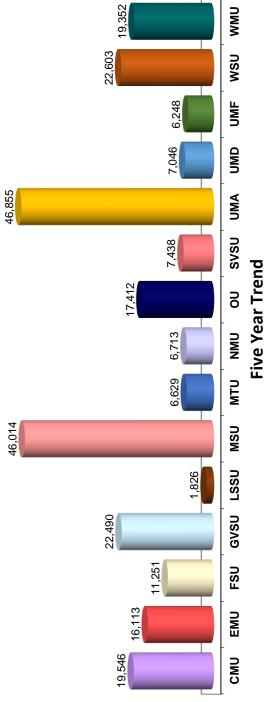


Source: Office of Budgetary Planning & Analysis

CMU

<sup>\*\*</sup>FY17 adjusted based on current HEIDI data. \*LSSU - Data for FY18 not available

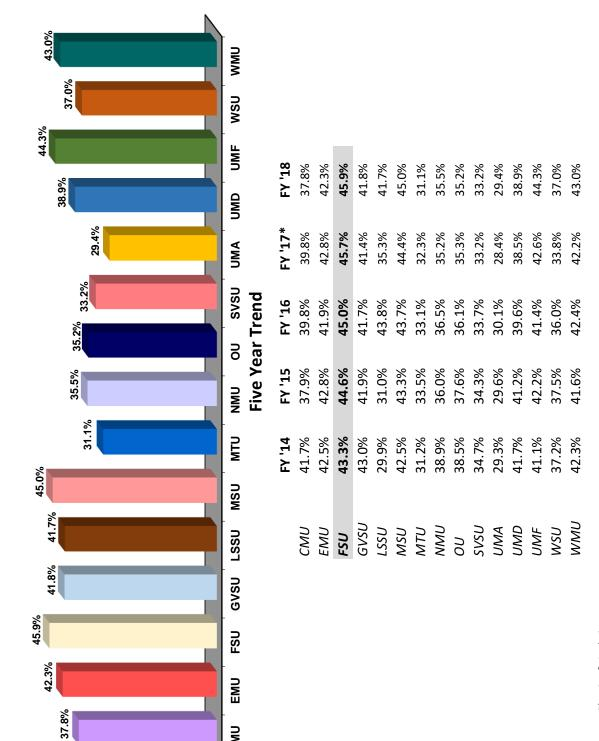
Full-Year Equated Students FY 2018



	FY '14	FY '15	FY '16	FY '17	FY '18
CMU	20,891	21,278	20,804	20,203	19,546
EMU	18,358	17,493	17,226	16,725	16,113
FSU	12,141	12,134	12,127	11,637	11,251
GVSU	22,181	22,446	22,705	22,871	22,490
NSS7	2,174	2,113	1,976	1,930	1,826
MSU	45,959	46,138	46,248	45,947	46,014
UTM	6,474	6,501	6,728	6,651	6,629
NMU	8,031	7,716	7,383	6,891	6,713
no	17,088	17,409	17,841	17,864	17,412
SVSU	8,824	8,540	8,321	7,895	7,438
UMA	43,832	43,817	43,693	45,735	46,855
UMD	6,648	6,738	6,782	6,904	7,046
UMF	6,895	6,904	969′9	6,440	6,248
WSU	22,643	22,444	22,344	22,510	22,603
WMU	20,593	20,318	19,907	19,508	19,352

Source: Office of Budgetary Planning & Analysis \*\*FY17 adjusted based on current HEIDI data.

Instruction as a Percent of Total General Fund Spending FY 2018



Source: Office of Budgetary Planning & Analysis \*FY17 adjusted based on current HEIDI data.

CMC

Source: Office of Budgetary Planning & Analysis

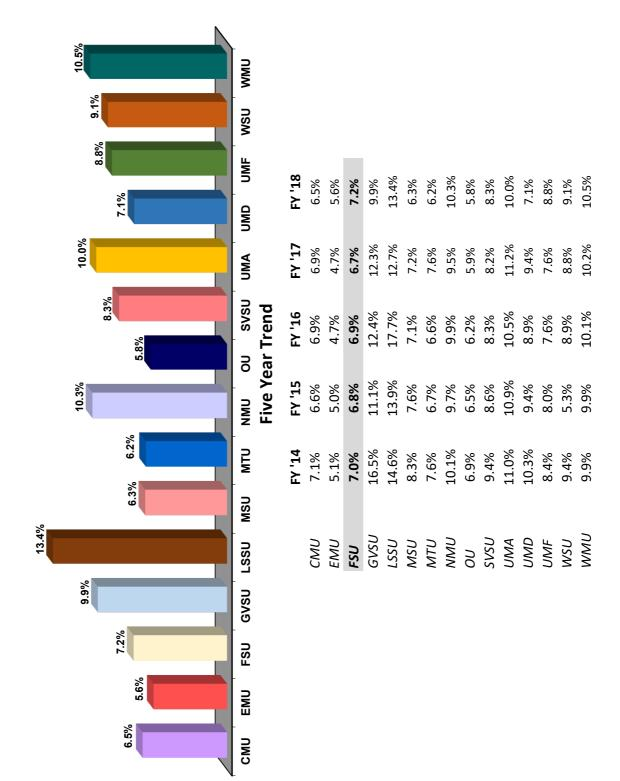
\$8,517

\$8,220

\$7,666

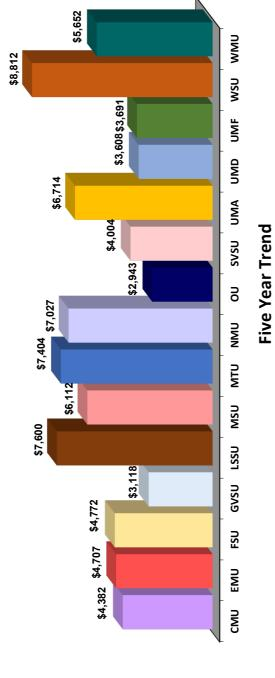
\$7,328

Plant Spending as a Percent of Total General Fund Spending FY 2018



Source: Office of Budgetary Planning & Analysis

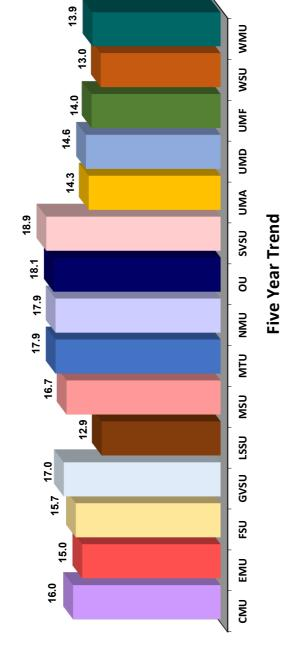
# State Appropriations per FYES FY 2018



	FY '14	FY '15	FY '16	FY '17	FY '18
CMU	\$3,520	\$3,718	\$3,889	\$4,154	\$4,382
EMU	\$3,665	\$4,103	\$4,228	\$4,400	\$4,707
FSU	\$3,759	\$4,045	\$4,142	\$4,491	\$4,772
GVSU	\$2,607	\$2,813	\$2,864	\$2,983	\$3,118
NSS7	\$5,626	\$6,049	\$6,672	\$7,030	\$7,600
MSU	\$5,431	\$5,731	\$5,796	\$6,004	\$6,112
MTU	\$6,715	\$7,064	\$6,935	\$7,232	\$7,404
NMO	\$5,198	\$5,738	\$60′9\$	\$6,719	\$7,027
OO	\$2,672	\$2,778	\$2,780	\$2,794	\$2,943
SVSU	\$2,945	\$3,233	\$3,379	\$3,688	\$4,004
UMA	\$6,371	\$6,737	\$6,853	\$6,748	\$6,714
UMD	\$3,386	\$3,516	\$3,538	\$3,593	\$3,608
UMF	\$2,892	\$3,091	\$3,250	\$3,501	\$3,691
WSU	\$8,099	\$8,489	\$8,564	\$8,710	\$8,812
WMU	\$4,724	\$5,057	\$5,232	\$5,508	\$5,652

Source: Office of Budgetary Planning & Analysis

Student-to-Faculty Ratio FY 2018



	FY '14	FY '15	FY '16	FY '17	FY '18
CMU	15.8	16.6	15.0	15.6	16.0
EMU	15.6	14.1	14.6	14.9	15.0
FSU	16.2	16.0	15.9	15.7	15.7
GVSU	17.8	17.5	17.6	17.5	17.0
NSS1	16.5	12.2	12.6	13.1	12.9
MSU	18.3	17.8	16.1	16.7	16.7
MTU	16.1	16.3	17.1	18.0	17.9
NMU	21.0	18.3	18.4	18.2	17.9
ΩO	18.8	18.6	17.4	18.4	18.1
SVSU	20.2	20.1	19.1	18.7	18.9
UMA	14.7	14.4	13.9	14.3	14.3
UMD	14.8	14.6	14.7	14.7	14.6
UMF	15.7	15.2	14.2	14.4	14.0
WSU	12.5	13.0	12.1	14.0	13.0
NMC	14.5	14.8	13.6	14.0	13.9

Source: Office of Budgetary Planning & Analysis

#### Ferris State University Non-Discrimination Statement

Ferris State University does not discriminate on the basis of race, color, religion or creed, national origin, sex, sexual orientation, gender identity, age, marital status, veteran or military status, height, weight, protected disability, genetic information, or any other characteristic protected by applicable State or federal laws or regulations in education, employment, housing, public services, or other University operations, including, but not limited to, admissions, programs, activities, hiring, promotion, discharge, compensation, fringe benefits, job training, classification, referral, or retention. Retaliation against any person making a charge, filing a legitimate complaint, testifying, or participating in any discrimination investigation or proceeding is prohibited.

Students with disabilities requiring assistance or accommodation may contact Educational Counseling & Disabilities Services at (231) 591-3057 in Big Rapids, or the Director of Counseling, Disability & Tutoring Services for Kendall College of Art and Design at (616) 451-2787 ext. 1136 in Grand Rapids. Employees and other members of the University community with disabilities requiring assistance or accommodation may contact the Human Resources Department, 420 Oak St., Big Rapids, MI 49307 or call (231) 591-2150.

Inquiries and complaints of disability discrimination may be addressed to the 504 Coordinator/Educational Counselor, 901 S. State St., Starr 313, Big Rapids, MI 49307 or by telephone at (231) 591-3057. Other inquiries or complaints of discrimination may be addressed to the Director of Equal Opportunity, 120 East Cedar St., Big Rapids, MI 49307 or by telephone at (231) 591-2152; or Title IX Coordinator, 805 Campus Dr., Big Rapids, MI 49307, or by telephone at (231) 591-2088. On the KCAD Grand Rapids campus, contact the Title IX Deputy Coordinator, 17 Fountain St., Grand Rapids, MI, (616) 451-2787 ext. 1113.

#### **Reference:**

Ferris State University Board Policy Part 7. Equal Opportunity and Non-Discrimination Policy, Subpart 7-3