

MUSKEGON MONTESSORI ACADEMY FOR ENVIRONMENTAL CHANGE

2950 Mccracken Norton Shores, MI 49441



School Leader: Alisha DuBois Grades Served: PreK-8 Year Opened: 2013

Current Charter Contract Term: 2013-2018 Educational Service Provider: MIChoice

Resident District: Mona Shores Public School District

2016-17 Total Revenue: \$1,147,461 2016-17 Total Expenditures: \$1,032,143 2016-17 Fund Balance \$181,659

Mission Statement

The mission of Muskegon Montessori Academy for Environmental Change is to allow each child to discover his/her learning potential, inborn talents, and love of learning by providing him/her with a limitless educational environment.

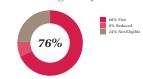
Ethnicity



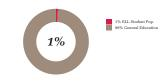
General & Special **Education Status**



Free & Reduced Price **Lunch Eligibility**



English Language Learners (ELL)



M-STEP Proficiency

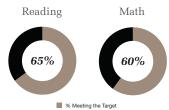
		Prior Year 2015-2016	Current Year 2016-2017		
Grade 3	ELA	*	76.5%	45.7%	44.1%
	Math	*	47.1%	53.8%	46.8%
Grade 4	ELA	*	*	49.3%	44.2%
	Math	*	*	49.2%	42.0%
Grade 5	ELA	*	*	48.7%	51.1%
	Math	*	*	30.9%	35.0%
Grade 6	ELA	54.5%	29.4%	40.3%	43.6%
	Math	27.3%	11.8%	34.6%	34.2%
Grade 7	ELA	45.5%	*	42.4%	44.8%
	Math	27.3%	*	42.2%	36.2%
Grade 8	ELA	*	*	45.2%	48.0%
	Math	*	*	41.2%	33.5%
Grade 11	ELA (SAT)			69.6%	60.3%
	Math (SAT)			45.3%	36.8%

MAP Growth Percentiles


	Conditional Gro READING	wth Percentile MATH
Grade 2	99.0	99.0
Grade 3	96.0	99.0
Grade 4	*	*
Grade 5	*	*
Grade 6	99.0	78.0
Grade 7	*	*
Grade 8	*	*

NWEA MAP Achievement

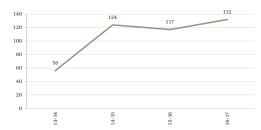
Average NWEA MAP achievement percentile ranking for all students grades 2 through 8



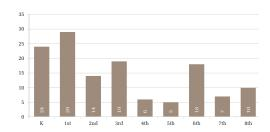
SAT Total Score



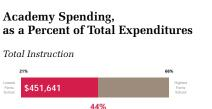
Enrollment by Year



Number of Students in Each Grade



Charter Contract Compliance




Total Business & Administration





Board Meetings, Attendance, &

Overall 100% Board 100% Academy 100%



3 VACANCIES DURING 2016-2017