# JNIVERSI

# FACT BOOK 2008 - 2009













January 2009

### Dear Colleague:

The Ferris State University Fact Book is an annual project conducted as a service to the university community by the Office of Institutional Research and Testing in the Division of Student Affairs. This 18th edition is a document designed to answer the most frequently asked questions about FSU.

The Fact Book is also available on the Ferris State University website. To access the current Fact Book as well as previous editions, go to <a href="www.ferris.edu">www.ferris.edu</a> and click on the Faculty/Staff link. Select Student Affairs and then select Institutional Research and Testing. Finally, click on Fact Book Downloads. As an alternative you can simply type in the word "Fact Book" in the search box located on the Ferris homepage.

We have enhanced the 2008-2009 Fact Book to include the following new items:

- Student Credit Hours (SCH) Produced By Campus
- Enrollment and Student Credit Hour (SCH) By Site
- Graduation Rates

Our appreciation is extended to the many offices that assisted us with the development of the information. Please do not hesitate to contact us if you have any questions. Thank you.

Melissa Lindsey Assistant Research Analyst

Mitzi Day Senior Research Analyst

Kristen Salomonson

Dean of Enrollment Services

Ferris State University
Division of Student Affairs
Office of Institutional Research and Testing
CSS 201
(231) 591-3803

### **TABLE OF CONTENTS**

GENERAL INFORMATION	
Mission Statement/History/Campus Size/Academic Divisions	. 1
Location/Educational Programs/Admissions	. 2
Accreditation	
Student Costs	. 4
Kendall Student Costs	. 5
Financial Aid/Career Resources/Student Employment & Career Services	
Educational & Career Counseling/Information Tech Services /Student Affairs	
Athletics/Sports/Cultural Events	. 8
College Of Professional And Technological Studies/Campus Media	
Corporate & Professional Development	
Library (FLITE)	
Library Statistics	
Kendall College of Art & Design	
Housing	
Points of Interest	
Gifts to the University	
Ferris State University Calendar	
Telephone Numbers (frequently used)	
Educational Grants and Scholarships/Institutional Loans	. 22
STUDENTS/ENROLLMENT	
Enrollment of Resident Students by County	27
Enrollment by State & Country	
Total Headcount Enrollment, Fall 1978-2008	
FYES Enrollment Per FTE Faculty	
5-Year Enrollment by College	
Percent of Students by College	
Enrollment Summary	
Comparative Enrollment Report by College	
SCH/FTE/FYES	
Comparative Fall Enrollment and SCH Production By Site	. 36
Total Headcount Enrollment Compared to FTE	
Ethnic Distribution	. 38
Ethnic Distribution by College	. 39
Enrollment by Program (Allied Health Sciences)	. 40
Enrollment by Program (Arts & Sciences)	
Enrollment by Program (Business)	
Enrollment by Program (College of Professional & Tech. Studies)	
Enrollment by Program (Education & Human Services)	
Enrollment by Program (Kendall College of Art & Design)	
Enrollment by Program (Michigan College of Optometry at FSU)	
Enrollment by Program (Pharmacy)	
Enrollment by Program (Technology)	
Enrollment by Program (University College)	
Retention Rates	
Graduation Rates	
FTIAC Fall to Fall Retention/Average Credits Taken/HSGPA & ACT Scores	
Student Credit Hours by College  Transfers	
Ago Cummon.	0Z

### **TABLE OF CONTENTS**

DEGREES	
Degrees Conferred by Program (Allied Health Sciences)	65
Degrees Conferred by Program (Arts & Sciences)	66
Degrees Conferred by Program (Business)	
Degrees Conferred by Program (Education & Human Services)	
Degrees Conferred by Program (Kendall College of Art & Design)	
Degrees Conferred by Program (College of Professional & Tech Studies)	
Degrees Conferred by Program (Michigan College of Optometry at FSU)	
Degrees Conferred by Program (Pharmacy)	
Degrees Conferred by Program (Technology)	
Degrees Conferred at FSU	
Approved Programs	/5
FACULTY/STAFF	
Full-time University Staff by Job Category & Gender	
Part-time University Staff by Job Category & Gender	
Total University Staff by Job Category & Gender	
Fall Faculty And Staff By Race/Ethnicity And Gender	82
Distinguished Teacher Awards	83
ORGANIZATIONAL CHARTS	
Board of Trustees	85
Executive Division	86
President's Council	87
Academic Affairs Division	88
Office of Academic Affairs	
Academic Affairs Division/College of Allied Health Sciences	
Academic Affairs Division/College of Arts & Sciences	
Academic Affairs Division/College of Business	
Academic Affairs Division/College of Education & Human Services	
Academic Affairs Division/Kendall College of Art & Design	
Academic Affairs Division/Library	
Academic Affairs Division/Michigan College of Optometry at FSU	
Academic Affairs Division/College of Pharmacy	
Academic Affairs Division/College of Technology	98
Academic Affairs Division/College of Professional and Technical Studies	
Academic Affairs Division/University College	
Administration and Finance Division (Kendall College of Art & Design)	
Governmental Relations & General Counsel Division	
Information Technology Administration	
Student Affairs Division	
Student Affairs Division/Enrollment Services	
University Advancement and Marketing Division	

### **TABLE OF CONTENTS**

ALUMNI	
Alumni Listing by State	109
Alumni by College	
Placement Rates	111
Recipients of Alumni Awards	
BUDGET	
FY 2008-2009 General Fund Operating Budget	113
Revenue Summary	114
Expenditure Summary	115
FACILITIES	
Summary of Facilities Owned or Rented by FSU (General Fund)	117
Summary of Facilities Owned or Rented by FSU (Non-General Fund)	
Ferris State University Campus Map	
MICHIGAN PUBLIC UNIVERSITY COMPARISONS	
Enrollment Michigan Public Universities	121
Full Year Equated Students FY 2008	
Student to Faculty Ratio FY 2008	
Summary of 2008-09 Tuition/Fees and Room/Board	
Annual Tuition and Required Fees FY 2008	125
Annual Room and Board Costs FY 2008	126
Faculty to Administrator Ratio FY 2008	127
Instructional Cost per Student FY 2008	128
State Appropriations per FYES FY 2008	129
Financial Aid as % of Total General Fund Spending FY 2008	130
Instruction as a % of Total General Fund Spending FY 2008	131
Plant Spending as a % of Total General Fund Spending FY 2008	132

# General Information

### MISSION STATEMENT

Ferris State University will prepare graduates who have met the high academic standards of our programs for current and future industrial and business needs of the state, the nation and the global market.

### HISTORY

Ferris State University is recognized for its career-oriented educational programs that are designed to meet the technology and work force demands of business and industry, the health-care professions, and society in general through applied research and practical education. Founded in 1884 on the concept of providing students with marketable skills, Ferris was established by Woodbridge N. Ferris (1853-1928), a distinguished Michigan educator and politician who served two terms as the state's governor and was elected a United States Senator. Ferris was a private institute until 1950, when it joined the state higher education system. The college obtained university status in 1987.

CAMPUS SIZE 880 acres

ACADEMIC DIVISIONS College of Allied Health Sciences

College of Arts and Sciences

College of Business

College of Education and Human Services

College of Pharmacy

College of Professional and Technological Studies

College of Technology

Kendall College of Art and Design Michigan College of Optometry at FSU

University College

### **LOCATION**

The Ferris State University campus is located in Big Rapids, a west central Michigan city of approximately 10,700 in the vacation-recreation region. In addition to being home of Ferris State University, Big Rapids is the county seat of Mecosta County. The 880 acre campus is readily accessible by the US-131 expressway and state highway M-20. Big Rapids is 55 miles north of Grand Rapids and within 200 miles of Chicago and Detroit.

### **EDUCATIONAL PROGRAMS**

Ferris offers more than 170 educational programs through the Colleges of Allied Health Sciences, Arts and Sciences, Business, Education and Human Services, Kendall College of Art and Design, Michigan College of Optometry at Ferris State University, Pharmacy, College of Professional and Technological Studies, Technology, and University College. These offerings lead to bachelor and associate degrees and certificates. Master degrees in Information Systems Management, Career and Technical Education, Criminal Justice, Business Administration, Curriculum and Instruction, Nursing, and Fine Arts are available. Ferris also offers doctorate degrees in Optometry and Pharmacy.

Each college encompasses a cluster of related programs that are targeted to prepare students for specific careers, responsible citizenship and lifelong learning. The colleges operate in facilities that have been specially designed and equipped to support their missions.

Ferris is a national leader in the development of the concept of laddering, which enables students to advance their careers by building on previous training. For example, an individual who has gained employment after completing a two-year degree may later seek career advancement by returning to Ferris and earning a bachelor degree. This concept also permits students to readily transfer into Ferris programs.

### **ADMISSIONS**

Current admission criteria for new students require all incoming freshmen students to submit ACT or SAT test scores along with official high school transcripts prior to an admission decision. Transfer students are required to submit official transcripts from all colleges attended as well as official high school transcripts and test scores, if required as prescribed by university standards, to achieve a complete academic profile. Students fulfilling both university and program entrance requirements will be granted admission.

## FERRIS STATE UNIVERSITY ACCREDITATION

### F.S.U. is accredited by The Higher Learning Commission of the North Central Association

**Accrediting Agencies** 

(ACCE) American Council for Construction Education

AAALAC International, Association for Assessment and Accreditation

of Laboratory Animal Care International

**ACBSP** 

Accreditation Council for Pharmacy Education

Accreditation Council on Optometric Education (ACOE)
Accreditation Council on Optometric Education (ACOE)
Accreditation Council on Optometric Education (ACOE)

Accreditation Council on Optometric Education (ACOE)

Accreditation Council, Collegiate Graphic Comm. Inc. (ACCGC)

American Bar Association

American Dental Association (ADA)
American Optometric Association

American Society of Health-Care Systems Pharmacists American Society of Health-Care Systems Pharmacists

Associated Equipment Distributors Foundation (AEDF)

Commission on Accreditation for Health Infomatics and Information

Management Education (CAHIIM)

Commission on Accreditation for Health Infomatics and Information

Management Education (CAHIIM)

Committee on Accreditation for Respiratory Care (CoARC)

Council on Social Work Education

Engineering Accreditation Commission of the Accreditation Board for

Engineering and Technology, Inc. (EAC of ABE)
International Facility Management Association (IFMA)

Joint Review Committee on Edu. on Rad. Tech (JRCERT)

Joint Review Committee on Educational Programs in Nuclear

Medicine Technology

MI Commission of Law Enforcement Standards (MCOLCS)

Michigan Correctional Officers' Training Council (MCOTC)

NAMM Affiliated Music Business (NAMBI)

National Accrediting Agency for Clinical Lab. Sciences (NAACLS)

National Accrediting Agency for Clinical Lab. Sci. (NAACLS) National Accrediting Agency for Clinical Lab. Sci. (NAACLS)

Nat'l League for Nursing Accrediting Commission (NLNAC)

National Recreation and Parks Association of Leisure and Recreation

Accreditation Council

Professional Golfers' Association of America (PGA)

Accreditation Board for Engineering and Technology (ABET)

National Automotive Technicians Education Foundation

Technology Accreditation Commission of the Accreditation board for

Engineering and Technology, Inc. (TAC of ABET)

Technology Accreditation Commission-Accreditation Board for

Engineering and Technology, Inc. (TAC of ABET)
United States Professional Tennis Association, Inc.

**Teacher Education Accreditation Council** 

Source: Academic Affairs

**Academic Program** 

Construction Management, BS

**Animal Care Facility** 

**COB Programs** 

Pharmacy

Residency in Ocular Disease at TLC Eye Care of MI Residency in Ocular Disease, Battle Creek VA Med. Ctr. Residency in Primary Eye Care & Ocular Disease, VA Northern Indiana Health Care Systems, Ft. Wayne

Optometry - O.D. - Full College

Printing Management, BS

Legal Studies
Dental Hygiene

Optometry - Residency in cornea & contact lenses

Pharm. Practice Residency w/ Emphasis in Managed Care

Pharmacy Practice Residency w/ Emphasis in

Community Pharmacy

Heavy Equipment Technology, AAS Medical Records Administration (MRA)

Medical Records Technology (MRT)

Respiratory Care

Social Work Program

Surveying Engineering, BS

**Facilities Management** 

Radiography

**Nuclear Medicine** 

Criminal Justice

Criminal Justice

Music Industry Management Clinical Laboratory Sciences

Medical Technology

Medical Laboratory Technology

Nursing--BSN and MSN Program

Recreation Leadership and Management

**Professional Golf Management** 

Automotive Engineering Technology

Automotive Service Technology

Mechanical Engineering Technology

(AAS and BS programs)

Electrical/Electronics Engineering Technology, BS

Professional Tennis Management

School of Education

### STUDENT COSTS

The average annual cost for a Michigan resident to attend Ferris (based upon 2008-09 rates) including tuition, room and board, fees, estimated academic and personal expenses, is \$20,208.

2008-09 Costs	Semester	Year
Undergraduate (Michigan resident)		
Tuition (15 credit hours)	\$4,500	\$9,000
Room and Board (19 meal plan)	\$3,972	\$7,944
Sub Total	\$8,472	\$16,944
Books and Supplies (estimate)	\$550	\$1,100
Personal Expenses (estimate)	\$1,001	\$2,002
Refundable Fees*	\$81	\$162
Total Expenses (estimated)	\$10,104	\$20,208

<sup>\*</sup>If requested, the Racquet Facility fee, Student Activity fee and Health Center fee will be deleted from the student's account. Cash refunds will only be granted for the Racquet Facility fee and the Student Activity fee if the student's account is paid in full.

### **Undergraduate (non-resident)**

Tuition	\$7,950	\$15,900
Undergraduate (non-resident MSEP)*		
Tuition	\$6,750	\$13,500

### **Part-time Student**

Michigan Resident	\$300 per credit hour
Non-Resident	\$530 per credit hour
Non-Resident MSEP*	\$450 per credit hour

### **Graduate Student**

Michigan Resident	\$403 per credit hour
Non-Resident	\$604 per credit hour
Non-Resident MSEP*	\$604 per credit hour

Professional Tuition	Resident	Non-Resident
Pharmacy Tuition	\$478 per credit hour	\$718 per credit hour
Optometry Tuition	\$488 per credit hour	\$732 per credit hour

### Family Apartments 12 month contract

One Bedroom	\$8.254
Two Bedroom	\$9,202
Two Bedroom (townhouse)	\$10,050
Three Bedroom (townhouse)	\$10,972

### **Optional Meal Plan**

Room and Board (12-meal plan) \$7,570

Other meal plans available for non-traditional and deluxe halls.

<sup>\*</sup>Students are eligible for the MSEP (Midwest Student Exchange Program) rate if they live in one of the following states: Illinois, Indiana, Iowa, Kansas, Minnesota, Missouri, Nebraska, North Dakota, Ohio, South Dakota & Wisconsin. This tuition-reduction program is not available for students enrolled in Doctor of Optometry, and Doctor of Pharmacy programs.

# **Kendall College of Art and Design of Ferris State University** 2008/2009 Tuition and Fees

### **Tuition**

Resident Undergraduate Studio per Credit Hour	\$582
Resident Undergraduate General Education per Credit Hour	\$300
Non-resident Undergraduate Studio per Credit Hour	\$873
Non-resident Undergraduate General Education per Credit Hour	\$450
Graduate per Credit Hour	\$650
Dual Enrollment per Credit Hour	\$208

<b>Tuition Summary</b>	Resident	Resident	Non-Resident	Non-Resident	Graduate
	General Education	Studio	General Education	Studio	Student
	\$300	\$582	\$450	\$873	\$650
	per credit hour	per credit hour	per credit hour	per credit hour	per credit hour
3 credits	\$900	\$1,746	\$1,350	\$2,619	\$1,950
6 credits	\$1,800	\$3,492	\$2,700	\$5,238	\$3,900
9 credits	\$2,700	\$5,238	\$4,050	\$7,857	\$5,850
12 credits	\$3,600	\$6,984	\$5,400	\$10,476	\$7,800
15 credits	\$4,500	\$8,730	\$6,750	\$13,095	\$9,750

### **Related Fees**

Admissions App. Fee	\$30
Enrollment Deposit	\$150
Sculpture/Woodworking/3D Studio Fee	\$150
Printmaking Class Fee	\$150
Digital Resource Level 1	\$50
Digital Resource Level 2	\$100
Digital Resource Level 3	\$150
Metals/Jewelry Studio Fee	\$300
Metals/Jewelry Design Fee	\$150
Model Fee	\$75
Kendall Experience Fee	\$250
Technology Fee - 0+ credits	\$150
Student Life Fee	\$5
Deferred Payment Charge	\$30
Studio Space Fee (per semester)	\$300
Studio Deposit	\$100
Locker Fee	\$30
Transcript Fee	\$5
Late Payment Penalty - 2% of unpaid balance	

### FINANCIAL AID

More than 82 percent of the students presently enrolled at Ferris State receive some type of financial aid through federal, state and Ferris programs, including scholarships, grants, loans and student employment. Ferris State University awards more than \$124 million in student aid annually.

Financial aid is primarily based on financial need and is intended to assist students whose families lack the total resources needed to pay for college. Information on financial aid programs available at Ferris may be obtained by contacting the Office of Scholarships and Financial Aid at 1-231-591-2110 or via the Internet at www.ferris.edu and "Quick Link" to Financial Aid.

### **CAREER RESOURCES AT FSU**

A Ferris State University career-oriented education is complemented by comprehensive educational planning and career counseling resources available from the Educational and Career Counseling Center (ECCC) which is staffed with licensed professional counselors. The ECCC is located on the 3<sup>rd</sup> floor of the Starr Building and provides a wide range of services for FSU students. See <a href="http://www.ferris.edu/eccc">http://www.ferris.edu/eccc</a> for more details of the services and programming offered.

### STUDENT EMPLOYMENT & CAREER SERVICES

The Office of Student Employment & Career Services assists students in finding on-campus, local off-campus, internships, summer and full-time positions.

Through SE&CS, part-time employment is available to students as both on and off-campus work study, on-campus non-work study, and local off-campus and "Quick Cash" opportunities. In addition, students/alumni have access to e-Recruiting, which is a state-of-the-art internet-based software package that allows students to upload their résumés into the FSU Résumé Book database, search and apply for employment/internship opportunities and sign up for on-campus interviews. On-campus interviews take place both fall and winter semesters with approximately 150 employers participating per academic year. Students can register with e-Recruiting and view a whole array of other career/employment-related information on our website at www.ferris.edu/careerservices.

SE&CS also provides résumé-review workshops, mock interviews and classroom presentations. Every fall and winter the SE&CS office sponsors job fairs to assist students in finding internship and full-time positions. These job fairs are consistently some of the largest in the state. In addition, fall semester, College of Business Internship Office, SE&CS, and University Alumni Relations, present the "Career Tactics Workshops" that allows students to enhance professional and job-search skills. Annual studies of employed alumni indicate that 91% are employed in occupations related to their major field of study at Ferris and 98% of graduates are working or continuing their education. Ninety-seven percent of graduates seeking employment found jobs. All seven colleges had a 95% or higher placement rate.

### **EDUCATIONAL AND CAREER COUNSELING**

Every undergraduate college has educational counselors to provide information on all of their academic programs in Ferris's undergraduate colleges. These counselors are located in the colleges of Allied Health Sciences, Arts and Sciences, Business, Education & Human Services, Technology and University College.

In addition to providing academic counseling, educational counselors in the Educational and Career Counseling Center (ECCC) located in STARR 313, help students to identify and overcome obstacles to their academic success through the identification of both learning preferences and an individual's approach to the college learning experience. ECCC also offers assistance in making career choices. While finding the right career depends on several factors, two strong influences are personality and interests. Students can receive information in these areas by completing the Myers-Briggs Type Indicator and the Strong Interest Inventory through the ECCC. A licensed counselor interprets the results with the student and provides information on careers that are aligned with the individual's personality, interests, values, and skills.

### INFORMATION TECHNOLOGY SERVICES

A high-speed, wide-area network provides broad campus access to academic resources, the Internet, and other computing resources such as FLITE library. Each of the 3,000 residence hall rooms and University apartments has network connections. Every residence hall is equipped with a computer lab. In addition, there are large computing laboratories available to students in various locations on the Ferris State University campus. Student Technology Services provides installation of network cards and computer support to students for a fee. Copies of the Microsoft software Office 2003 Professional, FrontPage 2003, Windows XP Professional, Visual Studio Professional, and Office for MAC are available for a \$25.00 per year blanket license fee and \$10.00 per copy of the software. The University operates a Nortel Private Branch Exchange for voice services. Remote data access to the Internet and campus facilities is available for all faculty, staff, and students. Fiber optic, broadband, twisted pair, and wireless networks are utilized to provide services for voice, data, and video. Imail electronic mail is offered to students on and off campus. The Ferris Web site (http://www.ferris.edu) provides information about the University and is used to support student Web services. The University portal, My FSU, links products such as Student, Faculty, and Employee Web Services with capabilities of the Internet to create a customized campus experience.

### STUDENT AFFAIRS

The division of Student Affairs provides a variety of services for students through the following departments: Birkham Health Center, Student Employment & Career Services, Counseling Center, Enrollment Services, Office of Multi-Cultural Student Services, Rankin Student Center, Student Leadership & Activities and University Recreation. All of these departments work with students to enhance their university experience.

The Office of Student Leadership & Activities helps students use and grow their talents through campus and community involvement. To keep students involved and connected to the University, there are more than 200 registered student organizations (RSOs), including sports clubs, Greekletter organizations, spiritual groups, academic societies and professional associations. The Student Volunteer Center refers hundreds of Ferris students each year to area agencies seeking volunteers. A variety of leadership programs are offered throughout the year to help students develop marketable leadership and management skills.

### **ATHLETICS**

The Ferris State University Bulldogs are members of the National Collegiate Athletic Association (NCAA). Varsity teams compete in the Central Collegiate Hockey Association (NCAA Division I) in ice hockey and the Great Lakes Intercollegiate Athletic Conference (NCAA Division II) in all other sports.

Ferris student athletes participate in 15 varsity sports: golf, tennis, basketball, track, cross-country, softball, soccer and volleyball for women; golf, tennis, basketball, track, cross-country, hockey and football for men.

### INTRAMURAL AND RECREATIONAL SPORTS

Annually, more than half of the student body participates in organized recreational sports activities, including extensive intramural and club sport programs. Other students participate in informal recreation activities. Ferris provides ample facilities for athletics and recreation, including a Student Recreation Center with pool, weight room, basketball and volleyball courts and indoor track; a golf course; a sports complex including full and half-size ice rinks, additional basketball and volleyball courts; racquetball courts and indoor and outdoor tennis courts.

### **CULTURAL EVENTS**

Concerts by Ferris State Music Center organizations such as the West Central Concert Band, Chamber Orchestra, Jazz Ensemble, Concert Choir, and Ferris Wheels (men's glee club), and productions of the University Theater are augmented by appearances of professional music, drama and dance organizations and other performing arts groups.

The Ferris Art Gallery features exhibits of paintings, prints, photography, sculpture and crafts, as well as special exhibits featuring leading Michigan artists, FSU faculty and students.

The Arts and Lectures Committee offers a schedule of lectures, concerts and films, while Entertainment Unlimited and the Music Industry Management Association present pop/rock and comedy concerts and other events of a contemporary nature.

The Office of International Affairs "International Festival of Cultures" brings the world to Big Rapids with students, faculty, staff, and community members presenting cultural displays, performances, and food from more than fifty countries worldwide.

Entertainment Unlimited, the campus programming board, is responsible for coordinating more than 80 student-produced events each year including comedy shows, films, novelties and live contemporary music performances. Entertainment Unlimited also programs the Student Speaker Series which brings 6-8 speakers to campus each year.\* The Music Industry Management Association helps students get experience behind the scenes of producing live campus entertainment through their annual Autumn Alive Concert and Delta Chi Fraternity does the same with their annual January Jams Concert. \*(Topics of these lectures range from pop culture and media to harder-hitting issues like alcohol awareness and hate crimes.)

### **COLLEGE OF PROFESSIONAL AND TECHNOLOGICAL STUDIES**

In the early 1970s, Ferris State University opened the Office of Continuing Education on the Big Rapids, MI campus. At that time, the office focused on the development and delivery of noncredit, continuing education programs, institutes, and camps. In the late 1970s, the offering of degree programming was added to its operation and the first off-campus location was opened in Traverse City, MI.

In 1983 the unit was reorganized as the Gerholz Institute for Lifelong Learning (GILL) and then changed again in 1998 to the University Center for Extended Learning (UCEL). Other early off-campus sites included Dowagiac in 1978 and Grand Rapids that began operation in the early 1980s. The Grand Rapids location, dubbed Ferris-Grand Rapids, operated as a standalone campus and, for a short time in the late 1990s, oversaw the operations of the Dowagiac, Jackson, and Muskegon sites before oversight for those locations reverted back to UCEL.

In 1999, the College of Professional and Technological Studies (CPTS) was established on the Grand Rapids campus with the mission to serve the area through the development and delivery of academic programs that met the specific needs of that area's business, industry and the community at large.

In 2007, CPTS and UCEL operations merged to bring cohesion and economy to the operations that serve the needs of more than 5,000 off-campus and online students each year.

Today, CPTS delivers more than 50 career-focused professional development certificates, associate, bachelor, and master degrees through a network of 20 locations – all aimed toward helping students advance toward their career goals. Students, many of whom are working adults, find earning their degree convenient with classes that fit within their busy schedules. Programs are offered in direct response to needs identified in communities throughout the state, often in partnership with the local community college.

In addition to academic programming, CPTS operates the Conference and Professional Services (CPS) office. The CPS team provides conference design and development consultation services that include planning, strategy, and implementation. To help ensure that programs succeed, they assist with marketing and promotion, financial management, contracts, registration, site selection, facilities arrangements, on-site services, and evaluations.

More information about the College of Professional and Technological Studies can be found online at <a href="http://cpts.ferris.edu">http://cpts.ferris.edu</a>.

### **CAMPUS MEDIA**

Ferris offers students a variety of media, including a campus newspaper and local cable system (Channel 22). *The Torch*, which is published weekly, informs students of University news, events, and other campus-related issues. FSU-TV Cable 22 serves the campus and community with educational and public service television programming. The *FYI* is an internal newsletter published weekly for faculty and staff with limited student distribution, and the *Crimson & Gold*, published three times yearly, is aimed at keeping alumni and other key audiences informed. Some of the colleges and programs on campus also publish their own alumni publications.

### CORPORATE & PROFESSIONAL DEVELOPMENT Division of the College of Technology

Ferris State University's Corporate & Professional Development (CPD) has been involved in partnerships to help businesses and industries with solutions to training, certification, custom assessment & gap analysis, product development, grant services, and consulting/applied research needs since 1984. More then 2,000 companies have taken advantage of the skills and facilities offered for training or testing, and over 150,000 participants in over 1,000 offered titles/projects have been served. CPD is known for its ability to partner with business and industry clients, associations, and other providers to tackle issues related to custom training, process consulting, product development, certification, and assessment. Through the establishment of custom workshops and public institutes, training and certification needs can be solved at company, state and national levels. Work is accomplished by contracting with the CPD to create the proper partnership between the company, FSU faculty and staff, outside resources and students to complete the project goals.

CPD offers custom assessment and technical training solutions to business and industry-specific problem areas, products, processes, and equipment to provide a return on investment of training dollars. Training can be delivered at the training facilities located at the main campus complex in Big Rapids, the Grand Rapids Campus, any of Ferris' Regional Centers, at the company's plant site, or company selected offsite. CPD training facilities are air conditioned and equipped with state of the industry audiovisual equipment. Computers, projection systems and related equipment may be provided and interactive television programming is possible. Training on hundreds of technical, safety & health, business, science, and supervision/leadership topics can be provided. Training may also involve participant assessment, certification, CEU's, and credit conversion as required.

With the changing world needs CPD is investing in new offerings for the community it serves through an Energy Efficiency Center & Annual Michigan Energy Conference, as well as activities in product innovation and entrepreneurship. CPD has invested in the future of training by creating the ability for development of computer interactive training for business and industry (custom CD-ROM, interactive television or internet delivery as well as traditional lecture and application labs).

In order to keep costs down (through long term delivery methods) and keep training value high (while providing a customized training program) CPD creates custom or standard training modules. These modules utilize computer interactive theoretical training combined with hands-on applied training for a blended teaching approach. This type of training has been successfully completed for Evart Products -Textron to teach plastic injection mold operation, D-M-E Co. Inc. to teach injection mold base technology, custom automated production assembly line training for FIAMM Tech. Inc., and Rubber Processing Operator training nationally for the Rubber Manufacturers Assoc., industry- wide "Manufacturing Safety & Health training," "Binocular Indirect Ophthalmoscope" training for optometrists, and "Material Handling Safety" in the plastics industry.

New trends in industry show that the new workforce requires more technical training and employers want to pay for skill, not time-in-task. Therefore, certification tools have become an important part of CPD's offerings. Good examples of certification are: the national training and assessment program developed for the Rubber Manufacturers Association, Molding Operator training packages; international certification tools for the United Assoc. of Journeymen and Apprentice Plumbers & Pipe Fitters of the U.S., Panama, and Canada; national certification for the Electrical Generating Systems Assoc.; as well as many custom certifications for private industries. In the area of grant writing services, CPD has been successful in helping gain support for industrial and business projects through state Economic Development Job Training, Michigan Works Incumbent Worker, Small Business Investment Research and Michigan Dept. of State grants. In the past ten years, CPD has managed over \$3.25 million in grants. Through the State Workforce Commission-Economic Development Job Training Grants, eighteen companies have obtained a total of over \$1,488,000 in grants to provide needed training to upgrade their workforce. The providing of delivery services has also been completed in partnership with many community college held grants.

Corporate & Professional Development provides custom and institute-based training and certification; grant writing services, computer interactive training, applied research, manufacturing consulting, and assessments to meet the needs of business and industry.

CPD can also assist businesses, industries, and individuals in the development and refinement of new product/process ideas. Third party validation studies can be performed to prove client claims on their products.

The Corporate & Professional Development Center is located at 1020 Maple Street, Building Suite 101. Phone 231-591-5819, Toll free 866 -880-7674, Fax 231-591-3539. Website www.ferris.edu/cpd

### FERRIS LIBRARY FOR INFORMATION, TECHNOLOGY, AND EDUCATION (FLITE)

The Ferris Library for Information, Technology and Education (FLITE) opened on March 12, 2001, as a premier research facility integrating modern technology with traditional information resources. Designed for flexibility and versatility, FLITE continues to adapt to the world's advancing digital age. The Library houses 195 public computers (including thirteen Macintosh computers), approximately 1,000 ports to accommodate laptop access and future expansion, wireless connectivity, seating for 1,300 visitors, and 55 individual and group study rooms. Among its customer service oriented attributes, FLITE contains an extended hours study area, a family study room for visitors accompanied by children, and a food court with vended beverages and snacks. Students using FLITE have access to laptop computers and multimedia equipment including scanners, CD burners, video-editing software, and digital cameras. An adaptive technologies laboratory facilitates the learning and research of students requiring special accommodations.

FLITE serves as a gateway to a variety of information resources available both on-site and off-campus in print and digital formats. FLITE houses a collection of more than 350,000 volumes and provides access to 119 online databases and more than 28,000 journal titles, either in print or digital format. As a Federal Depository Library for U.S. Government Documents and a Patent and Trademark Depository Library, FLITE offers users access to vast amounts of government information. The Library's online catalog as well as many of the University's digital resources are available through the Library's Website at <a href="http://www.ferris.edu/library/">http://www.ferris.edu/library/</a>. Interlibrary loan and document delivery services are offered to all faculty, staff, and students, including distance education students, allowing users access to an immeasurable number of additional resources. Faculty, staff, and students can receive help using these resources by phone, email, or real-time chat reference service, submitting electronic forms via the Website, or in-person at the Reference Desk in FLITE. Students and faculty can also request reference and research assistance from subject specialist librarians.

FLITE takes full advantage of advanced technologies to expand opportunities for teaching and learning. The Library contains three instructional studios equipped with 20 to 30 computer stations, an instructor's workstation, sound and projection equipment, TV/VCR, and DVD. Additional equipment such as smart boards, laptop computers, and wireless microphones are available upon request. The instructional studios allow librarians and other faculty to teach the information seeking and critical thinking skills necessary to evaluate the burgeoning mass of available information resources. The information literacy program starts with the basics in the Ferris State University Seminar (FSUS) courses and provides instruction in library use and research to classes upon request of instructors. In addition to instructional studios, FLITE also contains six seminar rooms of various sizes to accommodate library instruction classes, meetings, and professional development activities.

FLITE also houses the Media Production Center and the Faculty Center for Teaching & Learning. Along with traditional library services, these units represent a broad spectrum of information and instructional resources. The three units work collaboratively to provide faculty with one-stop access to information specialists and media development personnel who can assist in locating information for course content and creating instructional materials in a variety of multimedia formats.

# Ferris Library for Information, Technology, and Education (FLITE) 2007-2008 Statistics

### Services - July 2007 to June 2008

Hours open	99.5/week
Door count	489,460
Average daily attendance	1,466
Circulation (not including reserves)	26,433
Reserve circulation	5,997
Study room checkouts	25,868
Seminar room bookings	2,574
Library instruction sessions	434
Reference questions	5,999
Interlibrary borrowing	8,696
Interlibrary lending	9,094
Titles catalogued	13,564

### Access/Holdings - July 2008

Total print volumes (books and bound journals)	351,738
Periodical subscriptions (print and microform)	833
Periodical titles available electronically	36,517
Catalogued electronic books	58,798
Information resource databases	131
New monograph titles purchased	3,682
Archival holdings in FLITE (linear feet)	16.5
Archival holdings stored off-site (linear feet)	3,800
Public computers (includes 13 Macs)	195

Source: LIS

### KENDALL COLLEGE OF ART AND DESIGN OF FERRIS STATE UNIVERSITY

Kendall College of Art and Design began in 1928 through a generous endowment provided by Helen M. Kendall as a memorial to her husband, David Wolcott Kendall, known as the Dean of American Furniture Designers. Helen Kendall envisioned a school whose graduates would be leaders in the world of art and design, and throughout history, Kendall College of Art and Design has prepared generations of students for careers as professional artists and designers. In addition, Kendall College of Art and Design is an active partner with the community, annually providing more than 2,000 children and adults with the opportunity to pursue courses in art and design through one of the richest and most varied continuing studies programs in the United States.

In 1996, the Board of Trustees of Kendall College of Art and Design voted to merge Kendall with Ferris State University, a process that was completed in December 2000. In combining these two distinctive institutions, the Boards of both Kendall and Ferris have forged a union that offers students the educational opportunities and strengths of each institution.

The mission of Kendall College of Art and Design of Ferris State University is to educate its students to be leaders in the arts by nurturing creative and intellectual excellence, to promote in its students an awareness of social responsibility, to provide a dynamic professional environment, to move the institution toward national prominence, and to support institutional integrity through resource development.

As part of Ferris State University, Kendall College of Art and Design is accredited by:

The Higher Learning Commission
Of the North Central Association of Colleges and Schools
30 North LaSalle Street, Suite 2400
Chicago, II 60602
800.621.7440

Kendall College of Art and Design of FSU is an accredited institutional member of:

The National Association of Schools of Art and Design 11250 Roger Bacon Drive, Suite 21 Reston, VA 22090 703.437.0700

Kendall's Interior Design program is accredited by: The Council for Interior Design Accreditation 60 Monroe Center NW Grand Rapids, MI 49503-2920 616.458.0400

Kendall College of Art and Design of Ferris State University is authorized under the laws of the State of Michigan to grant:

### Bachelor of Fine Arts in:

Art Education with K12 Art Education

Certification

Digital Media-Digital Illustration, 2D Animation,

3D Animation, Motion Graphics, or

Interactive Design

Fine Arts-Drawing, Painting, Photography,

Printmaking, Sculpture, or Woodworking/Functional Art

Furniture Design Graphic Design Illustration

Industrial Design

Interior Design

Metals/Jewelry Design

Painting Photography

Sculpture/Functional Art

Bachelor of Science in: Art History-Studio Academic Master of Art Education Master of Fine Arts in:

Drawing
Painting
Photography
Printmaking

### HOUSING

Ferris State University residence halls provide environments that are clean, comfortable, safe and conducive to support the academic mission of the University. Living in the residence halls enhances the classroom learning that takes place at the University.

Through exposure to other points of view, experiencing diverse populations and living in a community, residents learn coping skills and experiment with responsible decision-making in a safe environment.

A variety of housing and dining options exist to allow students the opportunity to create the environment in which they feel most comfortable. Services include computer labs in three halls and Ethernet connectivity in each residence hall room, a choice of private rooms, health, wellness and substance-free living, the first-year experience and other themed housing opportunities. Cable television is provided in each room with access to numerous channels including movie channels. Washers and dryers are located on virtually every floor. Students are provided telephones with individual long-distance access codes for personalized billing of long-distance charges. Local and campus calling is free. Mail is delivered to each residence hall lobby and express delivery, flowers and packages are delivered to the hall front desk. Board games, large screen televisions and hall-sponsored activities are available in each residence hall lobby. A laser printer is available via the network from student's rooms.

Living in the residence halls is an educational endeavor. Professional and student paraprofessional hall staffs are trained to provide social and educational programming aimed at building cohesive communities on each floor called "houses." While hall staff is in place to assist in maintaining community standards, assist students in their transition to college, provide individual assistance as needed as well as making referrals to appropriate campus resources, residents are reminded that maintaining community standards is a shared responsibility by all. As a member of a community, each resident is expected to adhere to community standards and take steps to maintain the positive community atmosphere most suited for academic excellence. Students are encouraged to take an active role in the governance of their living environments, including making decisions regarding the use of social activity funds. In addition, student governance in the residence halls helps shape residence hall policy and provides a means by which student opinions can be heard. Leadership experience gained through these opportunities proves invaluable to future employers. Residents are also provided challenges aimed at personal growth and development. Learning to live in a diverse environment provides supplemental education aimed at full preparation for life after college.

The University apartments consist of the west campus townhouses, and the east and south complexes. The west campus complex has 150 two bedroom and 50 three bedroom unfurnished townhouses which are designed to provide a neighborhood atmosphere for all students. Fully accessible townhouses are also available for students with disabilities in which the entire living area is on the ground floor, including laundry facilities.

The east and south complexes consist of 188 traditional one and two bedroom units. They are designed for single students and have laundry facilities in each building.

All apartments are within walking distance to classes and provide computer network connections to access the Internet, library and the University mainframe. Telephone and cable television connections are also provided. A community center in the center of the west campus complex houses a computer lab, meeting rooms and a large multipurpose room where educational, social community and children's programs are held.

### POINTS OF INTEREST

**Alumni Building** (1929) - The oldest building on campus and the only building to survive the fire in 1950. Classrooms and faculty offices for the College of Arts and Sciences are in this building. It also houses the UCEL office and the Corporate & Professional Development Center.

Arts and Sciences Commons (1996) - houses Arts and Sciences faculty and administrative offices, the Card Wildlife Education Center, the Math Science Technology Center, and features "The Visionary," a mural – one of the largest of its type in the world – depicting the history of FSU, and the Writing Center which provides peer tutoring to assist students with writing and study skills. This building connects the Science and Starr Buildings.

**Automotive Center** (former Technical and Applied Arts Center) (1956) - Comprises the instructional and lecture facilities for Automotive Services, Auto and Heavy Equipment Management and Automotive Engineering Technology.

**Bishop Hall/College of Education** (1967) – Built as a residence hall, it was remodeled in 1986 to house the College of Education & Human Services administrative offices and classrooms. Tot's Place is also located in Bishop.

**Business Building** (1970) - Houses the auditorium, classrooms and offices of the College of Business. Extensive terminal and mainframe computer facilities include one of the state's largest "library concept" microcomputer laboratories used for educational purposes.

**Creative Arts Center** (1965) - This building houses the studios, classrooms, and faculty offices needed for the Studio Arts in the College of Arts and Sciences.

**Ewigleben Sports Complex/Ice Arena** - Comprises two indoor ice rinks and a recreational wing with facilities for intercollegiate hockey, recreational hockey and skating, basketball, and volleyball, all completed in 1975. An addition completed in 1981 includes a combative room, fitness and sports medicine facilities and a mini-arena.

Ferris Library for Information, Technology, and Education (FLITE) (2001) – Located in the heart of the main campus, FLITE features a variety of work and study spaces, including an information commons, 4 instructional studios, 6 seminar rooms, 44 individual and group study rooms, a reading room, and an extended hours study area, all with wireless access capability. FLITE has a total seating capacity of 1,300, more than 350,000 total volumes (books and periodicals), and 195 public computers. The FLITE webpage provides access to a broad collection of electronic databases, documents, books and journals. FLITE is a U.S. Government Documents Depository, a Patent and Trademark Depository Library for western lower Michigan, and a depository for the U.S. Bureau of the Census. FLITE also houses the International Center and the Media Production Center.

**G. Mennen Williams Auditorium** (1961) – This facility houses FSU's theater program and also serves as the major multipurpose auditorium for the FSU campus. With seating for 1,644, Williams Auditorium hosts musical, dramatic, cultural, and convocation events throughout the year. It also is available for public rental use when scheduling allows.

**Granger Center for Construction & HVACR** – The Granger Center for Construction and HVACR is a state-of-the-art facility that features an interactive learning center where all structural steel, process piping, mechanical systems, and electrical systems are exposed or behind glass. Laboratory facilities provide a practical, "hands-on" experience using an extensive array of sophisticated equipment in up-to-date laboratories devoted to testing and solving problems students are likely to encounter in the field.

**Heavy Equipment Center** (1987) - A 53,000-square-foot building accommodating students in the 2 and 4-year heavy equipment technology programs. The HEC building is the largest facility in the country dedicated to educate and train graduates for entry into the heavy equipment industry workforce; additionally, it is home to the Heavy Equipment Service Engineering Technology B.S. Degree, the only one of its kind in the US.

### POINTS OF INTEREST CONT.

**Holiday Inn Hotel and Conference Center** (1993) - The facility is located adjacent to the Katke Golf Course and overlooks the campus. The complex houses 16,772 square feet of meeting facilities, 118 guest rooms, banquet facilities and a restaurant. The conference facilities are used for continuing education activities, conferences and workshops.

**Interdisciplinary Resource Center** (1969, renovated 2007) – Contains one large lecture hall seating 120, six classrooms with state of the art teaching technology seating 30-50, television studios, and the Faculty Center for Teaching and Learning office suite that includes two computer training rooms. The second floor houses faculty from the College of Business.

**Katke Golf Course** (est. 1974) - Katke is a full service 18-hole championship golf course that measures 6,729 yards (slope rating 130) from the back tees, 6,174 (slope rating 124) from the middle tees and 5,355 (slope rating 124) from the forward tees. The state-of-the-art practice facility includes 100,000 square feet of grass teeing space, six target greens, a large short game area that includes a chipping area and bunker for greenside or fairway bunker shots and 2 practice greens with over 15,000 square feet of space. The practice facility is encompassed by a 3-hole practice course that includes two par 4's measuring 325 yards each and a 150 yard par 3. Our full service clubhouse sits atop the highest point in Mecosta County with excellent views back to campus. The clubhouse facilities include the Founders Grille Restaurant which features burgers, sandwiches and a wide selection of appetizers; a 1,000 square foot multi-purpose room that holds up to 75 people for meetings or small parties; men's and women's locker rooms and a golf shop stocked complete with all of your golfing needs. A staff of PGA Golf Professionals is available to provide tournament services, golf clinics, private video lessons and club fittings by appointment. The golf course is conveniently located adjacent to the Holiday Inn Hotel and Conference Center on the far west point of campus.

McKessy House (1989) – McKessy House, resembling an Old English cottage on Cedar Street, north of Williams Auditorium, was purchased by Ferris State University in 1989 as a result of a generous gift from Gerald McKessy, a 1929 graduate of Ferris' college preparatory program who went on to graduate from the Detroit College of Law in 1933. Mr. McKessy was a Charter Member of the Presidents' Club, a member of the Phoenix Society, a founding father of the Alumni Foundation, a 12-year member of the Board of Directors of the Alumni Association and a recipient of the Distinguished Alumnus Award in 1971 for the generous donation of his time and talents to Ferris State University. Mr. McKessy donated stock, the proceeds of which were used to buy the house, barn and two acres that is now utilized as parking and additional Arts and Sciences classroom space. Mr. McKessy's gift also made it possible to remodel the house which is currently occupied by the Division of Governmental Relations and General Counsel. This division is responsible for governmental and community relations, legal affairs, equal opportunity, and labor relations.

Michigan Art Walk (1996) - The Michigan Art Walk is an ongoing project whereby original pieces of art work created by Michigan artists are installed throughout campus and linked by a meandering pathway. ultimately reaching into the Big Rapids community. The inaugural sculpture of the Michigan Art Walk, by Ann Arbor-based artist Barron Naegel, was installed in the fall of 1996. Also installed in the fall of 1996 were a wall sculpture by Daniel Roache, under the auspices of the Presidential Art Collection, and the main panel of Robert Barnum's "The Visionary," which depicts the history of Ferris State University. The unveiling of "Escape," an outdoor sculpture by R. Farrington Sharp, on October 17, 1997 continued the project, along with the side panels of "The Visionary" which were unveiled on February 20, 1998, completing Barnum's triptych. "Totem Stack," a sculpture by Ferndale artist Albert Young, was unveiled on May 7, 1998. "Muse" by Irina A. Koukhanova, was dedicated on November 19, 1998, and sculptor Fritz Olsen's "Ripples" was unveiled November 19, 1999. Lois Teicher's functional piece, "Bench With Three Deep Seats," was dedicated on June 14, 2000. "Ferris Arch," a limestone sculpture by Kenneth Thompson, was dedicated October 10, 2001. Mark Chatterley's "Journey to the Body Collective", a flying wall sculpture located in the reading room at FLITE, was dedicated on October 29, 2002. Robert Barnum's "Of Thought and Reason," a 130-foot-long, 10-foot-tall painting on canvas located in FLITE's Extended Study Area was unveiled on August 28, 2003. Ray Katz' "Celebration," a large-scale metal sculpture, was unveiled September 3, 2004. The Art Walk pieces can be viewed on the Ferris website along with information about the artists.

### POINTS OF INTEREST CONT.

**Music Center** (1962) – The Music Center is located at the heart of the campus at the foot of the Carillon Clock Tower on the south end of the quad "green space" and just north of Top Taggart Field (football stadium). This facility offers rehearsal and practice space for all varieties of ensembles. The band room can accommodate groups of up to 100 musicians and the Choral Room provides room for 60 musicians. Private practice rooms are available and are ideal for individual practice or small groups of 2-3 persons. Each practice room contains an acoustic piano. The Humanities Department maintains these instruments (regular tuning, etc.) as a service to currently enrolled students. The piano lab has 12 stations (full-size keyboards) which are used for group instruction and practice for those enrolled in music classes. The music faculty and ensemble director's offices are also in the Music Center.

National Elastomer Center for Plastics and Rubber Technology – The Ferris Plastics and Rubber program is the largest and most respected undergraduate program in the United States. The Plastics B.S. program was started in 1982 and continues to fill a great need in the growing plastics industry for technically trained personnel. Ferris graduates gain immediate status as recognized technical leaders. This innovative program provides students with a background that includes topics such as processing, material testing and properties, and mold and product design. Classes emphasize hands-on learning, using the same type of equipment that is currently used in industry. The Plastics building was expanded in 1998, and renamed the "National Elastomer Center" to include educational space for the new Rubber degrees. The Rubber program is a unique educational experience with graduates being sought after by the rubber industry. Coursework follows the original plastics degree in processing, testing, and design but also includes rubber compounding. The plastics and rubber industry has shown support for the Ferris programs by sponsoring the construction of the Plastics Building in 1987 and the expansion in 1998 with funding for equipment and supplies, providing job experience by employing our students for summer internships and finally hiring our graduates.

**Pennock Hall/Michigan College of Optometry** (1968) - Built as a residence hall, it was adapted in 1977 to serve as the home for the Michigan College of Optometry at FSU and the University Eye Center.

**Pharmacy Building** (1972) - Designed to house all on-campus operations of the College of Pharmacy, including specialized laboratories and the model pharmacy, and also contains an antique pharmacy exhibit.

**Presidential Art Collection** (1996) - Daniel Roache was chosen as the first contributor for a collection featuring commissioned works by Michigan artists honoring Ferris presidents. His aluminum, wall-mounted sculpture representing the seven academic colleges hangs in the Williams Auditorium lobby. A bronze bust of President Byron Brophy by Midland sculptors James S. Hopfensperger and Joan Hopfensperger-Most was dedicated on April 30, 1999. It is on display in the Ferris Library for Information, Technology, and Education (FLITE).

**Racquet Facility** (acquired in 1980) – The facility offers 4 indoor tennis courts, 10 outdoor hard courts, 2 outdoor clay courts, indoor racquetball, cardiovascular and free-weight equipment, aerobic and fitness classes, tanning booths, tennis lesson programs, rental equipment and a full-service tennis pro shop. This facility serves intramural and intercollegiate athletes, faculty/staff, students and the general public.

Rankin Center (1957) – considered the "campus living room," is the center of student campus activities. The Student Center provides a wide variety of services and activities to meet the interest and needs of students, faculty, staff and guests of the University. Among the activities available are billiards, table tennis, video games and dance dance revolution boards. Also offered are a television lounge, computer lab, information center, Seattle's Best Coffee Shop, Quizno's Subs, Westview Student Dining, James L. Lundberg Bookstore, fine arts gallery and a variety of conference rooms. Offices for student organizations include The Student Government of FSU, Entertainment Unlimited (programming board) and *The Torch* (student newspaper). On the administrative side, there are offices for Student Affairs, Student Conduct, Residential Life, Multicultural Student Services, Student Activities, Catering Services, and the Student Center.

**Science Building** - Originally built in 1956, remodeled and expanded in 1967, completely renovated in 1997, this building provides teaching auditoria, classrooms, and science laboratories for the College of Arts and Sciences, as well as the Rawlinson Observatory, John and Rhea Smith Greenhouse, and Ritz Reading Room.

### POINTS OF INTEREST CONT.

**Starr Building** (1961) – Completely renovated in 1995, students now enjoy new furnishings, state-of-the-art instructional equipment, multimedia labs, study rooms and lounges. It is FSU's largest general classroom building and houses the Educational and Career Counseling Center including services for students with disabilities; Williams Auditorium, where dozens of live performances and special events are offered each year; and The Jim Crow Museum, a privately donated collection of American racist memorabilia artifacts.

**Student Convocation Center/Wink Arena** (1999) – This 42,000 square foot facility, located adjacent to the Ewigleben Ice Arena, seats 2,400, including prime sections of chair-back seating. The building complex features an expanded lobby that adjoins the Ice Arena with a pro shop, concession stands, and a display for the Bulldog Hall of Fame. This new center serves as the home for the FSU men's and women's basketball programs, and is also used for commencement exercises, major concerts, and special events.

**Student Recreational Center** (1998) - The former HPE/Wink Arena building was remodeled and reopened August 30, 1998. The facility gives students, faculty and staff a modern gymnasium, weight room, aerobic room, exercise machines and elevated track. A student lounge, indoor swimming pool, spa, and 40-foot climbing wall was completed in 1999.

**Swan Technical Center** (1966) - Many College of Technology department offices, classrooms, and laboratories designed specifically for engineering technology instruction are located in this building.

Timme Center for Student Services (CSS) (1967) (Renovated 2002) – As the official "welcome center" for the University, the Timme Center for Student Services (CSS) serves as a one-stop service center in which students can register for classes, obtain financial aid and housing information, request transcripts, pay bills, and inquire about student employment opportunities. Highlights of Timme CSS include a glass atrium that extends the full height of the eastern side of the building and a second atrium facing State Street, providing natural sunlight and openness for the building. Formerly the campus library, the Timme CSS is a place of diversity, art, history and service. The first floor houses the Financial Aid and Business offices; the offices of Admissions and Records, Enrollment Services, and the Academic Senate are on the second floor; and the third floor features a display of Ferris historical memorabilia, as well as houses the offices of the President, Chief Diversity Officer, Budgetary Planning and Analysis, Vice President for Academic Affairs, and Institutional Research and Testing. The carefully chosen combination of offices and services provides a wonderful welcome to all constituents in the middle of campus.

**Tot's Place** (instituted 1987) – Located on the first floor of Bishop Hall, Tot's Place Child Development Center is a full service child care center providing educational programs for children of FSU students, faculty/staff, and the surrounding community. Tot's Place also serves as a laboratory for many FSU academic programs.

**Victor F. Spathelf College of Allied Health Sciences** (1979) - This four-level structure contains the specialized classrooms, laboratories and offices for the students, faculty and administration of the College of Allied Health Sciences.

### **GIFTS TO THE UNIVERSITY**

Private giving to the University in fiscal year 2008 totaled \$6,217,784 including cash contributions of \$4,322,184 and in-kind gifts of \$1,895,600.

### Contributions may be made in many ways:

- Gifts from alumni and parents
- Gifts from business and industry, including cash, equipment, and materials
- Gifts and grants from foundations
- Matching gifts (companies or corporate foundations match their employees' gifts to Ferris from a one-to-one to a four-to-one ratio)
- Gifts in memory or honor of individuals
- Gifts through naming Ferris State University as a beneficiary in estate plans

### Donor societies recognize extraordinary generosity:

- Woodbridge N. Ferris Society: \$1,000,000 cash or in-kind gifts
- Helen Gillespie Ferris Society: \$750,000 cash or in-kind gifts
- Abigail Timme Smith Society: All planned gifts \$35,000 or more
- Legacy Society: \$500,000 cash or in-kind gifts
- Crimson and Gold Society: \$1,000 cash or in-kind gifts from graduates of 5 years or less
- Phoenix Society: \$100,000 in cash or in-kind gifts
- Old Main Society: \$50,000 cash or in-kind gifts
- Founder's Society: \$25,000 in cash or in-kind gifts
- Presidents Society: \$10,000 in cash or in-kind gifts
- Dean's Club: Annual gift of \$500-\$999 with funding designated to a specific college or program
- Carillon Society: \$250,000 cash or in-kind gifts

### Athletic booster clubs help students-athletes:

- Bulldog Club: Gifts designated to support athletic programs. Top Dog \$1,000, Coach \$500, Captain \$250, Booster \$100, Friend \$50
- Blueline Club: Gifts are designated to support the varsity hockey program. Hobey Baker \$1,000+, All American \$500-\$999, All Conference \$300-\$499, Captain \$100-\$299, Member \$50-\$99
- 6<sup>th</sup> Dawg Club: Gifts designated to support the women's basketball program. All-American \$250+, GLIAC All-Conference \$100-\$249, FSU Team Member \$25-\$99.
- Diamond Dawg Club: Gifts designated to support the softball program. Champion \$1,000+, Coach \$500-\$999, Captain \$300-\$499, Gold \$150-\$299 and Crimson \$50-\$149.
- **Gridiron Club**: Gifts designated to support the football program. Champion \$1,000+, Gold \$500-\$999 and Crimson \$150-\$499
- Rebounders Club: Gifts designated to support the men's basketball program.
   Company/Community Member \$250+, Member Plus \$100-\$249, Individual Member \$25-\$99.
- **The Gallery**: Gifts designated to support the men's and women's golf teams. All-American \$300+, All-Conference \$150-\$299, Team Player \$50-\$149.

### FERRIS STATE UNIVERSITY CALENDAR

### Fall Semester, 2008

Aug. 27-29 Registration

Sept.1 Labor Day - no classes

Sept. 2 Classes begin
Oct. 27 Mid-term grades due

Nov. 5 Last day for approved unqualified W grade

Nov. 26 Thanksgiving recess begins

Dec. 1 Classes resume
Dec. 12 Last day of classes
Dec. 15 Examination week begins
Dec. 19 Last day of examination week

Dec. 20 Fall Commencement

### Spring Semester, 2009

Jan. 7-9 Registration
Jan. 12 Classes begin

Jan. 19 Martin Luther King Day - no classes

Mar. 7 Spring recess begins
Mar. 9 Mid-term grades due
Mar.16 Classes resume

Mar. 26 Last day for approved unqualified W grade

Apr. 9 Mid-term break begins - no classes

Apr. 13 Classes resume

May 1 Last day of classes

May 4 Examination week begins

May 8 Last day of examination week

May 8 & 9 Spring Commencement

### Summer Semester, 2009

May 18 Registration
May 19 Classes begin

May 25 Memorial Day - no classes

May 26 Classes resume

July 3 Independence Day recess - no classes
July 9 Last day for approved unqualified W grade
Aug. 12 Last day of summer semester classes

### Fall Semester, 2009

Aug. 26-28 Registration
Aug. 31 Classes begin

Sept. 7 Labor Day - no classes Oct. 26 Mid-term grades due

Nov. 4 Last day for approved unqualified W grade

Nov. 25 Thanksgiving recess begins

Nov. 30 Classes resume
Dec. 11 Last day of classes
Dec. 14 Examination week begins
Dec. 18 Last day of examination week

Dec. 19 Fall Commencement

### **TELEPHONE NUMBERS (frequently used)**

The telephone number for the Ferris State switchboard is (231) 591-2000; the telephone operator can assist you. Most colleges, departments and offices also have their own numbers. The toll free number is 800-433-7747. Some frequently called numbers are listed below:

Academic Deans Offices  College of Allied Health Sciences	591-3661 591-2420 616-643-5737 591-3648 616-451-2787 591-3706 591-3780 591-2890
Student Services  Admissions & Records	591-3628 591-2125 591-2012 591-2685 591-2100
General Alumni Relations	591-2860 591-3500 591-5000 591-5916 591-2606 591-3815 <b>616-451-2787</b> EXT 1141
Enrollment Management Financial Aid College Counselor	EXT 1113 EXT 1112

### College of Professional & Technological Studies (Off-Campus Offerings):

Big Rapids	591-2340
FSU-GR	616-643-5737

### **EDUCATIONAL GRANTS AND SCHOLARSHIPS**

### **FEDERAL**

National Science Mathematics Access to Retain Talent (SMART) Grant

Teacher Education Assistance for College and Higher Education (TEACH) Grant

The Academic Competitiveness Grant

The Federal Pell Grant

The Supplemental Educational Opportunity Grant

### **STATE**

The Michigan Adult Part-Time Grant Program

The Michigan Competitve Scholarship

The Michigan Educational Opportunity Grant Program

The Michigan Merit Award

The Michigan Nursing Scholarship

The Michigan Promise Scholarship

The Michigan Tuition Incentive Program

### **INSTITUTIONAL**

Ability Scholarship

Academic Opportunity Scholarship

Athletic Grants (Individual Sports)

COB Leadership Scholarship

College of Business Scholarship

Community Based Scholarship

**COT Student Kickoff Award** 

Dean's Scholarship

**Detroit Compact Scholarship** 

Detroit Public Scholarship

Doctor of Pharmacy Scholarship

**Entertainment Unlimited Scholarship** 

Ferris Achievement Scholarship

Ferris Grant

Founder's Scholarship

Honors Residential Life Scholarship

Intensive English Scholarship

International Transfer Scholarship

Kelso-Battle Scholarship

Military Veteran's Scholarship

Non Resident Transfer Scholarship

Phi Theta Kappa Scholarship

President's Scholarship

President's Invitational Scholarship

Pro Start Scholarship

PTM Scholarship

Residential Life Scholarship

Skills USA Scholarship

Study Abroad Scholarship

Transfer Academic Achievement Scholarship

Transfer Academic Excellence Scholarship

Transfer Residential Life Scholarship

Wade McCree Scholarship

Wenrich Tuition Scholarship

### **GRANTS AND SCHOLARSHIPS**

1968 Football Scholarship

Abbott Laboratories Scholarship

ACCA Past Presidents Council Scholarship

AITP Scholarship

Alumni Association Legacy

AM Welding Society - Detroit Scholarship

AM Welding Society-District Eleven Scholarship

AM Welding Society-Miami Scholarship

Source: Financial Aid Office

2007-2008 FIRST TIME FRESHMAN SCHOLARSHIPS						
		Total	Total			
Scholarship	# Awarded	<u>Amount</u>	<u>Each</u>			
Founder's	18	\$99,000	\$5,500			
President's	47	\$211,500	\$4,500			
Dean's	309	\$927,000	\$3,000			
Residential Life	560	\$1,120,000	\$2,000			

AM Welding Society-National Named Scholarship

AM Welding Society-Saginaw Scholarship

AM Welding Society-West MI Scholarship

American Association of HTG, REF and A/C Eng. Scholarship

American Foundation for Vision Awareness Scholarship

American Hotel Foundation Scholarship

American Photo Marketing Scholarship

American Professional Estimators Scholarship

American Society for Quality Control Scholarship

Amerikam Scholarship

Amy Ament Award

Andrea L. Warfield Memorial Endowed Scholarship

Anne Szabunia Memorial Scholarship

AOA Advantage Scholarship

Applied Math/Actuarial Science Scholarship

Army ROTC Scholarship

Arnold & Carolyn Johnson Scholarship

ASHP Student Leadership Award

Association of Golf Exhibitors

Automotive Aftermarket Industry Scholarship

Barnes & Noble Scholarship

Barry Barratt Scholarship

BCI New OD Scholarship

Big Rapids Garden Club Scholarship

Bill & Lynne Scheible Scholarship

Bingman Scholarship

Blanche Arnold Scholarship

Board of Nursing Scholarship - MSN

Board of Nursing Scholarship - RN

Boerma Eagle Scout Scholarship

Brian & Grace Brown Scholarship

Brian Chapman Memorial PGM Scholarship

Brian McDonald Scholarship

Brudy Memorial Pharmacy Scholarship

C. Alan Tressler Memorial Scholarship Fund

Cadillac Area Human Association Scholarship

Call Family Scholarship

Canadian Lakes Garden Club Scholarship

Capital Regional Community Foundation Scholarship

Cascade Engineering Annual Scholarship

CCNA Certification Scholarship

Charles Jehnzen Scholarship

Charles J. Kodis Advanced Industrial Automation

Charles Kodis Scholarship

Chase Plastic Scholarship

Chicago Rawhide Scholarship

Chrysler Apprenticeship Scholarship

Class of 1974 Linda Willette Scholarship

### **GRANTS AND SCHOLARSHIPS CONT.**

Claucherty Scholarship

CLS - Clinical Lab Sciences Scholarship CM Industry Golf Outing Scholarship Coca-Cola/Crystal Mountain Scholarship College of Education Alumni Scholarship Craig and Lee Ann Westman Scholarship

Cummings Scholarship Cummins Inc. Scholarship Curtis Brown Scholarship CVS Pharmacy Award Daniel Tyler Scholarship Daudi Book Scholarship David D. Whalen Scholarship

David R. Greer Surveying Engineering Scholarship

David Prior Scholarship DECA Scholarship

Dee Kap Memorial Scholarship

Dieter H. Weiss Award

Dental Health Professionals Dental Hygiene Scholarship

Dick Brammer Scholarship

Donald and E. Lyle Magee Scholarship

Donald Shreve Scholarship
Douglas Froelich Scholarship
Douglas Hagemann Scholarship
Dow Industrial Chemical Scholarship
Doctor of Pharmacy Scholarship
Dr. Ian Mathison Endowed Scholarship
Dr. Adnan Dakkuri Pharmacy Scholarship
Dr. Gabriel Memorial End. Scholarship
Dr. Henry R. Racki OPT Scholarship
Dr. Henry Reitz End. Scholarship
Dr. Jack Bennett Memorial Scholarship
Dr. Merrill R. Murray Memorial Scholarship
Dupont-Dow Elastomers Scholarship
ECNS 115 Incentive Scholarship
E-Commerce Marketing Scholarship

Edward Griffen Memorial Teacher Education

Edward Redwood Scholarship Eisler Annual Scholarship Enterprise Book Scholarship Ernie Fuller Scholarship

Ed Harris Memorial Scholarship

Esther Ewigleben Memorial Scholarship

Ewigleben Scholarship Excellence Alliance Scholarship Fairman Scholarship Fund Falcone Memorial Scholarship

Fenn & Associates Surveying Scholarship

Ferris Professional Women
Ferris State University Scholarship
FFA/Russel Moffett Scholarship
Finishmaster Automotive Scholarship
Flint Public Schools Scholarship
Ford Motor Company Scholarship
Fortune/Morlock Memorial Scholarship

Foundation Federated Garden Club Scholarship

Frances Friar Nursing Scholarship

Frank Karas Scholarship

Frank L. Greathouse Government Accounting Scholarship

Fred E. Taylor Endowed Scholarship

Frederick Broemer Award Freudenberg NOK Scholarship FSU Alumni & Friends Scholarship

Source: Financial Aid Office

FSU Alumni Softball Scholarship

FSU Dental Hygiene Alumni Scholarship Fund Evaluation Group Scholarship

G Storm Memorial Technical Teacher Education

Gary Trimarco Automotive Scholarship Gary Waters Basketball Scholarship Geff Reinke Endowed Scholarship

George A. Nielsen Public Investor Scholarship George & Kathryn Menoutes Scholarship

George Bowlby Scholarship

George Holcomb Memorial Scholarship Fund

Gerace Construction Scholarship

Glenna F. Spellicy Memorial Scholarship

Godfrey Parsons Scholarship

Gordon Kamstra Memorial Scholarship

Governors Career Scholarship HS Die Engineering, Inc. Hammer's 4-C's Award

Harper Wildern Pharmacy Scholarship Harry & Belle Schwarzbach Scholarship Harry Larson Memorial Scholarship Harry Melling Memorial Scholarship

Harry Swartz Pharmacy Administration Award Hashimi Dental Leadership Scholarship Helen Ferris Vartan Scholarship Fund

Helen Popovich Scholarship Hicks Gridiron Scholarship Hoexum Scholarship

Home Builders of Mecosta County Horticulture and Technology Scholarship Hospitality GALA-DECA Scholarship HURCO Engineering Scholarship Hurco Ultimax Scholarship Hurst Mechanical Inc. Scholarship

HVACR - Htg. Vent, A/C, Ref. Engineering Scholarship

Independent Inc. Scholarship Innovative Breakthrough SBM Intensive English Scholarship

International Student Emergency Scholarship

J.B. McCormick Scholarship Fund J. N. Nelson Family Scholarship Jack LeBarre Scholarship Jack Newcombe Scholarship

Jacob & Gertrude VanDyke Scholarship James Bolthouse Memorial Scholarship

James Shane Scholarship

Japanese Parent's Textbook Scholarship Jenny Jacobs Softball Scholarship Jerry and Mary Ford Scholarship Jessica Nagle-Wilson Scholarship

Jim Ferrell Memorial Endowed Scholarship

Joan Nelson Scholarship

John Celestino Endowed Scholarship John Deere Foundation Scholarship John J. Wheeler Scholarship John Sebold Memorial Scholarship

John Newell Scholarship

John P. Nelson Endowed Scholarship

John R. Smith Memorial Endowed Leadership

Joan Reirson Draugalis Endowment

Jourdain Scholarship Jordan Scholarship

Joseph Bishop Surveying Scholarship

**GRANTS AND SCHOLARSHIPS CONT.** 

Joseph Sasaki Scholarship Fund Julia McCormick

Junior Achievement Scholarship

Karlis K. Kazerovskis Scholarship Kearn's Educational Award

KEBS Incorporated Scholarship

Kenneth Spoerk Memorial Scholarship Khaqendra Thapa K. Surveying Scholarship

K-Mart Pharmacy Scholarship Korean Students Scholarship Kurt Hellthaler Memorial Scholarship

Labroff Scholarship

Lakeview Foundation Healthcare Scholarship Lambda Sigma Honor Society Scholarship

Lewis & Lewis Surveying Lloyd C. Zill Scholarship Long Scholarship

Lorna Lewis Holistic Nurse Scholarship Macomber/Atwell Hicks. Inc. Scholarship

Mahida Surveying Scholarship Manufacturing Scholarship Marco Family Foundation Grant Martin J Wozniak End. Scholarship

Marriot Golf Scholarship Marty Lass Golf Scholarship

Mary Ann Hashimi Memorial Scholarship Mary C. Feint Surveying Scholarship Mary McCorriston Child Development

Mary T. Creswell Scholarship Maude Korstange Scholarship

McKesson Med. Mgmt Dean's Scholarship

McNaughton/McKay Scholarship MCO Alumni Endowed Scholarship

Mechanical Service Contractors of America Mecosta County Veterans Scholarship

Medicine Shoppe Scholarship Meijer Inc. Accountancy Scholarship Meijer Inc. Pre-Senior Scholarship Award Melling Memorial Endowed Scholarship MIAEYC Student Leadership Scholarship

Michigan Chapter Air/Cond Contractors Scholarship

MI Pharmacists A D PRFFLSM Award Michigan Mechanical Contractor Scholarship Michigan Printing Week Association Scholarship Michigan Association Pipe Trades Scholarship Michigan Adjusters Association Scholarship

Michigan Kroger/Dairy Scholarship Michigan Pharmacy Fund Scholarship

Mid Michigan Pharmacists Association Scholarship

Midland Lions Club R. Maier Scholarship

Mid Michigan Engineering And Surveying Scholarship

Mike Shira Health Systems Management

Military Veteran's Scholarship

Minnie Mould Marsh Endowed Scholarship Minorities in Government Finance Scholarship Moore & Bruggink Incorporated Scholarship

Morris Hood Scholarship

Mylo Ragan Endowed Scholarship

Source: Financial Aid Office

NA Heat-Air Conditioners Scholarship

NACDS Dean's Scholarship National Guard Scholarship National Scholars Honor Society New Horizon Scholarship

Norris & Irene Johnson Scholarship

Northern Michigan Road Commission Scholarship

O.B. Davenport Scholarship Oakland Area Scholarship O'Brien, Quy Scholarship Orville Hoffman Scholarship

Outer Drive Hospital Auxiliary Scholarship Patricia Berry Intensive English Scholarship Paul E. Borton Memorial Scholarship

Paul Runyan Scholarship

Pfizer Scholarship

PGA Diversity Scholarship PGM Alumni Scholarship

PGM Scholarship

Pharmacists Mutual Scholarship Award

Pharmacy Alumni Scholarship Pharmacy Dean's Scholarship Phillip's Ford Lincoln Mercury

Plumbers/Steamfitters 190 Scholarship Progressive Group Alliance Scholarship

Puterbaugh Scholarship Rautiola PTM Scholarship Raymond Kenyon Scholarship

Reed City FSU Distinguished Alumni Scholarship Refrigeration Engineering Inc. Scholarship

Resistance Welder Scholarship
Rex Dew Memorial Textbook Fund

Rhein Chemie Scholarship

Rick Carlton PTM Business Scholarship Rick Rodenhouse Memorial Scholarship Rite-Aid Junior Scholarship Award Robert Brand Memorial Scholarship

Robert Brauer Award

Robert Buchdahl Memorial Award

Robert Burch Scholarship Robert Byrd Scholarship

Robert Hendricks Memorial Scholarship Robert VanHoven Memorial Award Robert Williams Scholarship

Roberta Teahen University Center for Extended Leraning

Roger/Debra Card Wildlife Scholarship Rolland L. Hicks Endowed Scholarship

Rought Surveying Scholarship Rowe Incorporated Scholarship

Rubber Manufacturing Association Scholarship

Ruby MacNeill Endowed Memorial Rumsey Memorial Scholarship Runners Memorial Scholarship

Russell & Avis Gerber Endowed Scholarship

Russell G. Merithew Scholarship Ruth L. Shattuck Scholarship

Safe Scholarship

Saginaw Community Foundation Scholarship

### **GRANTS AND SCHOLARSHIPS CONT.**

Scott D. Anderson Mem. Schol. - Morley/Stanwood HS

Scott D. Anderson Mem. Scholarship for FSU

Scott Schultz Excellence Scholarship

Scott Whitener Memorial Scholarship

Sherman Throop Memorial Scholarship

Shopko Pharmacy Scholarship Award

Sloan Trans. Prod. Heavy Equip. Scholarship

Smith/Taylor/Malloy Scholarship

Society Of Mfg Eng - Chapter 11

Society Of Mfg Eng - Chapter 38

S-STEM Scholarships

Stan Dean Memorial Endowed Scholarship

Stephen E Martin Memorial Award

Student Ambassador Scholarship

Student Senator Scholarship

Susan Greene Memorial Scholarship

TAC Automotive Group Scholarship

Talbots Women's Scholarship

Target Scholarship

Thomas Reuther Scholarship

Thomas Sobota Memorial Scholarship

Three Rivers Construction Scholarship

Tingley & Associates Scholarship

Tokie Yamada Scholarship

Toyota Scholarship

Tylenol Scholarship

Upper Division Academic Scholarship

Upper Peninsula MPA Scholarship

Urban Land Consultants Scholarship

Vanderlaan Leadership Award

Vanduinen Memorial Scholarship

Victoria Kamm Scholarship

Vision Service Plan Academic Scholarship

W. E. Dengler Pharmacy Scholarship

W. J. Stevenson Scholarship Fund

Walgreen Scholarship

Wal-Mart Pharmacy Scholarship

Wanda Butler Memorial Award

Warren & Beverly Parker Scholarship Endowment

Weeks-Lakin Optometry Scholarship

Welding Competition Scholarship

West Michigan Mechanical Contractors Scholarship

West Michigan Credit Union Scholarship

West Michigan Rubber Group Scholarship

Whitehead Memorial Scholarship

Wildern Family Scholarship

William Beagle Scholarship

Willis J. Heyl Award in Pharmacognosy

WM Merle Morris Endowed Scholarship

Woolpert LLP Scholarship

Zakov Family Endowed Scholarship

### **INSTITUTIONAL LOANS**

Roger Allen Student Assistance Fund

Alumni Loan

Roy Alvarado Memorial Loan Fund Walter Armbruster Memorial Loan Fund

Asian Student Loan

Bernice Behrens Student Assistance Fund

Charles E Schell Foundation Loan

George Berden Loan

Glenn C. Bond Memorial Loan Fund Steve Bordano Memorial Loan Fund Alden W. Brown Student Loan Fund Fern & William Brown Loan Fund A.G. Buchman Student Loan Fund

Robert and Gertrude Burns Memorial Loan Fund

**Bush Memorial Loan Fund** 

College of Business Memorial Loan Fund

College of Business Student Emergency Loan Fund

Addie & Earl Campbell Memorial Loan Fund

Carlisle Memorial Fund

Lynn H. Cook Memorial Loan Fund Lee W. Cookson Memorial Loan Fund

Frank Clark Loan Cronk Loan

Perry Converse Loan

Lowell DeMoss Memorial Student Loan Fund David M. Denbrock Memorial Loan Fund

Dingman, William E. Loan Discretionary Loan Fund Richard Faber Loan

Carlton G. Ferris Student Loan Fund M. Lewis Fishman Memorial Loan Fund Walter H. Gillette Memorial Loan Fund

Graphic Art Loan Fund

Clyde C. Heinonen Memorial Loan Fund Fern R. Holden Student Loan Fund

Regina L. Stevenson Holt Memorial Loan Fund

Ansel C. Hook Memorial

Nancy Ingall Memorial Loan Fund

Kappa Alpha Psi Loan Kuhlman/Greene Loan

Will Lane Pharmacy Student Assistance Fund Lithocrafters and Bookcrafters Loan Fund

Louis Legg Loan

Henry Lowsma Memorial Loan Fund

Source: Investments/Grants Office/Financial Aid Office

Geraldine Travis MacGregor Memorial Loan Fund

Herbert H. Martz Student Assistance Fund for Pharmacy Students

Gerrit Masselink Memorial Loan Fund Earl H. McCormick Memorial Loan Fund

Michigan Association of Educational Secretaries Memorial Loan Fund

MI Construction Equipment Dealer Loan

Michigan Pest Control Loan

MI State Federation of Women's Clubs Student Loan

William C. Moore Memorial Loan Fund

Richard J. and Marion Morley Memorial Loan Fund

James Morton Memorial Loan Fund

Northern Michigan Road Comm Assoc Loan Fund

Charles S. Neithercut Student Loan Fund Arthur E. Ormsbee Memorial Loan Fund Jay Oviatt Pharmacy Student Loan Fund

Helena E. Paris Loan Fund

Dr. Ralph Pino Memorial Loan Fund

Albert Pisa Loan

Francis R. Piper Loan Fund
Orval Plank Memorial Loan Fund
Leon Probst Memorial Loan Fund
Dean Donald Rankin Loan Fund
Redman Agency Inc. Student Loan Fund

Dr. P & L Scholler Fund V.R. Sines Memorial Fund

Max E. Smith Memorial Loan Fund Ronald M. Solomon Memorial Loan Fund

Spathelf Loan Special Loan Fund

Kenneth Spoerk Memorial Loan Fund

Carl Starkey Loan

Raymond W. Starr Student Loan Fund

Fred W. Swan Memorial Student Assistance Fund

Augusta Taisey Memorial Loan Fund Abigail Timme Endowed Student Loan Fund Townsend and Buttum, Inc. Student Loan Fund Rueben E. & Gertrude A. Trippensee Memorial Loan

Alma Lidell Tufveson Memorial Loan Fund

**UMOI-United Migrants Loan** 

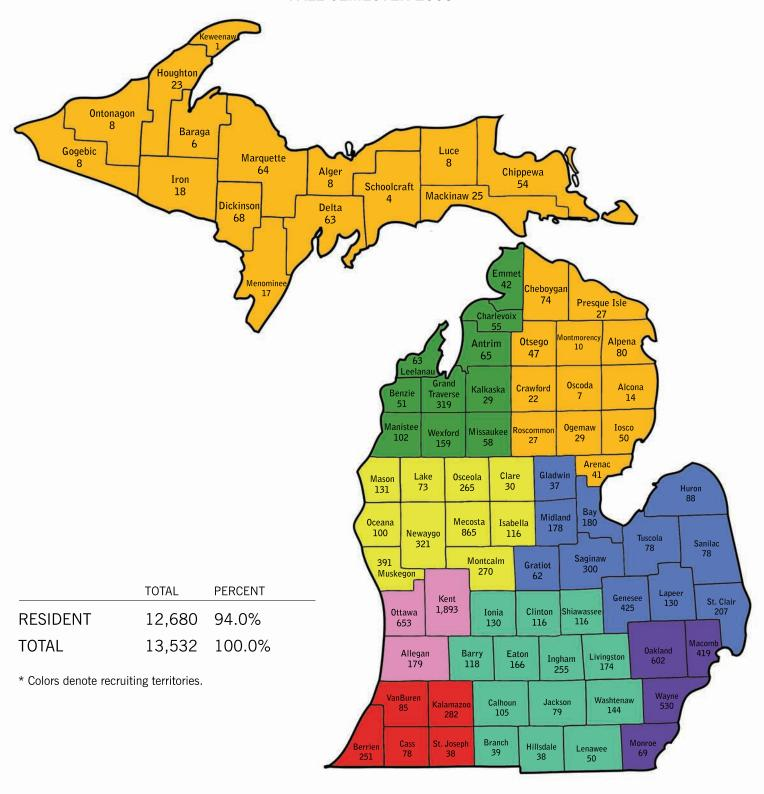
Veddar Loan

Roy Clark Vandercook Memorial Loan Fund William C. Wolfinger Memorial Loan Fund Wolverine Club Student Loan Fund R.M. Wylie Student Loan Fund

# Students/Enrollment

### STUDENTS/ENROLLMENT

# ENROLLMENT BY COUNTY FALL SEMESTER 2008



### **STUDENTS/ENROLLMENT**

### **FALL 2008 ENROLLMENT BY STATE & BY COUNTRY**

### **NON-MICHIGAN STUDENTS BY STATE**

Alabama	2	Illinois	163	Montana	4	Rhode Island	0
Alaska	4	Indiana	61	Nebraska	1	South Carolina	3
Arizona	3	Iowa	9	Nevada	2	South Dakota	6
Arkansas	0	Kansas	6	New Hampshire	1	Tennessee	7
California	30	Kentucky	1	New Jersey	10	Texas	9
Colorado	11	Louisiana	1	New Mexico	2	Utah	6
Connecticut	2	Maine	0	New York	18	Vermont	0
Delaware	3	Maryland	11	North Carolina	6	Virginia	6
Florida	9	Massachusetts	8	North Dakota	1	Washington	2
Georgia	7	Minnesota	25	Ohio	50	West Virginia	0
Hawaii	0	Mississippi	1	Oklahoma	4	Wisconsin	53
Idaho	1	Missouri	5	Oregon	4	Wyoming	0
				Pennsylvania	10	Unidentified	122

TOTAL 690

TOTAL STATES 43

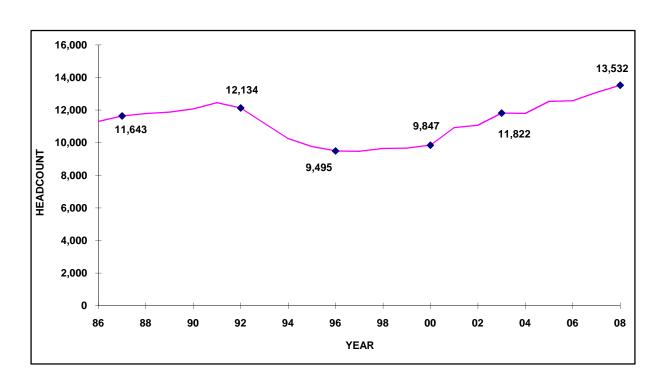
### FOREIGN STUDENTS BY COUNTRY

<u>Africa</u>	8	<u>Asia</u>	<u>54</u>	<u>Europe</u>	<u>7</u>	North America	<u>60</u>
Botswana	2	Bangladesh	1	Cyprus	1	Canada	59
Congo	1	China	2	Finland	1	Mexico	1
Cameroon	1	Hong Kong	1	Sweden	1		
Kenya	1	Indonesia	1	Turkey	1	South and	
Nigeria	3	India	35	United Kingdom	3	Central America	<u>1</u>
		Japan	2			Venezuela	1
		South Korea	6	Middle East	9		
		Myanmar	1	Afghanistan	1	Unidentified	23
		Philippines	1	Iran	1		
		Vietnam	4	Kuwait	1		
				Saudi Arabia	6		
						TOTAL	162
						TOTAL COUNTRIES	27

Source: Office of Institutional Research & Testing

### STUDENTS/ENROLLMENT

### TOTAL HEADCOUNT ENROLLMENT

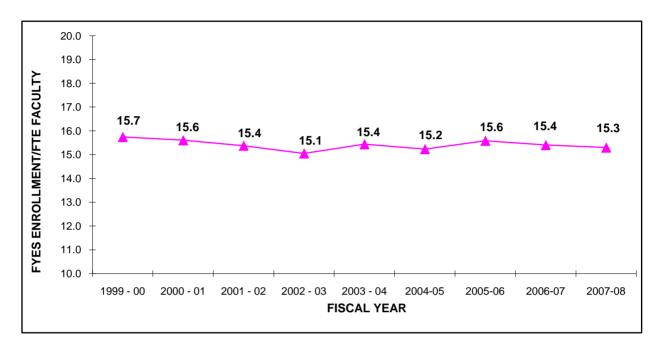


### **FALL ENROLLMENT 1979 - 2008**

1979	10,596	1994	10,258
1980	11,112	1995	9,767
1981	11,261	1996	9,495
1982	11,008	1997	9,468
1983	10,767	1998	9,651
1984	10,540	1999	9,668
1985	10,909	2000	9,847
1986	11,310	2001	10,930
1987	11,643	2002	11,074
1988	11,792	2003	11,822
1989	11,878	2004	11,803
1990	12,076	2005	12,547
1991	12,461	2006	12,575
1992	12,134	2007	13,087
1993	11,188	2008	13,532

Source: Office of Institutional Research and Testing

# FULL YEAR EQUATED STUDENT (FYES) ENROLLMENT PER FULL TIME EQUATED (FTE) FACULTY 1999-00 to 2007-08



**STUDENT - FACULTY RATIO** 

	<u>FYES</u>	<u>FTE</u>	<u>RATIO</u>
1999 - 00	8,527	541.55	15.7
2000 - 01	8,977	575.11	15.6
2001 - 02	9,568	622.23	15.4
2002 - 03	9,841	653.82	15.1
2003 - 04	10,340	669.70	15.4
2004 - 05	10,548	692.37	15.2
2005 - 06	11,063	709.78	15.6
2006 - 07	11,098	720.39	15.4
2007 - 08	11,392	744.96	15.3

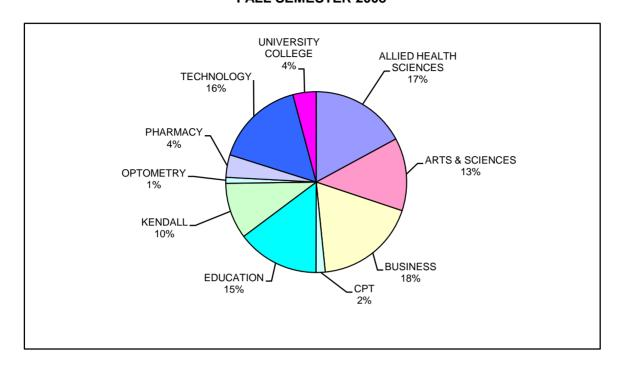
Source: State of Michigan HEIDI Database, Budget Office

# 5-YEAR ENROLLMENT BY COLLEGE FALL SEMESTER

COLLEGE	<u>2004-05</u>	<u>2005-06</u>	<u>2006-07</u>	2007-08	<u>2008-09</u>
ALLIED HEALTH SCIENCES	1,522	1,767	1,764*	1,960	2,314
ARTS & SCIENCES	1,592	1,743	1,783	1,837	1,763
BUSINESS	2,151	2,173	2,205	2,364	2,473
COLLEGE OF PROF & TECH STUDIES	108	210	216	256	223
EDUCATION & HUMAN SERVICES	2,179	2,218	2,114*	2,013	1,993
KENDALL COLLEGE OF ART & DESIGN	931	1,036	1,082	1,180	1,352
MICHIGAN COLLEGE OF OPTOMETRY	131	131	133	138	146
PHARMACY	456	489	515	542	546
TECHNOLOGY	2,317	2,395	2,263	2,264	2,160
UNIVERSITY COLLEGE	416	385	500	533	562
TOTAL	11,803	12,547	12,575	13,087	13,532

<sup>\*</sup> Totals for Allied Health Sciences & Education and Human Services differ from the official 4th day count. 8 students in nursing were incorrectly coded to Education & Human Services.

# PERCENT OF STUDENTS BY COLLEGE FALL SEMESTER 2008



#### STUDENT ENROLLMENT BY COLLEGE

TOTAL	13,532
UNIVERSITY COLLEGE	562
TECHNOLOGY	2,160
PHARMACY	546
MICHIGAN COLLEGE OF OPTOMETRY	146
KENDALL COLLEGE OF ART & DESIGN	1,352
EDUCATION & HUMAN SERVICES	1,993
COLLEGE OF PROF & TECH STUDIES	223
BUSINESS	2,473
ARTS & SCIENCES	1,763
ALLIED HEALTH SCIENCES	2,314

<sup>\*</sup>Totals for Allied Health Sciences & Education and Human Services differ from the official 4th day count. 8 students in Nursing were incorrectly coded to Education & Human Services.

#### ENROLLMENT SUMMARY FALL 2008

	FULL.	<u>-TIME</u>	PART-	<u>-TIME</u>	<u>TOTAL</u>
UNDERGRADUATE STUDENTS	9,093	74%	3,152	26%	12,245
GRADUATE STUDENTS	103	17%	492	83%	595
FIRST PROFESSIONAL STUDENTS	675	98%	17	2%	692
ALL STUDENTS	9,871	73%	3,661	27%	13,532

000000000000000000000000000000000000000	>000000000	000000	00000000	0000000	2000000000
	<u>ME</u>	<u>N</u>	WON	<u>IEN</u>	<u>TOTAL</u>
TOTAL FULL-TIME	5,272	54%	4,538	46%	9,810
TOTAL PART-TIME	1,639	44%	2,083	56%	3,722
TOTALS	6,911	51%	6,621	49%	13,532

••••••••••••••••••••••••••

	FALL 2006	<b>FALL 2007</b>	FALL 2008
FTIAC'S * (First Time In Any College)	2,195	2,340	2,403
READMITS	477	439	441
TRANSFERS	1,645	1,489	1,597
CONTINUING	8,245	8,802	9,059
GUEST	13	17	32
TOTAL	12,575	13,087	13,532

<sup>\*</sup> Includes all students, F-T, P-T, degree-seeking and non-degree-seeking.

***************************************	*******************************	***************************************	>00000000000
FRESHMAN	FALL 2006	<b>FALL 2007</b>	FALL 2008
APPLIED	N/A**	9,097	11,767
ACCEPTED	N/A**	5,403	6,449
ENROLLED	2,195	2,340	2,403
RATIO of ACCEPTED to ENROLLED	N/A**	0.43	0.37

<sup>\*\*</sup> Due to Banner conversion issues this number is unavailable.

***************************************	,,,,,,,,,,,,,,,,,,,,,,,,,,,,,,,,,,,,,,,	,,,,,,,,,,,,,,,,,,,,,,,,,,,,,,,,,,,,,,,	,,,,,,,,,,,,,,,,,,,,,,,,,,,,,,,,,,,,,,,
	<b>FALL 2006</b>	<b>FALL 2007</b>	<b>FALL 2008</b>
TOTAL	12,575	13,087	13,532
OFF CAMPUS	2,007	2,227	2,513
ON CAMPUS	10,568	10,860	11,019
KENDALL	1,082	1,180	1,352
BIG RAPIDS	9,486	9,680	9,667
IN RESIDENCE HALLS	3,549	3,472	3,541
IN APARTMENTS	375	362	523
COMMUTERS	5,562	5,846	5,603

#### **COMPARATIVE FALL ENROLLMENT REPORT BY COLLEGE**

COLLEGE	<u>MEN</u>	WOMEN	2007 <u>TOTAL</u>	2008 <u>TOTAL</u>
ALLIED HEALTH SCIENCES	405	1,909	1,960	2,314
Associate Degree	165	739	966	904
Bachelor Degree	231	1,104	919	1,335
Certificate	2	8	17	10
Master's Degree	6	53	43	59
Undeclared Major Grad.	0	1	8	1
Undeclared Major U.G.	1	4	1	5
ARTS & SCIENCES	742	1,021	1,837	1,763
Associate Degree	336	344	762	680
Bachelor Degree	362	618	949	980
Undeclared Major	44	59	126	103
BUSINESS	1,467	1,006	2,364	2,473
Associate Degree	181	185	299	366
Bachelor Degree	1,181	745	1,871	1,926
Certificate	3	6	31	9
Master's Degree	96	67	147	163
Undeclared Major	6	3	16	9
COLLEGE OF PROF & TECH STUDIES	197	26	256	223
Bachelor Degree	196	26	210	222
Undeclared Major	1	0	46	1
EDUCATION & HUMAN SERVICES	972	1,021	2,013	1,993
Associate Degree	210	119	306	329
Bachelor Degree	629	691	1,354	1,320
Certificate	1	0	0	1
Master's Degree	108	159	292	267
Spec. Stu. (non-degree cert.)	7	17	11	24
Undeclared Major Grad.	15	33	42	48
Undeclared Major U.G.	2	2	8	4
KENDALL COLLEGE OF ART & DESIGN	504	848	1,180	1,352
Associate Degree	0	1	0	1
Bachelor Degree	429	704	1,020	1,133
Master's Degree	19	33	36	52
Spec. Stu. (non-degree cert.)	8	3	3	11
Undeclared	48	107	121	155
MICHIGAN COLLEGE OF OPTOMETRY	59	87	138	146
O.D. Degree	59	87	138	146
PHARMACY	241	305	542	546
Pharm D Degree	241	305	542	546
TECHNOLOGY	2,021	139	2,264	2,160
Associate Degree	710	67	890	777
Bachelor Degree	1,294	67	1,344	1,361
Certificate	12	5	17	17
Undeclared Major	5	0	13	5
UNIVERSITY COLLEGE	303	259	533	562
Associate Degree	272	225	468	497
Undeclared Major	31	34	65	65
TOTAL	6,911	6,621	13,087	13,532

SCH/FTE/FYES

Student Credit Hours (SCH) Produced By Campus

STUDENT CREDIT HOURS	FALL 2006	FALL 2007	FALL 2008	<u>% Δ '07 to '08</u>
BIG RAPIDS	126,854	128,634	128,333	0%
KENDALL	11,820	12,845	14,619	14%
OTHER CAMPUSES	15,374	17,314	19,234	11%
TOTAL	154,048	158,793	162,186	2%

#### Student Credit Hours (SCH) Produced By Student Level

Fall Semester	Undergrad	Graduate	1st Prof	Total
2003	134,923	2,934	9,700	147,557
2004	135,193	3,091	9,827	148,111
2005	142,653	3,068	10,467	156,188
2006	140,328	3,063	10,657	154,048
2007	143,998	3,426	11,369	158,793
2008	147,326	3,380	11,480	162,186

#### Full-Time Equated Student (FTE) By Student Level

Fall Semester	Undergrad	Graduate	1st Prof	Total
2003	8,995	245	575	9,815
2004	9,013	258	587	9,858
2005	9,510	256	620	10,386
2006	9,355	255	648	10,258
2007	9,600	286	680	10,566
2008	9,822	282	692	10,796

Source: Office of Institutional Research and Testing

#### **Full-Year Equated Student (FYES)**

Academic Year	FYES
03/04	10,340
04/05	10,548
05/06	11,063
06/07	11,098
07/08	11,392

Michigan HEIDI Database, Appendix A, Budget Office

#### COMPARATIVE FALL ENROLLMENT AND STUDENT CREDIT HOUR (SCH) PRODUCTION BY SITE

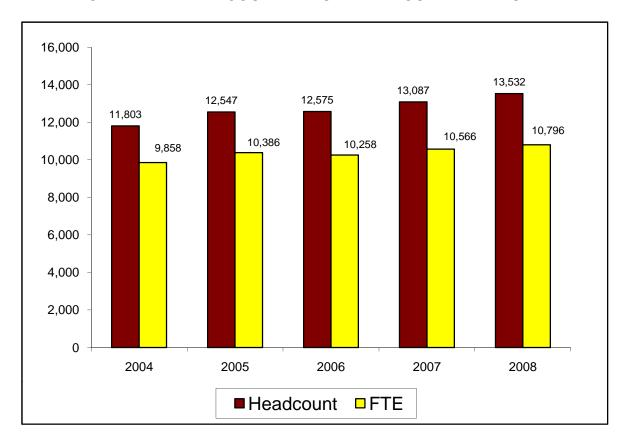
#### **Student Headcount**

SCH's

\*Headcount based on where student enrolled \*SCH's based on Course Credit Production

Stude	Student Course						
Site				Section	n		
Code	Site	Fall 2007	Fall 2008	Code	Site	Fall 2007	Fall 2008
AG	Grand Rapids	879	888	AG	Grand Rapids	6,448	7,308
EA	Auburn Hills	0	2	EA	Auburn Hills	0	0
ED	Dearborn	11	3	ED	Dearborn	9	0
EF	Flint	244	207	EF	Flint	2,374	2,185
EG	Garden City	32	40	EG	Garden City	177	301
EH	Howell	9	19	EH	Howell	89	69
EL	Lansing	83	106	EL	Lansing	920	1,108
EM	Midland/University Center	74	121	EM	Midland/University Center	554	618
EP	Port Huron	7	17	EP	Port Huron	12	170
ER	Warren	22	23	ER	Warren	93	138
EU	Utica/Clinton Township	35	50	EU	Utica/Clinton Township	238	363
K	Kendall	1,182	1,357	K	Kendall	12,845	14,619
M	Main Big Rapids	9,680	9,662	M	Main Big Rapids	128,660.50	128,504.50
MB	Big Rapids/CPTS	230	228	MB	Big Rapids/CPTS	2,211	2,957
MH	Harrison	16	28	MH	Harrison	65	132
NA	Alpena	0	8	NA	Alpena	0	62
NB	Bay Mills CC	8	0	NB	Bay Mills CC	98	0
NE	Escanaba	23	10	NE	Escanaba	296	204
NG	Gaylord	9	4	NG	Gaylord	96	0
NL	Ludington	28	28	NL	Ludington	0	0
NP	Petoskey	36	7	NP	Petoskey	147	0
NS	Scottville	0	1	NS	Scottville	219	144
NT	Traverse City	299	349	NT	Traverse City	1,948	2,283
0	Off-campus	2	3	0	Off-campus	0	0
OL	Online	60	234	OL	Online	0	0
OS	Study Away	0	0	os	Study Away	173	92
WD	Dowagiac	64	88	WD	Dowagiac	556	495
WK	Kalamazoo	32	25	WK	Kalamazoo	228	261
WM	Muskegon	21	24	WM	Muskegon	303	157
WN	Niles	1	0	WN	Niles	33	15

#### TOTAL FALL HEADCOUNT ENROLLMENT COMPARED TO FTE



Fall <u>Semester</u>	<u>Headcount</u>	<u>FTE</u>
2004	11,803	9,858
2005	12,547	10,386
2006	12,575	10,258
2007	13,087	10,566
2008	13,532	10,796

#### COMPARATIVE FALL ENROLLMENT BY RACE/ETHNIC ORIGIN

	2007 TOTAL		2008 TOTAL				DIFFERENCE
AMERICAN INDIAN/ALASKAN NATIVE	114	1%	108	1%	-6		
ASIAN OR PACIFIC ISLANDER	269	2%	259	2%	-10		
BLACK	840	7%	843	6%	3		
FOREIGN	157	1%	163	1%	6		
HISPANIC	246	2%	259	2%	13		
WHITE	10,879	83%	10,857	80%	-22		
UNREPORTED	582	4%	1,043	8%	461		
TOTAL	13,087		13,532		445		

The following definitions are used in determining racial/ethnic designations:

#### **American Indian or Alaskan Native:**

A person having origins in any of the original peoples of North America.

#### **Asian or Pacific Islander:**

A person having origins in any of the original peoples of the Far East, Southeast Asia, the Indian Subcontinent or the Pacific Islands.

#### **Black (not of Hispanic Origin):**

A person having origins in any of the black racial groups of Africa.

#### Foreign:

A person who is not a citizen of the United States, and who is in this country on a temporary basis and does not have a right to remain indefinitely.

#### Hispanic:

A person of Mexican, Puerto Rican, Cuban, Central or South American or other Spanish culture or origin.

#### White (not of Hispanic origin):

A person having origins in any of the original peoples of Europe, North Africa or the Middle East.

# ETHNIC DISTRIBUTION BY COLLEGE FALL 2008

COLLEGE	American Indian/Native	Asian or Pacific	Black	Foreign	<u>Hispanic</u>	White	Not	Total
	<u>Alaskan</u>	<u>Islander</u>	DIACK	<u>Foreign</u>	піѕрапіс	wnite	Reported	<u>Total</u>
Allied Health Sciences	04	0.4	07	4	00	4.050	00	4 000
Female Male	21 4	34 8	97 22	4 2	38 11	1,653 352	62 6	1,909 405
Total	2 <b>5</b>	<b>42</b>	119	6	49	2,005	<b>68</b>	<b>2,314</b>
Arts & Sciences	20			·	-10	2,000	00	2,014
Female	8	35	71	11	20	866	10	1,021
Male	8	26	42	17	12	632	5	742
Total	16	61	113	28	32	1,498	15	1,763
Business								
Female	9	11	74	12	21	842	37	1,006
Male	23	27	81	37	14	1,231	54	1,467
Total	32	38	155	49	35	2,073	91	2,473
College of Prof & Tech Studies								
Female	0	1	2	0	1	17	5	26
Male	0	3	6	0	1	167	20	197
Total	0	4	8	0	2	184	25	223
Education & Human Services	_							
Female	7	9	143	3	25	776	58	1,021
Male Total	6 <b>13</b>	5 <b>14</b>	79 <b>222</b>	1 <b>4</b>	20 <b>45</b>	826 <b>1,602</b>	35 <b>93</b>	972 <b>1,993</b>
		14	222	4	43	1,002	93	1,993
Kendall College of Art and Desig Female	<u>n</u> 4	3	24	5	20	337	455	848
Male	0	3 10	24 27	0	13	195	455 259	504
Total	4	13	51	5	33	532	714	1,352
Michigan College of Optometry								,
Female	0	7	2	6	1	71	0	87
Male	0	2	0	0	0	57	0	59
Total	0	9	2	6	1	128	0	146
Pharmacy Pharmacy								
Female	0	24	8	19	4	250	0	305
Male	2	18	11	15	0	194	1	241
Total	2	42	19	34	4	444	1	546
<u>Technology</u>								
Female	0	5	9	1	2	121	1	139
Male	8	22	49	30	36	1,854	22	2,021
Total	8	27	58	31	38	1,975	23	2,160
University College	_	-	50	•	4.0	460		050
Female	5	5	52	0	10 10	183	4	259
Male Total	3 <b>8</b>	4 <b>9</b>	44 <b>96</b>	0 <b>0</b>	10 <b>20</b>	233 <b>416</b>	9 <b>13</b>	303 <b>562</b>
	U	9	30	U	20	710	13	302
Total Female	F 4	404	400	04	4.40	F 440	000	0.004
Total Male	54 54	134 125	482 361	61 102	142 117	5,116 5,741	632 411	6,621 6,911

CALLIED HEALTH SCIENCES		ALL OLIVILOTE	1.			
Pre-Medical Technology ASS	COLLEGE	2004/05	2005/06	2006/07	2007/08	2008/09
Pre-Medical Technology ASS	ALLIED HEALTH SCIENCES					
Pre-Medical Technology AAS         0         0         14         3         3           Pre-Medical Technology BS         0         0         0         14         16         32           On-Campus Total         0         0         14         16         32           DEPARTMENT TOTAL         0         0         14         16         32           CLINICAL LAB, RESP CARE, & HLTH ADMIN           Coding/Reimbursement Specialist CERT         0         0         0         0         2           Environmental Health & Safety Management         0         0         6         0         1           Health Information Technology AAS         0         0         33         35         35           Health Information Technology AAS         0         0         8         13         11           Medical Record Administration BS         0         0         24         1         1           Medical Record Administration BS         0         0         8         13         11           Medical Record Administration BS         0         0         63         63         47           Nuclear Medicine Technology AAS         0         0         43         52 <td></td> <td></td> <td></td> <td></td> <td></td> <td></td>						
Pre-Medical Technology BS						
On-Campus Total         0         0         14         16         32           DEPARTMENT TOTAL         0         0         14         16         32           CLINICAL LAB, RESP CARE, & HLTH ADMIN         Coding/Reimbursement Specialist CERT         0         0         0         0         2           Environmental Health & Safety Management         0         0         0         0         1           Health Information Technology AAS         0         0         214         245         274           Health Information Technology AAS         0         0         0         0         0         17           Medical Laboratory Technology AAS         0         0         24         1         1           Medical Technology BS         0         0         0         0         0         17           Medical Record Technology BS         0         0         63         63         47           Nuclear Medicine Technology BS         0         0         0         0         2         46           Nuclear Medicine Technology AAS         0         0         0         0         0         2         7           Pre-Health Information Enhology AAS         0         0	Pre-Medical Technology AAS	0	0	14	3	3
DEPARTMENT TOTAL	Pre-Medical Technology BS	0	0	0	13	29
DEPARTMENT TOTAL	On-Campus Total	0	0	14	16	32
CLINICAL LAB, RESP CARE, & HLTH ADMIN	•	•	-			
Coding/Reimbursement Specialist CERT	DEPARIMENT TOTAL	0	0	14	16	32
Coding/Reimbursement Specialist CERT	CLINICAL LAB RESP CARE & HITH ADM	ЛIN				
Environmental Health & Safety Management   0			Ο	Ω	0	2
Health Care Systems Administration BS						
Health Information Technology AAS						=
Health Information Management BS			_		_	
Medical Laboratory Technology AAS         0         0         24         1         1           Medical Record Administration BS         0         0         24         1         1           Medical Record Technology AAS         0         0         0         0         3         3           Muclear Medicine Technology BS         0         0         0         43         52         46           Nuclear Medicine Technology BS         0         0         0         0         27           Phebbotromy CERT         0         0         5         5         1         7         1         7         1         7         1         1         22         17         1         1         22         17         1         1         22         17         1         1         2         1         1         2         1         1         2         1         1         2         1         1         2         1         1         2         1         1         2         1         1         2         1         1         2         1         1         2         1         1         2         1         1         2         1         1 <td></td> <td></td> <td></td> <td></td> <td></td> <td></td>						
Medical Record Administration BS					-	
Medical Record Technology AAS         0         0         0         0         3         47           Medical Technology BS         0         0         63         63         47           Nuclear Medicine Technology BS         0         0         0         0         27           Phlebotromy CERT         0         0         5         5         1           Pre-Health Care Systems Administration BS         0         0         18         22         17           Pre-Health Information Management AAS         0         0         0         1         2           Pre-Health Information Technology AAS         0         0         8         9         5           Pre-Hedical Laboratory Technology AAS         0         0         4         7         11           Pre-Medical Record Administration BS         0         0         3         2         1           Pre-Medical Record Technology AAS         0         0         0         0         0         1           Pre-Nuclear Medicine BS         0         0         0         0         0         0         0         1           Pre-Respiratory Care AAS         0         0         0         0         0						
Medical Technology AS			_			
Nuclear Medicine Technology AS   0						
Nuclear Medicine Technology BS						
Phlebotomy CERT						
Pre-Health Care Systems Administration BS		-	-			
Pre-Health Information Management AAS         0         0         0         1         2           Pre-Health Information Technology AAS         0         0         8         9         5           Pre-Medical Laboratory Technology AAS         0         0         4         7         11           Pre-Medical Record Administration BS         0         0         0         0         0         1           Pre-Medical Record Technology AAS         0         0         0         0         0         1           Pre-Nuclear Medicine AS         0         0         0         0         0         0         20           Pre-Nuclear Medicine BS         0         0         0         0         0         20         20           Pre-Respiratory Care AAS         0         0         0         32         34         34         34           On-Campus Total         0         0         537         565         617						
Pre-Health Information Technology AAS         0         0         8         9         5           Pre-Medical Laboratory Technology AAS         0         0         4         7         11           Pre-Medical Record Administration BS         0         0         3         2         1           Pre-Medical Record Technology AAS         0         0         0         0         0           Pre-Nuclear Medicine AAS         0         0         0         0         20           Pre-Respiratory Care AAS         0         0         0         17         31         22           Respiratory Care AAS         0         0         17         31         22           Respiratory Care AAS         0         0         32         34         34           On-Campus Total         0         0         537         565         617           OFF-CAMPUS         Trace         0         0         14         8         7           Coding/Reimbursement Specialist CERT         0         0         14         8         7           Fre-CAMPUS         Coding/Reimbursement Specialist CERT         0         0         14         8         7           Health Information Ma						
Pre-Medical Laboratory Technology AAS         0         0         4         7         11           Pre-Medical Record Administration BS         0         0         0         0         1           Pre-Medical Record Technology AAS         0         0         0         0         0         1           Pre-Nuclear Medicine BS         0         0         0         0         0         20           Pre-Nuclear Medicine BS         0         0         0         0         0         20           Pre-Respiratory Care AAS         0         0         17         31         22           Respiratory Care AAS         0         0         32         34         34           On-Campus Total         0         0         32         34         34           Or-CAMPUS         0         0         14         8         7           Coding/Reimbursement Specialist CERT         0         0         14         8         7           Environmental Health & Safety Management         0         0         1         0         0           Health Information Technology AAS         0         0         41         47         75           Health Information Management BS <td></td> <td>-</td> <td>-</td> <td></td> <td></td> <td></td>		-	-			
Pre-Medical Record Administration BS         0         0         3         2         1           Pre-Medical Record Technology AAS         0         0         0         0         0         1           Pre-Nuclear Medicine AS         0         0         0         0         0         20           Pre-Respiratory Care AAS         0         0         17         31         22           Respiratory Care AAS         0         0         32         34         34           On-Campus Total         0         0         537         565         617           OFF-CAMPUS         Coding/Reimbursement Specialist CERT         0         0         14         8         7           Coding/Reimbursement Specialist CERT         0         0         14         8         7           Environmental Health & Safety Management         0         0         1         0         0           Health Information Technology AAS         0         0         41         47         75           Health Information Management BS         0         0         0         0         17           Medical Record Technology AAS         0         0         0         0         17			_			
Pre-Medical Record Technology AAS         0         0         0         0         1           Pre-Nuclear Medicine AAS         0         0         0         0         0         20           Pre-Respiratory Care AAS         0         0         17         31         22           Respiratory Care AAS         0         0         32         34         34           On-Campus Total         0         0         537         565         617           OFF-CAMPUS         Coding/Reimbursement Specialist CERT         0         0         14         8         7           Environmental Health & Safety Management         0         0         1         0         0           Health Information Technology AAS         0         0         41         47         75           Health Information Management BS         0         0         0         0         17           Medical Record Technology AAS         0         0         0         0         17           Medical Record Technology BS         0         0         0         0         1           Pre-Nuclear Medicine AAS         0         0         0         0         0         0           Pre-		-				
Pre-Nuclear Medicine AAS         0         0         59         45         39           Pre-Nuclear Medicine BS         0         0         0         0         20           Pre-Respiratory Care AAS         0         0         32         34         34           On-Campus Total         0         0         537         565         617           OFF-CAMPUS         Coding/Reimbursement Specialist CERT         0         0         14         8         7           Environmental Health & Safety Management         0         0         1         0         0           Health Care Systems Administration BS         0         0         41         47         75           Health Information Technology AAS         0         0         41         47         75           Health Information Management BS         0         0         0         62         38           Health Information Management BS         0         0         76         62         38           Health Information Management BS         0         0         0         0         17           Medical Record Technology AAS         0         0         0         0         0         17			_			
Pre-Nuclear Medicine BS         0         0         0         0         20           Pre-Respiratory Care AAS         0         0         17         31         22           Respiratory Care AAS         0         0         32         34         34           On-Campus Total         0         0         537         565         617           OFF-CAMPUS         Coding/Reimbursement Specialist CERT         0         0         14         8         7           Environmental Health & Safety Management         0         0         14         8         7           Environmental Health & Safety Management         0         0         14         8         7           Health Information Technology AAS         0         0         41         47         75           Health Information Management BS         0         0         76         62         38           Health Information Management BS         0         0         76         62         38           Health Information Management BS         0         0         76         62         38           Health Information Management BS         0         0         0         0         17           Medical Record Administ			_			
Pre-Respiratory Care AAS         0         0         17         31         22           Respiratory Care AAS         0         0         32         34         34           On-Campus Total         0         0         537         565         617           OFF-CAMPUS         Coding/Reimbursement Specialist CERT         0         0         14         8         7           Environmental Health & Safety Management         0         0         1         0         0           Health Information Technology AAS         0         0         41         47         75           Health Information Technology AAS         0         0         76         62         38           Health Information Management BS         0         0         0         0         17           Medical Record Administration BS         0         0         0         0         17           Medical Record Technology AAS         0         0         0         0         4           Nuclear Medicine Technology AAS         0         0         0         6         35           Phlebotomy         0         0         6         0         0           Pre-Nexipiratory Care AAS <th< td=""><td></td><td>-</td><td>-</td><td></td><td></td><td></td></th<>		-	-			
Respiratory Care AAS   0   0   0   32   34   34						
On-Campus Total         0         0         537         565         617           OFF-CAMPUS         Coding/Reimbursement Specialist CERT         0         0         14         8         7           Environmental Health & Safety Management         0         0         14         47         75           Health Care Systems Administration BS         0         0         41         47         75           Health Information Technology AAS         0         0         76         62         38           Health Information Management BS         0         0         0         0         0         17           Medical Record Administration BS         0         0         0         0         0         17           Medical Record Technology AAS         0         0         0         0         0         17           Medical Record Technology AAS         0         0         0         0         4         1           Phelebotomy         0         0         0         0         6         35           Phelbotomy         0         0         0         0         0         1           Pre-Respiratory Care AAS         0         0         0						
OFF-CAMPUS         Coding/Reimbursement Specialist CERT         0         0         14         8         7           Environmental Health & Safety Management         0         0         1         0         0           Health Care Systems Administration BS         0         0         41         47         75           Health Information Technology AAS         0         0         76         62         38           Health Information Management BS         0         0         0         0         17           Medical Record Administration BS         0         0         16         2         1           Medical Record Technology AAS         0         0         0         0         4           Muclear Medicine Technology BS         0         0         0         6         35           Phlebotomy         0         0         6         0         0           Pre-Nuclear Medicine AAS         0         0         0         0         0           Pre-Respiratory Care AAS         0         0         0         0         1           Respiratory Care AAS         0         0         0         104         0           Off-Campus Total         0 <td< td=""><td></td><td></td><td></td><td></td><td></td><td></td></td<>						
Coding/Reimbursement Specialist CERT	On-Campus Total	U	U	537	565	617
Coding/Reimbursement Specialist CERT	OFF-CAMPUS					
Environmental Health & Safety Management   0		0	0	14	8	7
Health Care Systems Administration BS						
Health Information Technology AAS   0					-	-
Health Information Management BS						
Medical Record Administration BS         0         0         16         2         1           Medical Record Technology AAS         0         0         0         0         4           Nuclear Medicine Technology BS         0         0         0         6         35           Phlebotomy         0         0         6         0         0           Pre-Nuclear Medicine AAS         0         0         0         0         0           Pre-Respiratory Care AAS         0         0         4         7         8           Respiratory Care AAS         0         0         103         100         104           Off-Campus Total         0         0         103         100         104           Off-Campus Total         0         0         798         797         907           DENTAL HYGIENE & MEDICAL IMAGING         Dental Hygiene AAS         0         0         101         104         101           Diagnostic Medical Sonography AAS         0         0         26         26         19           Radiography AAS         0         0         95         131         127           Pre-Diagnostic Medical Sonography AAS         0         0						
Medical Record Technology AAS         0         0         0         0         4           Nuclear Medicine Technology BS         0         0         0         6         35           Phlebotomy         0         0         6         0         0           Pre-Nuclear Medicine AAS         0         0         0         0         1           Pre-Respiratory Care AAS         0         0         4         7         8           Respiratory Care AAS         0         0         103         100         104           Off-Campus Total         0         0         261         232         290           DEPARTMENT TOTAL         0         0         798         797         907           DENTAL HYGIENE & MEDICAL IMAGING         Dental Hygiene AAS         0         0         101         104         101           Diagnostic Medical Sonography AAS         0         0         101         104         101           Dental Hygiene AAS         0         0         0         70         79         68           Pre-Diagnostic Medical Sonography AAS         0         0         36         66         70           Pre-Daignostic Medical Sonography AAS         0 </td <td></td> <td></td> <td></td> <td></td> <td></td> <td></td>						
Nuclear Medicine Technology BS         0         0         0         6         35           Phlebotomy         0         0         6         0         0           Pre-Nuclear Medicine AAS         0         0         0         0         1           Pre-Respiratory Care AAS         0         0         4         7         8           Respiratory Care AAS         0         0         103         100         104           Off-Campus Total         0         0         261         232         290           DEPARTMENT TOTAL         0         0         798         797         907           DENTAL HYGIENE & MEDICAL IMAGING         Dental Hygiene AAS         0         0         101         104         101           Diagnostic Medical Sonography AAS         0         0         26         26         19           Radiography AAS         0         0         70         79         68           Pre-Dental Hygiene AAS         0         0         36         66         70           Pre-Radiography AAS         0         0         111         113         147           On-Campus Total         0         0         439         519			_			
Phlebotomy         0         0         6         0         0           Pre-Nuclear Medicine AAS         0         0         0         0         1           Pre-Respiratory Care AAS         0         0         4         7         8           Respiratory Care AAS         0         0         103         100         104           Off-Campus Total         0         0         261         232         290           DEPARTMENT TOTAL         0         0         798         797         907           DENTAL HYGIENE & MEDICAL IMAGING         0         0         798         797         907           DENTAL HYGIENE & MEDICAL IMAGING         0         0         101         104         101           Dental Hygiene AAS         0         0         101         104         101           Diagnostic Medical Sonography AAS         0         0         26         26         19           Radiography AAS         0         0         95         131         127           Pre-Diagnostic Medical Sonography AAS         0         0         36         66         70           Pre-Radiography AAS         0         0         111         113 <t< td=""><td></td><td></td><td></td><td></td><td></td><td></td></t<>						
Pre-Nuclear Medicine AAS       0       0       0       0       1         Pre-Respiratory Care AAS       0       0       4       7       8         Respiratory Care AAS       0       0       103       100       104         Off-Campus Total       0       0       261       232       290         DENTAL HYGIENE & MEDICAL IMAGING       0       0       798       797       907         Dental Hygiene AAS       0       0       101       104       101         Diagnostic Medical Sonography AAS       0       0       26       26       19         Radiography AAS       0       0       70       79       68         Pre-Dental Hygiene AAS       0       0       95       131       127         Pre-Diagnostic Medical Sonography AAS       0       0       36       66       70         Pre-Radiography AAS       0       0       111       113       147         On-Campus Total       0       0       439       519       532         Off-Campus Total       0       0       1       0       26						
Pre-Respiratory Care AAS       0       0       4       7       8         Respiratory Care AAS       0       0       103       100       104         Off-Campus Total       0       0       261       232       290         DENTAL MAGING         Dental Hygiene AAS       0       0       101       104       101         Diagnostic Medical Sonography AAS       0       0       26       26       19         Radiography AAS       0       0       70       79       68         Pre-Dental Hygiene AAS       0       0       95       131       127         Pre-Diagnostic Medical Sonography AAS       0       0       36       66       70         Pre-Radiography AAS       0       0       111       113       147         On-Campus Total       0       0       439       519       532         Off-Campus Total       0       0       1       0       26						
Respiratory Care AAS       0       0       103       100       104         Off-Campus Total       0       0       261       232       290         DEPARTMENT TOTAL       0       0       798       797       907         DENTAL HYGIENE & MEDICAL IMAGING         Dental Hygiene AAS       0       0       101       104       101         Diagnostic Medical Sonography AAS       0       0       26       26       19         Radiography AAS       0       0       70       79       68         Pre-Dental Hygiene AAS       0       0       95       131       127         Pre-Diagnostic Medical Sonography AAS       0       0       36       66       70         Pre-Radiography AAS       0       0       36       66       70         Pre-Radiography AAS       0       0       111       113       147         On-Campus Total       0       0       439       519       532         Off-Campus Total       0       0       1       0       26						
Off-Campus Total         0         0         261         232         290           DEPARTMENT TOTAL         0         0         798         797         907           DENTAL HYGIENE & MEDICAL IMAGING           Dental Hygiene AAS         0         0         101         104         101           Diagnostic Medical Sonography AAS         0         0         26         26         19           Radiography AAS         0         0         70         79         68           Pre-Dental Hygiene AAS         0         0         95         131         127           Pre-Diagnostic Medical Sonography AAS         0         0         36         66         70           Pre-Radiography AAS         0         0         111         113         147           On-Campus Total         0         0         439         519         532           Off-Campus Total         0         0         1         0         26						
DEPARTMENT TOTAL         0         0         798         797         907           DENTAL HYGIENE & MEDICAL IMAGING           Dental Hygiene AAS         0         0         101         104         101           Diagnostic Medical Sonography AAS         0         0         26         26         19           Radiography AAS         0         0         70         79         68           Pre-Dental Hygiene AAS         0         0         95         131         127           Pre-Diagnostic Medical Sonography AAS         0         0         36         66         70           Pre-Radiography AAS         0         0         111         113         147           On-Campus Total         0         0         439         519         532           Off-Campus Total         0         0         1         0         26           Off-Campus Total         0         0         1         0         26						
DENTAL HYGIENE & MEDICAL IMAGING         Dental Hygiene AAS       0       0       101       104       101         Diagnostic Medical Sonography AAS       0       0       26       26       19         Radiography AAS       0       0       70       79       68         Pre-Dental Hygiene AAS       0       0       95       131       127         Pre-Diagnostic Medical Sonography AAS       0       0       36       66       70         Pre-Radiography AAS       0       0       111       113       147         On-Campus Total       0       0       439       519       532         OFF-CAMPUS         Dental Hygiene AAS       0       0       1       0       26         Off-Campus Total       0       0       1       0       26	•					
Dental Hygiene AAS       0       0       101       104       101         Diagnostic Medical Sonography AAS       0       0       26       26       19         Radiography AAS       0       0       70       79       68         Pre-Dental Hygiene AAS       0       0       95       131       127         Pre-Diagnostic Medical Sonography AAS       0       0       36       66       70         Pre-Radiography AAS       0       0       111       113       147         On-Campus Total       0       0       439       519       532         OFF-CAMPUS         Dental Hygiene AAS       0       0       1       0       26         Off-Campus Total       0       0       1       0       26	DEPARTMENT TOTAL	0	0	798	797	907
Dental Hygiene AAS       0       0       101       104       101         Diagnostic Medical Sonography AAS       0       0       26       26       19         Radiography AAS       0       0       70       79       68         Pre-Dental Hygiene AAS       0       0       95       131       127         Pre-Diagnostic Medical Sonography AAS       0       0       36       66       70         Pre-Radiography AAS       0       0       111       113       147         On-Campus Total       0       0       439       519       532         OFF-CAMPUS         Dental Hygiene AAS       0       0       1       0       26         Off-Campus Total       0       0       1       0       26	<b>DENTAL HYGIENE &amp; MEDICAL IMAGING</b>					
Diagnostic Medical Sonography AAS       0       0       26       26       19         Radiography AAS       0       0       70       79       68         Pre-Dental Hygiene AAS       0       0       95       131       127         Pre-Diagnostic Medical Sonography AAS       0       0       36       66       70         Pre-Radiography AAS       0       0       111       113       147         On-Campus Total       0       0       439       519       532         OFF-CAMPUS         Dental Hygiene AAS       0       0       1       0       26         Off-Campus Total       0       0       1       0       26		0	0	101	104	101
Radiography AAS       0       0       70       79       68         Pre-Dental Hygiene AAS       0       0       95       131       127         Pre-Diagnostic Medical Sonography AAS       0       0       36       66       70         Pre-Radiography AAS       0       0       111       113       147         On-Campus Total       0       0       439       519       532         OFF-CAMPUS         Dental Hygiene AAS       0       0       1       0       26         Off-Campus Total       0       0       1       0       26						
Pre-Dental Hygiene AAS       0       0       95       131       127         Pre-Diagnostic Medical Sonography AAS       0       0       36       66       70         Pre-Radiography AAS       0       0       111       113       147         On-Campus Total       0       0       439       519       532         OFF-CAMPUS         Dental Hygiene AAS       0       0       1       0       26         Off-Campus Total       0       0       1       0       26		_				
Pre-Diagnostic Medical Sonography AAS       0       0       36       66       70         Pre-Radiography AAS       0       0       111       113       147         On-Campus Total       0       0       439       519       532         OFF-CAMPUS         Dental Hygiene AAS       0       0       1       0       26         Off-Campus Total       0       0       1       0       26						
Pre-Radiography AAS       0       0       111       113       147         On-Campus Total       0       0       439       519       532         OFF-CAMPUS       0       0       1       0       26         Off-Campus Total       0       0       1       0       26			-			
On-Campus Total         0         0         439         519         532           OFF-CAMPUS         50         0         0         1         0         26           Off-Campus Total         0         0         1         0         26           Off-Campus Total         0         0         1         0         26			-			
OFF-CAMPUS  Dental Hygiene AAS  Off-Campus Total  Off-Campus Total  Off-Campus Total  Off-Campus Total  Off-Campus Total  Off-Campus Total						
Dental Hygiene AAS         0         0         1         0         26           Off-Campus Total         0         0         1         0         26	•	•	-		2.3	
Off-Campus Total 0 0 1 0 26		-	-	_	_	
•						
DEPARTMENT TOTAL 0 0 440 519 558		U	U	1	U	
	DEPARTMENT TOTAL	0	0	440	519	558

COLLEGE	2004/05	2005/06	2006/07	2007/08	2008/09
ALLIED HEALTH SCIENCES					
HEALTH MANAGEMENT Environmental Health & Safety Management BS Environmental Health & Safety Technology Health Care Systems Administration Health Information Management BS Medical Record Administration Medical Record Technology Phlebotomy On-Campus Total	20 2 124 0 33 37 0 <b>216</b>	13 1 182 0 27 36 5 <b>264</b>	0 0 0 0 0 0	2 0 0 21 0 0 0 23	0 0 0 0 0 0
OFF-CAMPUS Coding/Reimbursement Specialist CERT Environmental Health & Safety Management Health Care Systems Administration Health Information Management BS Medical Record Administration Medical Record Technology Phlebotomy Off-Campus Total	32 21 12 0 15 66 8 <b>154</b>	12 13 30 0 16 85 18	0 0 0 0 0 0	3 0 0 10 0 0 0	0 0 0 0 0 0
DEPARTMENT TOTAL	370	438	0	36	0
HEALTH RELATED Diagnostic Medical Sonography Medical Laboratory Technology Medical Technology Nuclear Medicine Technology AAS Nuclear Medicine Technology BS Radiography Respiratory Care On-Campus Total	33 8 29 56 7 94 33 <b>260</b>	30 12 47 49 0 80 34 <b>252</b>	0 0 0 0 0 0	0 0 0 0 0 0	0 0 0 0 0 0
OFF-CAMPUS Respiratory Care Off-Campus Total	18 <b>18</b>	68 <b>68</b>	0 <b>0</b>	0 <b>0</b>	0 <b>0</b>
DEPARTMENT TOTAL	278	320	0	0	0
NURSING & DENTAL HYGIENE Dental Hygiene Nursing AAS Master of Science in Nursing On-Campus Total	113 96 10 <b>219</b>	109 72 1 <b>182</b>	0 0 0 <b>0</b>	0 0 0 <b>0</b>	0 0 0 <b>0</b>
OFF-CAMPUS Nursing BSN Master of Science in Nursing Off-Campus Total	126 0 <b>126</b>	183 13 <b>196</b>	0 0 <b>0</b>	0 0 <b>0</b>	0 0 <b>0</b>
DEPARTMENT TOTAL	345	378	0	0	0

# ENROLLMENT BY PROGRAM FALL SEMESTER

COLLEGE	2004/05	2005/06	2006/07	2007/08	2008/09
ALLIED HEALTH SCIENCES					
PRE-ALLIED HEALTH*					
Pre-Dental Hygiene	112	128	0	0	0
Pre-Diagnostic Medical Sonography	25	35	0	0	0
Pre-Health Care Systems Administration	8	9	0	0	0
Pre-Medical Laboratory Technology	2	9	0	0	0
Pre-Medical Record Technology	6	11	0	0	0
Pre-Medical Record Administration	1	4	0	0	0
Pre-Medical Technology	3	10	0	0	0
Pre-Nuclear Medicine 2-Yr	51	67	0	0	0
Pre-Nuclear Medicine 4-Yr	2	0	0	0	0
Pre-Nursing	179	218	0	0	0
Pre-Radiography	114	114	0	0	0
Pre-Respiratory Care	12	21	0	0	0
DEPARTMENT TOTAL	515	626	0	0	0
SCHOOL OF NURSING					
Nursing AAS	0	0	70	36	0
Nursing BS	0	0	0	20	5
Nursing BSN	0	0	24	31	105
Pre-Nursing AAS	0	0	208	11	7
Pre-Nursing BS	0	0	0	216	287
On-Campus Total	0	0	302	314	404
OFF-CAMPUS					
Nursing AAS	0	0	0	2	1
Nursing BS	0	0	0	217	347
Nursing BSN**	0	0	167	0	0
Nursing Education CERT	0	0	1	1	0
Master of Science in Nursing MSN	0	0	34	43	59
Off-Campus Total	0	0	202	263	407
DEPARTMENT TOTAL	0	0	504	577	811
UNDECLARED OFF-CAMPUS	14	5	8	7	5
UNDECLARED GRAD - OFF-CAMPUS	0	0	0	8	1
ON-CAMPUS TOTAL	1,210	1,324	772	903	1,585
OFF-CAMPUS TOTAL	312	443	314	391	729
COLLEGE TOTAL	1,522	1,767	1,086	1,294	2,314

<sup>\*</sup>These curricula are a subset of the base programs and are utilized by students who are academically admissible and are waiting to enter the technical phase of the program or by students who are fulfilling academic requirements for program admission.

<sup>\*\*</sup>Total off-campus SNUR Nursing BSN is 8 higher than the official 4th day count data due to being incorrectly coded to the College of Education

COLLEGE	2004/05	2005/06	2006/07	2007/08	2008/09
ARTS & SCIENCES					
BIOLOGICAL SCIENCES  Applied Biology BS  Applied Biology/Environmental Biology Track BS  Applied Biology/Forensic Biology Track BS  Applied Biology/Pre-Dentistry Track BS  Applied Biology/Pre-Medicine Track BS  Applied Biology/Pre-Optometry Track  Applied Biology/Pre-Physical Therapy Track BS  Applied Biology/Pre-Veterinary Medicine Track BS  Biochemistry BA  Biology BA  Biotechnology BS  Chemistry  Ornamental Horticulture Technology AAS  Pre-Science AAS	65 13 51 23 43 0 22 14 5 8 44 11 24 0	74 10 99 25 63 0 23 15 6 9 40 18 20 0	56 17 87 23 70 23 33 20 9 13 41 22 20 101	130 23 75 22 83 0 34 23 14 26 47 0 20 83	72 21 80 30 79 61 37 18 15 52 38 0 20 69
On-Campus Total	323	402	535	580	592
OFF-CAMPUS Applied Biology Off-Campus Total	0 <b>0</b>	0 <b>0</b>	1 1	0 <b>0</b>	0 <b>0</b>
DEPARTMENT TOTAL	323	402	536	580	592
HUMANITIES Applied Speech Communication AA Applied Speech Communication BS Communication BA History BA On-Campus Total	2 52 29 18 <b>101</b>	2 47 24 20 <b>93</b>	5 33 24 27 <b>89</b>	3 41 16 29 <b>89</b>	7 27 11 29 <b>74</b>
OFF-CAMPUS Applied Speech Communication BS History BA Off-Campus Total	0 18 <b>0</b>	0 20 <b>0</b>	1 27 <b>1</b>	0 29 <b>0</b>	0 1 <b>1</b>
DEPARTMENT TOTAL	101	93	90	89	75
LANGUAGES & LITERATURE English Composition BA English Literature BA Journalism and Technical Communication BS Liberal Arts AA Pre-Art AA Technical & Professional Communication BS Tech & Prof Comm/Automotive Writing Track BS Tech & Prof Comm/Multi Media Writing Track BS Tech & Prof Comm/Publication Mgmt Track BS Tech & Prof Comm/Sci & Medical Writing Track BS Tech & Prof Comm/Technical Journalism Track BS On-Campus Total	5 24 0 0 0 12 0 0 0 0 7 48	6 26 0 0 14 0 0 0 8 <b>54</b>	3 23 0 26 0 11 0 0 0 5 <b>68</b>	2 16 2 31 1 4 2 1 1 0 9	0 23 11 24 0 5 1 1 0 1 0
OFF-CAMPUS English Literature Tech & Prof Comm/Multi Media Writing Track BS Off-Campus Total	0 0 <b>0</b>	0 0 <b>0</b>	1 0 <b>1</b>	0 1 <b>1</b>	0 1 <b>1</b>
DEPARTMENT TOTAL	48	54	69	70	67

COLLEGE	2004/05	2005/06	2006/07	2007/08	2008/09
ARTS & SCIENCES					
MATHEMATICS Applied Mathematics BS Applied Mathematics/Actuarial Science Track BS Applied Mathematics/Computer Science Track BS Applied Mathematics/Operations Research Track BS Applied Mathematics/Statistics Track BS Mathematics BA Math/Science Technology Center Pre-Engineering AS	11 2 15 0 1 5 9	10 1 12 1 0 5 17	15 1 8 1 1 3 15 2	15 7 6 0 0 2 10 1	17 8 6 0 0 0 15 3
DEPARTMENT TOTAL	43	46	46	41	49
PHYSICAL SCIENCES Chemistry BA Industrial Chemistry Technology AAS Pre-Mortuary Science AS Pre-Optometry AS Pre-Pharmacy AS	0 6 0 0	0 6 0 0	0 5 3 101 503	31 1 7 44 543	28 2 4 14 506
DEPARTMENT TOTAL	6	6	612	626	554
PRE-PROF NON-SCIENCES Liberal Arts Pre-Art Pre-Law Pre-Public Administration Pre-Social Work Pre-Technical Communications AA	33 2 10 4 9	33 0 13 2 11 0	0 0 0 0 0	0 0 0 0 0	0 0 0 0 0
DEPARTMENT TOTAL	58	59	0	0	1
PRE-PROF SCIENCE Pre-Engineering Pre-Mortuary Science Pre-Optometry Pre-Pharmacy Pre-Psychology 2-Yr Pre-Science	2 3 88 441 13 82	2 5 113 429 5 104	0 0 0 0 0	0 0 0 0 0	0 0 0 0 0
DEPARTMENT TOTAL	629	658	0	0	0
Political Science BS Pre-Law AA Pre-Public Administration Pre-Social Work AA Pre-Psychology AA Psychology BS Public Administration BS Social Work BSW Sociology BA On-Campus Total	0 0 0 0 97 35 106 11 <b>249</b>	0 0 0 0 120 26 111 12 <b>269</b>	0 5 1 8 8 109 24 108 17 <b>280</b>	0 6 0 10 12 95 31 101 14 <b>269</b>	5 8 0 7 15 97 33 95 12 <b>272</b>
OFF-CAMPUS Psychology BS Social Work BSW Off-Campus Total	0 33 <b>33</b>	0 30 <b>30</b>	0 22 <b>22</b>	0 29 <b>29</b>	1 43 <b>44</b>
DEPARTMENT TOTAL	282	299	302	298	316

# ENROLLMENT BY PROGRAM FALL SEMESTER

COLLEGE	2004/05	2005/06	2006/07	2007/08	2008/09
ARTS & SCIENCES					
Fast Track - On Campus	97	118	111	115	88
Integrative Studies	3	6	12	17	21
Fast Track - Off Campus	0	0	3	0	0
Undeclared - Off Campus	2	2	1	1	0
ON-CAMPUS TOTAL	1,557	1,711	1,753	1,806	1,717
OFF-CAMPUS TOTAL	35	32	29	31	46
COLLEGE TOTAL	1,592	1,743	1,782	1,837	1,763

2011505		0005/00	0000/07	0007/00	0000/00
COLLEGE	2004/05	2005/06	2006/07	2007/08	2008/09
BUSINESS					
ACCOUNTING, FINANCE, & INFO STATISTICS					
Accountancy (Public Acct Track) BB	12	0	2	8	17
Accountancy BB	71	68	70	66	62
Accountancy AAS	0	15 4	18	16	20
Accountancy/CIS Accountancy/Finance BB	8 13	4 27	5 34	8 42	7 35
Computer Information Systems BS	0	0	86	84	71
Computer Information Systems AAS	Ö	Ö	18	9	19
Finance BB	38	34	39	34	33
Finance/Corporate Accounting Concentration BB	0	0	0	2	5
Finance/Investment Concentration BB	1	1	1	5	9
Finance/Real Estate Concentration BB	0	0	0	1	2
Homeland Sec Digital/Forensics CERT	0 0	0 0	0 0	0 0	1 32
Information Systems Management MISM On-Campus Total	143	149	<b>273</b>	<b>275</b>	313
•	143	143	213	213	313
OFF-CAMPUS	40	2	E1	E 1	71
Accountancy BB Accountancy/Finance BB	43 0	2 0	51 1	51 2	71 1
Accountancy Transfer	0	47	Ö	0	Ö
Computer Information Systems BS	Ö	0	45	60	71
Information Security and Intelligence BS	0	0	0	8	48
Information Systems Management MISM	0	0	0	0	25
Off-Campus Total	43	49	97	121	216
DEPARTMENT TOTAL	186	198	370	396	529
COLLEGE OF BUSINESS GRADUATE PROGRAMS					
Advanced Studies in Quality Management	0	0	1	0	0
Advanced Studies in System Integration	0	0	1	0	0
Advanced Studies Info Security & Networking Mgmt	0	0	0	1	0
Advanced Studies Outsourcing Management	0	0	0	1	0
Information Systems Management Information Systems Management Cond	37 2	21 2	17 0	29 0	0 0
Master of Business Administration	30	25	30	21	0
On-Campus Total	69	48	49	52	Ŏ
OFF-CAMPUS					
Master of Business Administration	26	22	37	72	0
Information Systems Management	16	<u></u> 19	9	25	Ö
Information Systems Management Cond	4	0	0	0	0
Off-Campus Total	46	41	46	97	0
DEPARTMENT TOTAL	115	89	95	149	0
COMPUTER INFORMATION SYSTEMS					
Computer Information Systems	136	107	0	0	0
Computer Information Systems	21	16	0	0	0
CIS Marketing	1	1	0	0	0
On-Campus Total	158	124	0	0	0
OFF-CAMPUS					
Computer Information Systems	48	51	0	0	0
Off-Campus Total	48	51	0	0	0
DEPARTMENT TOTAL	206	175	0	0	0

COLLEGE	2004/05	2005/06	2006/07	2007/08	2008/09
BUSINESS					
MANAGEMENT Adv Study Design/Innovation CERT Business Administration BB Business Admin/Legal Assisting Business Admin w/ Legal Studies BB Business Admin w/ Prof Tracks BS Business Admin/Transfer General Business AAS Hotel Mgmt/Rest.& Food Ind. Mgmt BS Human Resource Management BB International Business BB International Business CERT Legal Assistant Legal Studies AAS Management BB Marketing/Sales Master of Business Administration Operations and Supply Management BB Pre-Business AAS Pre-Professional Golf Mgmt BB Resort Management BB Restaurant & Food Industry Mgmt AAS Small Business & Entrepreneurship BB Small Business Management Supervision Certificate On-Campus Total	0 219 14 39 0 0 72 2 20 28 0 1 12 20 0 5 11 0 47 0 51 8 0 <b>549</b>	0 226 5 42 0 0 101 27 27 40 0 19 19 0 9 3 0 54 0 52 3 0 627	0 188 1 53 5 10 83 29 24 26 0 12 13 0 9 42 14 68 24 45 0 1 <b>647</b>	0 195 0 42 12 0 96 35 32 9 0 10 16 1 0 8 44 13 80 25 34 0 0 <b>652</b>	1 191 0 44 12 0 75 36 24 4 1 0 13 17 0 13 11 54 10 90 32 14 0 0
OFF-CAMPUS Adv Study Design/Innovation CERT Adv Study Mgmt Tools/Techniques CERT Business Administration BB Business Admin/Aviation BB Business Admin/Leadership-Organizational Dev. Business Administration Transfer Business Admin/Maritime Option Business Admin/Maritime Option Business Admin/TACOM Human Resource Management CERT Master of Business Administration Pre-Business AAS Restaurant & Food Industry Mgmt CERT Supervision CERT Off-Campus Total	0 0 109 0 0 0 0 0 0 0 0	0 0 45 0 0 69 0 0 0 0 0	0 0 127 4 0 0 15 18 2 0 0 0 8 33 <b>207</b>	0 0 194 8 1 0 0 25 0 1 0 0 1 24 <b>254</b>	2 1 211 8 0 0 0 48 0 2 93 2 0 0 367
DEPARTMENT TOTAL	658	741	854	906	1,009
MARKETING Advertising BS E-Commerce BS Graphic Design AAS Graphic Design BS Hotel Management BS	64 1 0 0 13	59 1 0 0 19	57 0 50 0 21	71 0 84 43 21	67 0 130 59 13

COLLEGE	2004/05	2005/06	2006/07	2007/08	2008/09
BUSINESS					
MARKETING Cont.  Marketing BS  Marketing CERT  Marketing/Sales  Music Industry Management BS  Pre-Professional Golf Mgmt  Pre-Visual Design & Web Media  Professional Golf Management BS  Professional Tennis Management BS  Public Relations BS  Restaurant & Food Industry Mgmt AAS  Visual Design and Web Media AAS  Visual Design and Web Media BS  On-Campus Total	127 0 0 124 26 1 283 52 58 39 87 50 <b>925</b>	128 0 0 142 18 3 280 56 57 26 82 61 932	146 0 1 158 0 3 251 43 46 0 52 30 <b>858</b>	133 1 0 149 0 0 269 44 54 0 15 7	128 0 0 164 0 0 237 46 56 0 3 0 <b>903</b>
OFF-CAMPUS Graphic Design AAS Graphic Design BS Hotel Management BS Hotel Management Cert Marketing BS Restaurant & Food Industry Mgmt Cert Off-Campus Total	0 0 0 0 0	0 0 0 2 0 2 4	0 0 1 3 1 0 <b>5</b>	0 0 0 1 3 0 <b>4</b>	1 1 0 0 1 0 3
DEPARTMENT TOTAL	925	936	863	895	906
Sports, Entertainment and Hospitality Mgmt Pre-Marketing/Prof Tennis Pre-Music Industry Management Special Event/Meeting Planning	0 0 0	0 0 0	0 0 0	0 0 0	6 11 1
DEPARTMENT TOTAL	0	0	0	0	18
UNDECLARED - ON CAMPUS UNDECLARED - OFF CAMPUS INTEGRATIVE STUDIES	0 61 0	0 34 0	1 22 0	0 16 2	0 9 2
ON-CAMPUS TOTAL OFF-CAMPUS TOTAL	1,844 246	1,880 259	1,827 355	1,870 476	1,878 595
COLLEGE TOTAL	2,090	2,139	2,182	2,346	2,473
COLLEGE COLLEGE OF PROFESSIONAL & TECH STUDIES	2004/05	2005/06	2006/07	2007/08	2008/09
Digital Animation & Game Design BAS Digital Media Software Engineering BAS Fast Track GR High School Course Offerings Industrial Technology & Management BAS UNDECLARED COLLEGE TOTAL	71 0 2 1 34 0	115 0 3 0 91 1	137 0 1 0 78 0	141 0 43 0 69 3	147 10 1 0 65 0
OULLIGE TOTAL	100	210	210	230	223

COLLEGE	2004/05	2005/06	2006/07	2007/08	2008/09
EDUCATION & HUMAN SERVICES					
EARLY CHILDHOOD EDUCATION					
Early Childhood Education AAS	32	37	0	0	0
Early Childhood Education BS	0	1	0	0	0
DEPARTMENT TOTAL	32	38	0	0	0
LEISURE STUDIES & WELLNESS					
Recreation Leadership & Management	73	67	0	0	0
DEPARTMENT TOTAL	73	67	0	0	0
RECREATION, LEISURE SERVICES & WELLNESS	<b>:</b>				
Recreation Leadership & Management BS	0	0	70	73	81
DEPARTMENT TOTAL	0	0	70	73	81
SCHOOL OF CRIMINAL JUSTICE					
Criminal Justice BS	213	203	198	200	207
Pre-Criminal Justice AA	289	314	295	254	273
Master Criminal Justice Administration	22	23	23	29	22
On-Campus Total	524	540	516	483	502
OFF-CAMPUS					
Criminal Justice BS	130	152	206	278	317
Master Criminal Justice Administration	25	26	35	40	35
Pre-Criminal Justice	0	0	1	0	0
Off-Campus Total	155	178	242	318	352
DEPARTMENT TOTAL	679	718	758	801	854
SCHOOL OF EDUCATION					
Adv. Studies Total Quality Mgmt. CERT	0	0	0	0	1
Allied Health Education	4	10	5	1	0
Biology Education BS	24	27	22	25	24
Business Education BS	26	21	10	5	3
Career & Technical Education MS	31	26	17	32	25
Certification	17	17	9	6	9
Certification Graduate	4	3	2	1	0
Chemistry Education BS	10	7	6	9	4
Curriculum & Instruction MED	41	62	75 24	65 25	61
Early Childhood Education AAS Early Childhood Education BS	0 0	0 0	31 20	25 31	21 23
Larry Official Education DO	J	J	20	01	20

# ENROLLMENT BY PROGRAM FALL SEMESTER

COLLEGE	2004/05	2005/06	2006/07	2007/08	2008/09
EDUCATION & HUMAN SERVICES					
SCHOOL OF EDUCATION Cont.  Elementary Education BS English Education BS History Education BS Mathematics Education BS Political Science Education Pre-Teaching Elementary AA Pre-Teaching Secondary AA Social Studies BS Technical Education BS Training in Business & Industry BS Wage Earning Home Economics Education On-Campus Total	361 80 50 63 0 15 36 33 31 0	317 67 79 64 0 9 26 8 24 2 2	274 50 73 51 0 8 16 2 26 1 1 <b>699</b>	237 50 68 48 1 10 17 0 12 0 1 644	204 46 66 44 0 15 21 4 14 0 0 585
OFF-CAMPUS Allied Health Education Art Education BFA Biology Education BS Business Education BS Career & Technical Education BS Certification Certification Graduate Curriculum & Instruction MED Early Childhood Education Elementary Education BS English Education BS History Education BS Mathematics Education BS Philanthropy Education Social Studies BS Social Studies/Elementary Technical Education BS Training in Business & Industry BS Wage Earning Home Economics Off-Campus Total	7 1 2 8 35 25 0 129 0 61 28 2 12 1 3 2 30 0 5 351	7 2 5 10 38 14 1 143 0 123 18 11 5 0 5 35 0 5	5 0 5 6 36 4 1 115 1 161 10 7 0 2 0 39 0 3	1 2 3 2 32 2 0 94 9 136 11 4 8 0 4 1 26 0	1 5 1 2 32 10 0 91 21 101 7 5 9 0 3 0 31 1 1
DEPARTMENT TOTAL	1,178	1,198	1,104	980	906
<b>TELEVISION PRODUCTION</b> Television and Digital Media Production BS	117	129	113	109	100
DEPARTMENT TOTAL	117	129	113	109	100
UNDECLARED UG - ON-CAMPUS UNDECLARED GRAD - ON CAMPUS UNDECLARED CT - ON-CAMPUS UNDECLARED UG - OFF-CAMPUS UNDECLARED GRAD - OFF-CAMPUS	0 0 0 26 74	0 0 0 29 39	1 8 3 19 38	0 7 0 8 35	0 10 0 4 38
ON-CAMPUS TOTAL OFF-CAMPUS TOTAL	1,573 606	1,545 673	1,410 704	1,316 697	1,278 715
COLLEGE TOTAL	2,179	2,218	2,114*	2,013	1,993

<sup>\*</sup>The overall College of Education total is 8 lower than the official 4th day count data due to 8 Nursing students being incorrectly coded to the College of Education.

# ENROLLMENT BY PROGRAM FALL SEMESTER

COLLEGE	2004/05	2005/06	2006/07	2007/08	2008/09
KENDALL COLLEGE OF ART & DESIGN					
DESIGN STUDIES  Digital Media BFA  Digital Media 2D Animation BFA  Digital Media 3D Animation BFA  Digital Media Digital Illustration BFA  Digital Media Interactive Design BFA  Digital Media Motion Graphics BFA  Furniture Design BFA  Graphic Design BFA  Illustration BFA  Illustration-Digital Media BFA  Industrial Design BFA  Interior Design BFA  Interior Design BFA  Metals/Jewelry Design BFA  Visual Communication  Visual Communication-Multi-Media	0 0 0 0 0 31 0 148 25 56 0 192 0 161 48	0 0 0 0 0 28 25 135 37 60 0 209 0 148 40	51 0 0 0 0 33 181 110 28 64 0 186 0	30 10 6 26 9 4 36 188 118 15 66 0 192 0	13 16 20 42 15 6 41 214 121 4 70 1 199 23 0
DEPARTMENT TOTAL	661	<b>682</b>	<b>653</b>	701	<b>785</b>
FINE ARTS/FOUNDATION Fine Arts BFA Fine Arts Drawing BFA Fine Arts Drawing MFA Fine Arts Painting BFA Fine Arts Painting MFA Fine Arts Photography BFA Fine Arts Photography MFA Fine Arts Printmaking BFA Fine Arts Printmaking MFA Fine Arts Sculpture BFA Fine Arts Undecided Fine Arts Woodwork BFA Metals/Jewelry Design BFA Painting BFA Photography BFA Sculpture/Functional Art BFA  DEPARTMENT TOTAL	4 17 3 50 13 36 3 4 3 6 10 9 19 0 0	9 18 5 40 17 35 5 1 3 17 12 6 16 0 0	6 18 5 17 24 6 7 2 3 5 23 9 25 13 41 13	0 18 6 8 21 5 7 7 2 2 19 2 21 39 59 16	0 22 6 9 23 1 5 12 2 2 12 3 0 35 77 23
LIBERAL ARTS & SCIENCES Art History BS Art Education BFA Art Education CERT Master of Art Education  DEPARTMENT TOTAL  MFA Dual Major Undecided Special Program Fast Track	11 22 0 0 33 1 29 30 0	12 28 0 0 <b>40</b> 0 59 9	10 44 1 0 <b>55</b> 0 60 7	21 67 3 0 <b>91</b> 0 35 9	23 76 1 16 <b>116</b> 0 54 10
COLLEGE TOTAL	931	1,036	1, <b>082</b>	1,180	1,352

# ENROLLMENT BY PROGRAM FALL SEMESTER

COLLEGE	2004/05	2005/06	2006/07	2007/08	2008/09
MICHIGAN COLLEGE OF OPTOMETRY					
PROFESSIONAL O.D. Optometry	131	131	133	138	146
COLLEGE TOTAL	131	131	133	138	146
COLLEGE	2004/05	2005/06	2006/07	2007/08	2008/09
PHARMACY					
Doctor of Pharmacy	456	489	515	542	546
COLLEGE TOTAL	456	489	515	542	546

COLLEGE	2004/05	2005/06	2006/07	2007/08	2008/09
TECHNOLOGY					
ARCHITECTURAL TECH & FACILITY MGMT					
Architectural Technology AAS	77	77	102	107	79
Facilities Management BS	17	35	40	37	58
Pre-Architectural Technology	9	13	10	4	5
Pre-Facilities Management	1 <b>104</b>	1 <b>126</b>	4 <b>156</b>	5 <b>153</b>	6 <b>148</b>
On-Campus Total	104	120	130	133	140
OFF-CAMPUS					
Facilities Management	0	3	4	1	0
Facilities Management Certificate	4	10	12	13	14
Off-Campus Total	4	13	16	14	14
DEPARTMENT TOTAL	108	139	172	167	162
AUTOMOTIVE					
Automotive Body	48	50	32	7	0
Automotive Engineering Technology BS	74	78	97	155	160
Automotive & Heavy Equipment Management BS	76	87	106	72	21
Automotive Management BS	0	0	0	32	48
Automotive Service Technology AAS	220	198	148	93	69 4
Pre-Automotive Engineering Technology Pre-Automotive & Heavy Equipment Management	4 6	2 6	3 7	10 7	4 7
Pre-Automotive & Fleavy Equipment Management Pre-Automotive Service Technology	25	41	, 18	4	6
On-Campus Total	453	462	411	380	315
OFF CAMPUO					
OFF-CAMPUS	10	15	15	14	21
Automotive & Heavy Equipment Management BS Automotive Management BS	18 0	15 0	15 0	0	21 5
Automotive Service Technology AAS	0	0	1	0	0
Off-Campus Total	18	15	16	14	26
DEPARTMENT TOTAL	471	477	427	394	341
CONSTRUCTION TECHNOLOGY & MANAGEMENT	г				
Building Construction Technology AAS	40	40	28	31	27
Civil Engineering Technology AAS	14	17	20	17	19
Construction Management BS	232	249	286	290	289
Pre-Building Construction Technology	6	8	5	6	6
Pre-CAD Drafting & Tool Design	0	0	0	1	2
Pre-Civil Engineering Technology	0 28	1 34	1 8	0 13	3 11
Pre-Construction Management On-Campus Total	320	34 <b>9</b>	3 <b>48</b>	358	357
•					
OFF-CAMPUS Advanced Construction Management CERT	2	1	1	1	2
Building Construction Technology AAS	0	0	0	2	1
Construction Administration CCERT	1	1	1	2	Ö
Construction Management BS	21	26	20	20	16
Off-Campus Total	24	28	22	25	19
DEPARTMENT TOTAL	344	377	370	383	376

COLLEGE	2004/05	2005/06	2006/07	2007/08	2008/09
TECHNOLOGY					
ELECTRONICS/CNS Computer Networks & Systems BS Electrical/Electronics Engineering Technology BS Industrial Electronics Technology AAS Pre-Computer Networks & Systems Pre-Electrical/Electronics Engineering Technology Pre-Industrial Electronics Technology On-Campus Total	86 28 43 6 2 6	91 17 56 7 4 8 <b>183</b>	81 22 43 4 5 10 <b>165</b>	73 33 47 2 4 4 163	69 33 43 6 0 2 <b>153</b>
OFF-CAMPUS Computer Networks and Systems BS Off-Campus Total	0 <b>0</b>	0 <b>0</b>	1 <b>1</b>	1 <b>1</b>	1 <b>1</b>
DEPARTMENT TOTAL	171	183	166	164	154
HEAVY EQUIPMENT Heavy Equipment Service Engineering Technology BS Heavy Equipment Technology AAS Pre-Heavy Equipment Technology Pre-Heavy Equipment Service Engineering Technology On-Campus Total	15 61 5 0 <b>81</b>	19 59 16 1 <b>95</b>	30 47 5 0 <b>82</b>	25 63 7 1 <b>96</b>	35 74 1 0 <b>110</b>
DEPARTMENT TOTAL	81	95	82	96	110
HVACR HVACR Engineering Technology BS HVACR Technology AAS Pre-HVACR Engineering Technology Pre-HVACR Technology On-Campus Total	62 60 4 9 <b>135</b>	55 57 2 11 <b>125</b>	64 72 3 10 <b>149</b>	62 80 1 10 <b>153</b>	73 63 3 11 <b>150</b>
OFF-CAMPUS HVACR Technology AAS HVACR Engineering Technology BS Off-Campus Total	0 35 <b>35</b>	0 59 <b>59</b>	0 66 <b>66</b>	1 68 <b>69</b>	0 54 <b>54</b>
DEPARTMENT TOTAL	170	184	215	222	204
MANUFACTURING ENGINEERING TECHNOLOGY Manufacturing Engineering Technology BS Manufacturing Tooling Technology AAS Pre-Manufacturing Engineering Technology Pre-Manufacturing Tooling Technology On-Campus Total	31 53 3 2 <b>89</b>	39 51 2 0 <b>92</b>	40 38 8 2 <b>88</b>	41 31 8 1	43 15 8 1 <b>67</b>

COLLEGE	2004/05	2005/06	2006/07	2007/08	2008/09					
TECHNOLOGY										
MANUFACTURING ENGINEERING TECHNOLOGY Cont. OFF-CAMPUS										
Manufacturing Engineering Technology BS Manufacturing Tooling Technology AAS Quality Engineering Technology BS	59 0 13	56 0 11	44 1 13	39 1 16	35 0 14					
Quality Technology BS Quality Technology CERT Off-Campus Total	0 2 <b>74</b>	0 3 <b>70</b>	1 1 <b>60</b>	2 1 <b>59</b>	1 1 <b>51</b>					
DEPARTMENT TOTAL	63	162	148	140	118					
MECHANICAL DESIGN CAD Drafting & Tool Design Technology AAS Pre-CAD Drafting & Tool Design Technology Mechanical Engineering Technology - BS Mechanical Engineering Technology - AAS Pre-Mechanical Engineering Technology - BS Pre-Mechanical Engineering Technology - AAS Pre-Product Design Engineering Technology Product Design Engineering Technology Product Design Engineering Technology BS On-Campus Total	70 2 37 79 8 4 7 32 <b>239</b>	72 1 36 62 7 5 1 36 <b>220</b>	60 0 30 54 5 4 3 28 <b>184</b>	51 0 28 57 6 5 6 25 <b>178</b>	48 0 37 68 7 5 8 35 <b>208</b>					
OFF-CAMPUS Mechanical Engineering Technology Product Design Engineering Technology BS Off-Campus Total	0 36 <b>36</b>	0 25 <b>25</b>	1 16 <b>17</b>	0 27 <b>27</b>	0 26 <b>26</b>					
DEPARTMENT TOTAL	275	245	201	205	234					
PLASTICS & RUBBER Plastics Engineering Technology BS Plastics Technology AAS Pre-Plastics Engineering Technology Pre-Plastics Technology Pre-Rubber Technology Pre-Rubber Engineering Technology Rubber Engineering Technology BS Rubber Technology AAS On-Campus Total	66 63 12 2 1 3 6 18	42 81 7 4 0 3 4 12 <b>153</b>	45 65 3 4 0 2 4 10 <b>133</b>	51 56 5 8 1 0 4 12 137	45 53 8 6 2 2 3 12 <b>131</b>					
OFF-CAMPUS Plastics Technology AAS Off-Campus Total	0 <b>0</b>	0 <b>0</b>	1 <b>1</b>	1 <b>1</b>	0 <b>0</b>					
DEPARTMENT TOTAL	171	153	134	138	131					

# ENROLLMENT BY PROGRAM FALL SEMESTER

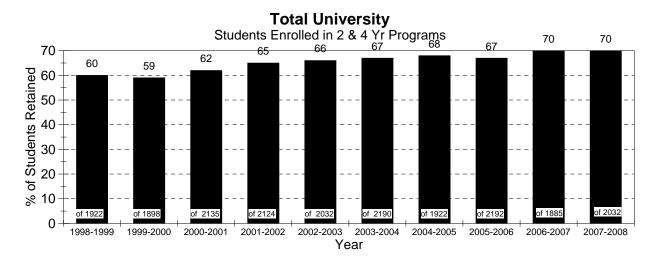
COLLEGE	2004/05	2005/06	2006/07	2007/08	20078/09
TECHNOLOGY					
PRINTING & IMAGING TECHNOLOGY MGMT New Media Printing & Publishing BS Printing Management BS Pre-Printing Management Printing & Digital Graphic Imaging Technology AAS On-Campus Total  DEPARTMENT TOTAL	14 22 0 57 <b>93</b>	14 27 2 58 <b>101</b>	16 31 1 39 <b>87</b>	10 19 1 40 <b>70</b>	11 24 0 31 <b>66</b>
SURVEYING ENGINEERING Pre-Surveying Engineering Pre-Surveying Technology Surveying Engineering BS Surveying Technology AAS On-Campus Total	0 4 73 28 <b>105</b>	2 4 79 33 <b>118</b>	4 3 77 34 <b>118</b>	2 3 70 43 <b>118</b>	0 3 73 31 <b>107</b>
DEPARTMENT TOTAL	105	118	118	118	107
WELDING ENGINEERING TECHNOLOGY Pre-Welding Engineering Technology Pre-Welding Technology Welding Technology AAS Welding Engineering Technology BS On-Campus Total	3 1 77 60 <b>141</b>	7 3 74 64 <b>148</b>	2 3 72 56 <b>133</b>	4 4 92 54 <b>154</b>	7 6 85 54 <b>152</b>
DEPARTMENT TOTAL	141	148	133	154	152
UNDECLARED OFF-CAMPUS	24	13	10	13	5
ON-CAMPUS TOTAL OFF-CAMPUS TOTAL	2,102 215	2,172 223	2,054 209	2,041 223	1,964 196
COLLEGE TOTAL	2,317	2,395	2,263	2,264	2,160

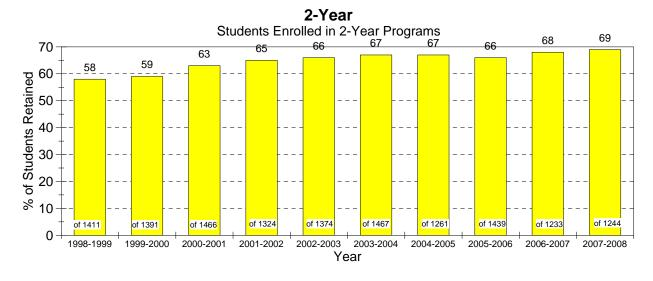
# ENROLLMENT BY PROGRAM FALL SEMESTER

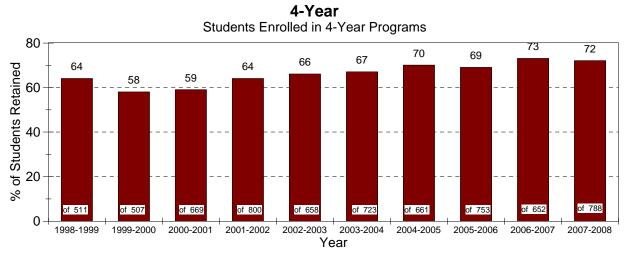
COLLEGE	2004/05	2005/06	2006/07	2007/08	2008/09
UNIVERSITY COLLEGE					
DEVELOPMENTAL PROG & CURRICULUM					
Career Exploration	95	91	101	92	85
Directed Studies	39	20	24	35	51
General Studies	51	171	254	270	288
Intensive English Language Program	18	11	2	0	0
Non-Degree	0	0	0	0	51
Undeclared	0	0	5	3	0
University College Program	134	47	48	71	73
On-Campus Total	337	340	434	471	548
Non-Degree	0	0	0	0	13
Undeclared	0	0	0	0	1
Off-Campus Total	0	0	0	0	14
COLLEGE TOTAL	674	680	868	942	562

# **Ferris State University**

Fall to Fall First-Year Student Retention Rates (Full-Time FTIACS)







# Graduation Rates Percent of Full-Time FTIAC (First Time in Any College) Students Graduating Within 2 to 6 Years

#### All Two and Four-Year Degree Programs

Entering	# of	2 Yr	3 Yr	4 Yr	5 Yr	6 Yr
<u>Term</u>	FTIAC's	<b>Grad Rate %</b>				
2000	2133	8	17	27	37	42
2001	2124	8	17	29	40	44
2002	2032	8	16	30	41	46
2003	2190	8	18	31	43	
2004	1922	9	19	33		
2005	2192	6	14			
2006	1885	7				

#### **Two-Year Degree Programs**

Entering	# of	2 Yr	3 Yr	4 Yr	5 Yr	6 Yr
<u>Term</u>	FTIAC's	<b>Grad Rate %</b>				
2000	1465	11	23	31	39	43
2001	1324	12	24	34	42	47
2002	1374	12	22	32	40	46
2003	1467	11	24	34	44	
2004	1261	13	25	37		
2005	1439	9	18			
2006	1233	9				

#### **Four-Year Degree Programs**

Entering	# of	2 Yr	3 Yr	4 Yr	5 Yr	6 Yr
<u>Term</u>	FTIAC's	<b>Grad Rate %</b>				
2000	668	2	4	19	33	38
2001	800	1	5	21	36	41
2002	658	0	3	25	42	46
2003	723	1	6	23	43	
2004	661	2	7	24		
2005	753	2	6			
2006	652	2				

#### Percent of FTIAC Fall to Fall Retention

	Fall	Fall	Fall	Fall	Fall
	<u>2004</u>	<u> 2005</u>	<u> 2006</u>	<u>2007</u>	<u>2008</u>
Full-time Bachelor Students	67%	70%	69%	73%	72%
Full-time Associate Students	67%	67%	66%	68%	69%
Total Students	67%	69%	67%	70%	70%

# Average # of Credits Taken by Full-Time (12+ credits) Students By Class Level Summer 2005 thru Fall 2008

	Summer <u>2005</u>	Fall <u>2005</u>	Winter <u>2006</u>	Summer <u>2006</u>	Fall <u>2006</u>	Spring <u>2007</u>	Summer <u>2007</u>	Fall <u>2007</u>	Spring <u>2008</u>	Summer <u>2008</u>	Fall 2008
Freshman	14.17	14.42	14.30	12.33	14.34	14.25	13.42	14.36	14.15	12.70	14.23
Sophomore	13.63	14.40	14.20	12.79	14.40	14.15	13.09	14.16	14.08	13.26	14.08
Junior	13.07	14.49	14.37	13.04	14.30	14.17	13.24	14.18	14.08	13.45	14.12
Senior	13.62	14.50	14.45	13.42	14.46	14.32	13.69	14.26	14.14	13.46	14.30
Graduate	13.21	13.12	12.60	12.00	12.56	12.49	12.93	12.64	12.98	12.75	12.10
1st Professional	15.73	16.97	16.89	15.87			14.08	16.99	16.93	15.58	16.85
Optometry					18.49	19.25					
Pharmacy					16.35	16.76					
Special Grad	13.50	14.00	13.00	12.00							
Special Undergrad	12.00	14.00	13.00								
Total Avg	14.16	14.60	14.51	14.10	14.53	14.43	13.60	14.43	14.32	14.46	14.36
Undergrad Avg	13.55	14.45	14.34	13.24	14.38	14.41	13.50	14.25	14.11	13.98	14.37

#### Average HSGPA & ACT SCORES FTIAC Students (First Time In Any College) Fall 2001-2008

<u>2001</u>	<u>2002</u>	<u>2003</u>	<u>2004</u>	<u>2005</u>	<u>2006</u>	<u>2007</u>	<u>2008</u>
3.14	3.07	3.09	3.14	3.13	3.18	3.17	3.17
19.8	20.2	20.6	20.8	20.9	21.3	21.4	21.3
18.3	19.0	19.4	19.6	19.8	20.2	20.4	20.5
19.8	20.1	20.3	20.9	20.7	21.3	21.3	21.2
19.9	20.4	20.9	21.1	21.1	21.6	21.9	21.8
20.5	20.9	21.3	21.4	21.5	22.1	22.2	22.2
	3.14 19.8 18.3 19.8 19.9	3.14 3.07 19.8 20.2 18.3 19.0 19.8 20.1 19.9 20.4	3.14 3.07 3.09  19.8 20.2 20.6 18.3 19.0 19.4 19.8 20.1 20.3 19.9 20.4 20.9	3.14 3.07 3.09 3.14  19.8 20.2 20.6 20.8 18.3 19.0 19.4 19.6 19.8 20.1 20.3 20.9 19.9 20.4 20.9 21.1	3.14 3.07 3.09 3.14 3.13 19.8 20.2 20.6 20.8 20.9 18.3 19.0 19.4 19.6 19.8 19.8 20.1 20.3 20.9 20.7 19.9 20.4 20.9 21.1 21.1	3.14     3.07     3.09     3.14     3.13     3.18       19.8     20.2     20.6     20.8     20.9     21.3       18.3     19.0     19.4     19.6     19.8     20.2       19.8     20.1     20.3     20.9     20.7     21.3       19.9     20.4     20.9     21.1     21.1     21.6	3.14     3.07     3.09     3.14     3.13     3.18     3.17       19.8     20.2     20.6     20.8     20.9     21.3     21.4       18.3     19.0     19.4     19.6     19.8     20.2     20.4       19.8     20.1     20.3     20.9     20.7     21.3     21.3       19.9     20.4     20.9     21.1     21.1     21.6     21.9

### STUDENT CREDIT HOURS (SCH) BY COLLEGE

Callaga	Fall 2005	Fall 2006	Fall 2007	Fall
College	2005	2006	2007	2008
Allied Health Sciences				
On-Campus	7,989	8,132	8,218	9,365
Off-Campus	3,353	3,738	4,317	5,252
Total	11,342	11,870	12,535	14,617
Arts & Sciences				
On-Campus	61,134	59,084	60,267	58,988
Off-Campus	1,608	1,851	1,857	2,566
Total	62,742	60,935	62,124	61,554
Business				
On-Campus	19,954	19,666	20,578	20,898
Off-Campus	2,070	2,601	3,294	3,657
Total	22,024	22,267	23,872	24,555
Callege of Brot 9 Tachminal Ctudios				
College of Prof & Technical Studies Off-Campus	981	1,299	1,468	1,536
·	001	1,200	1,100	1,000
Education & Human Services				
On-Campus	8,665	8,589	7,585	7,699
Off-Campus Total	4,543	4,651	4,932	4,970 12,669
Total	13,208	13,240	12,517	12,009
Kendall College of Art & Design				
On-Campus	11,718	11,820	12,845	14,619
Michigan College of Optometry				
On-Campus	2,111	2,426	2,543	2,590
Off-Campus	34	33	29	35
Total	2,145	2,459	2,572	2,625
Pharmacy				
On-Campus	7,243	7,318	7,815	7,994
Technology	40 505	40.047	40.000	47.000
On-Campus	19,595 1,116	18,247	18,063 1,244	17,066
Off-Campus Total	20,711	1,157 19,404	1,244 19,307	1,126 18,192
Total	20,711	19,404	19,307	10,132
University College				
On-Campus	4,074	3,392	3,565	3,733
Off-Campus	0	44	173	92
Total	4,074	3,436	3,738	3,825
UNIVERSITY TOTAL				
On-Campus	142,483	138,674	141,479	142,952
Off-Campus	13,705	15,374	17,314	19,234
Total	156,188	154,048	158,793	162,186

Note: SCH based on course section

# STUDENTS WHO TRANSFERRED $\underline{\text{TO}}$ FSU

		OLLEGES & PUBLIC UNIVERSITIES	
	immer 2007, Fai	ll 2007, Spring 2008	
COMMUNITY COLLEGES	40	M: 1 M: 1 : 0 : 1 : 0 !!	
Alpena Community College	40	Mid-Michigan Community College	32
Bay De Noc Community College	23	Monroe County Community College	13
Delta College	76	Montcalm Community College	36
Glen Oaks Community College	7	Mott Community College	63
Gogebic Community College	1	Muskegon Community College	79
Grand Rapids Community College	368	North Central Michigan College	16
Henry Ford Community College	11	Northwestern Michigan College	116
Jackson Community College	14	Oakland Community College	30
Kalamazoo Valley Community College	46	Schoolcraft College	32
Kellogg Community College	13	Southwestern Michigan College	28
Kirtland Community College	17	St. Clair County Community College	26
Lake Michigan College	22	Washtenaw Community College	24
Lansing Community College	98	Wayne County Community College	5
Macomb Community College	44	West Shore Community College	46
UNIVERSITIES			
Central Michigan University	81	Oakland University	10
Eastern Michigan University	6	Saginaw Valley State University	17
Grand Valley State University	71	University of Michigan - Ann Arbor	10
Lake Superior State University	13	University of Michigan - Dearborn	2
Michigan State University	33	University of Michigan - Flint	6
Michigan Technological University	12	Wayne State University	9
Northern Michigan University	24	Western Michigan University	27
TOTAL TRANSFERS TO FSU	1647		
STUDE	NTS WHO TRA	NSFERRED FROM FSU	
		PARTICIPATING IN THE NSC DATA SYSTEM	
Sı	ımmer 2007, Fal	ll 2007, Spring 2008	
Alma College	5	Mott Community College	2
Alpena Community College	5	Muskegon Community College	2
Aquinas College	6	North Central Michigan College	1
Bay De Noc Community College	8	Northern Michigan University	1
Calvin College	4	Northwestern Michigan University	4
Central Michigan University	63	Northwood University	
			_

Alma College	5	Mott Community College	28
Alpena Community College	5	Muskegon Community College	22
Aquinas College	6	North Central Michigan College	13
Bay De Noc Community College	8	Northern Michigan University	10
Calvin College	4	Northwestern Michigan University	44
Central Michigan University	63	Northwood University	3
College For Creative Studies	10	Oakland Community College	32
Columbia College Chicago	3	Oakland University	9
Delta College	28	Owens Community College	3
Eastern Michigan University	25	Saginaw Valley State University	18
Grand Rapids Community College	308	Schoolcraft College	17
Grand Valley State University	68	Southwestern Michigan University	7
Henry Ford Community College	9	Spring Arbor University	7
Hope College	4	St. Clair County Community College	6
Indiana University South Bend	4	University of Michgian-Flint	7
Jackson Community College	9	University of Michigan-Central	12
Kellogg Community College	7	University of Northwestern Ohio	3
Lake Michigan College	5	University of Phoenix	12
Lake Superior State University	8	University of Toledo	3
Lansing Community College	70	University of Wisconsin-Whitewater	3
Macomb Community College	43	Washtenaw Community College	16
Michigan State University	26	Wayne County Community College	17
Michigan Technological Studies	10	Wayne State University	12
Mid-Michigan Community College	30	West Shore Community College	10
Monroe County Community College	4	Western Michigan University	38
Montcalm Community College	19		

TOTAL TRANSFERS TO INSTITUTIONS (THREE OR MORE TRANSFERS ENROLLED) - LISTED ABOVE 1133 TOTAL TRANSFERS TO INSTITUTIONS (LESS THAN THREE TRANSFERS ENROLLED) - NOT LISTED ABOVE 155 TRANSFER GRAND TOTAL 1288

Source: National Student Clearinghouse

# ENROLLMENT SUMMARY OF STUDENTS BY AGE FALL 2008

#### **Full-Time Students**

	<u>Underg</u>	<u>raduate</u>	<u>Gra</u>	<u>duate</u>	First Pro	<u>ofessional</u>
Age	Men	Women	Men	Women	Men	Women
Under 18	59	102	0	0	0	0
18-19	1,755	1,636	0	0	1	2
20-21	1,644	1,370	3	1	69	96
22-24	1,130	733	28	14	125	191
25-29	348	229	18	14	60	69
30-34	84	82	1	4	20	9
35-39	48	52	1	3	11	13
40-49	40	64	2	7	3	6
50-64	11	15	2	4	1	0
65 & over	1	0	0	0	0	0
Age Unknown	0	1	0	0	0	0
Total	5,120	4,284	55	47	290	386

#### **Part-Time Students**

	<u>Under</u>	graduate	<u>Gra</u>	<u>duate</u>	First Pro	<u>ofessional</u>
Age	Men	Women	Men	Women	Men	Women
Under 18	80	153	0	0	0	0
18-19	48	48	0	0	0	0
20-21	180	136	0	1	0	0
22-24	321	317	23	21	2	4
25-29	234	274	36	70	3	1
30-34	146	180	37	46	1	0
35-39	114	175	26	44	0	1
40-49	132	248	41	76	4	0
50-64	46	108	18	34	0	0
65 & over	1	3	0	1	0	0
Age Unknown	5	4	0	1	0	0
Total	1,307	1,646	181	294	10	6

#### Average Age

	<u>Full-Time</u>	Part-Time	<u>Total</u>
Undergraduate Degree Seeking	21	31	23
Undergraduate Non-Degree Seeking	31	23	23
Graduate	29	36	35
First Professional	24	30	24
All Students	21	30	24

# Degrees

#### **DEGREES CONFERRED BY PROGRAM**

ACADEMIC YEAR (SUMMER, FALL, SPRING/WINTER SEMESTERS)

		200	5-06				200	6-07				200	7-08	
ALLIED HEALTH SCIENCES	CERT	AS	BS	MS		CERT	AS	BS	MS		CERT	AS	BS	∴MS
CLINICAL LAB, RESP CARE & HEALTH ADM.					8									
Coding/Reimbursement Specialist	19					2				*	1			
Environmental Health & Safety		1	16					11					8	
Health Care Systems Administration			21		3			41					60	
Health Information Management													1	
Health Information Technology												17		
Medical Laboratory Technology		4					6					1		
Medical Record Administration			11					10					9	
Medical Record Clerk					8						1			
Medical Record Technology		34			8		32					32		
Medical Technology			9					16					22	
Nuclear Medicine Technology		29					36					40		
Phlebotomy	20					36					25			
Respiratory Care		26					42					55		
Unit Clerk											1			
TOTAL	39	94	57	0	3	38	116	78	0		28	145	100	0
DENTAL HYGIENE & MEDICAL IMAGING					8									
Dental Hygiene		62					55					54		
Diagnostic Medical Sonography		4			8		14					15		
Radiography		41					40					48		
TOTAL	0	107	0	0		0	109	0	0		0	117	0	0
SCHOOL OF NURSING					33									г
Master of Science in Nursing				2	8				1					4
Nursing		32	58				39	62				47	55	
Nursing Education						1					1			
TOTAL	0	32	58	2		1	39	62	1		1	47	55	4
COLLEGE TOTAL	39	233	115	2	33	39	264	140	: 1:	- 3	29	309	155	:: 4

#### **DEGREES CONFERRED BY PROGRAM**

ACADEMIC YEAR (SUMMER, FALL, SPRING/WINTER SEMESTERS)

	33. 3	200	5-06	3 33	7	100	200	6-07	8: 18:	1 1	3 33	200	7-08	80.18
ARTS & SCIENCES	CERT	AS		BS	1	CERT	AS	• • • • • • • • • • • • • • • • • • • •	BS		CERT	AS		BS
BIOLOGY	95113		1966		33	9.517	77.90	77	<u></u>	. ;	8-15-1	2090		1,00,
Applied Biology	1			55	3	1			53	3				71
Biochemistry	1		1	- 00	3	<b>-</b>		2	00	lŝ				<del></del>
Biology	1		1		8	<b>-</b>		2		1			3	
Biotechnology	1		<u>'</u>	6	8	<del>                                     </del>			7	1			Ů	11
Horticulture Golf Course Mgmt	1			-	3	2	-		<del>- '-</del>	3	2			<del>- ' '</del>
Ornamental Horticulture	1	8			8	2	11			ŀŝ	2	7		
Pre-Science	1	42			3	<del>  _</del>	30			1		36		
TOTAL	0	50	2	61		4	41	4	60		4	43	3	82
TOTAL		50		01	300		1 71		00	- 5		43	<u> </u>	02
COLLEGE OF ARTS & SCIENCES	1				33					- 3				
Integrative Studies				5					12	13				16
TOTAL	0	0	0	5		0	0	0	12		0	0	0	16
HUMANITIES	<u> </u>													Щ.
Applied Speech Communication		3		9	3		3		10	13		2		20
Communication			4		3			3		13			3	
History			4		3			11		3			8	
TOTAL	0	3	8	9		0	3	14	10	3	0	2	11	20
LANGUAGE & LITERATURE	1	I	I	I	190		ı	I	ı	1.5		I		1
	<del> </del>		2		- 33	├─		_		1				-
English Composition	1		3		-8	-		3 7		13				
English Literature	1	_	4		- 33	-	45			13		47	3	
Liberal Arts		5			3		15			13		17		_
Tech & Professional Communication	<u> </u>			3	8	<u> </u>			7	ŀŝ	_			5
Technical Writing	2			_	- 8	1	45	40			2	4=	_	
TOTAL	2	5	7	3	33	1	15	10	7	1	2	17	3	5
MATHEMATICS		l			33			l	I	- 8				
Applied Mathematics	1			9	8				12	ŀŝ				7
Mathematics	1			Ť	3			1	<del></del>	3			1	<u> </u>
TOTAL	0	0	0	9	3	0	0	1	12	3	0	0	1	7
	, -				500					- 5			-	
PHYSICAL SCIENCES					3					- {				
Chemistry			1		3			5					9	
Industrial Chemistry Technology		9					11			1		7		
TOTAL	0	9	1	0	3	0	11	5	0	3	0	7	9	0
COCIAL COITNOTO	1	ī	I	I	100		ı	I	ı	. 0		I		
SOCIAL SCIENCES	1			07	8	<u> </u>		<u> </u>	0.4					
Psychology	<del>                                     </del>			27	3	<u> </u>		<u> </u>	24					24
Public Administration	<del>                                     </del>			12	- 83	<u> </u>			9	13				5
Social Work	1		<u> </u>	32	3	<u> </u>		<u> </u>	37	}				44
Sociology	<u> </u>		1		8	<u> </u>	<u> </u>	4	<u> </u>	}			5	
TOTAL	0	0	1	71		0	0	4	70		0	0	5	73
COLLEGE:TOTAL::::::::::::::::::::::::::::::::::					3									

#### **DEGREES CONFERRED BY PROGRAM**

ACADEMIC YEAR (SUMMER, FALL, SPRING/WINTER SEMESTERS)

	. 33	:: 200	5-06	90.0	1 1	80 . 80	ż'nn	6-07	1.33	F	38 .	200	7-08	93 . 9
BUSINESS	CEPT	··· ···	BS	M¢		CEPT	~~~	··· ··	MS	_	O CDT	· · · · ·	BS	MC
ACCOUNTING, FINANCE, INFO SYSTEMS	CENT		, <u>.</u>	· MIO	Н	ÇLI	7.0		1	: <del>`</del>	i viziv		99	, ivi Ç.
Accountancy		1	35				2	30	<del>                                     </del>	-		4	36	
Accountancy/Computer Info Systems		'	55					30	-	:-		7	1	
Accountancy/Finance			2					4	9	:-			9	
,					Н			-		:-			3	
Accountancy/Public Accounting	7								1	-			3	
Advanced Studies in Business Intelligience Advanced Studies in E-Business	3					1				:-				
									-	-	10			
Advanced Studies in Info Security	14					17				-	10			
Advanced Studies in Network Mgmt	1					0				: -	_			<b></b>
Advanced Studies in Systems Integration	1					2		07		:-	6	_	0.5	<b></b>
Computer Info Systems		4	51				2	37		: _		1	35	<b></b>
Computer Info Systems/Management			1		Н					:_				<u> </u>
Finance			13					10		:_			10	<u> </u>
Information Systems Management				28					18	:_				16
TOTAL	26	5	102	28		20	4	81	18	÷	16	5	94	16
<b></b>												-		
MANAGEMENT									3	<u>:</u>				
Advanced Studies in Design/Innovation									3	:	4			Ļ
Advanced Studies in Global Logistics	1								3	:				
Advanced Studies in Investment	1								3	3_				
Advanced Studies in Mgmt Tools/Technique										:	18			
Advanced Studies in Outsourcing Mgmt	1								5		1			
Advanced Studies in Quality Mgmt	13					11			3					
BUAD w/Professional Tracks													3	
Business Administration			116					113					114	
Business Administration - Aviation									3	3			2	
Business Administration - Legal Studies									3				2	
Business Administration - Maritime									3				15	
Business & Management										3	16			
Club Management	1					3			3	3	1			
Culinary Management						7			3		2			
General Business		20					18		3	:-		19		
Hotel, Restaurant, & Food Industry Mgmt									1	-			2	
Human Resources Management	5		8			1		4		:-	3		8	
Insurance	_		1							:-	_			
International Business	7		7			6		5		:-	2		4	
Legal Assistant	<u> </u>	1	<u> </u>						1	-	_			
Legal Studies		17					18			1		16		
Management	1	<del>- ' '</del>	1				.0	1		1		.0		
Marketing/Sales			<del></del>					<u> </u>		:	1			
Master of Business Administration				17					16	9	-			21
Operations and Supply Management			2	17					10	1			2	۷1
Real Estate	3					6				:-	2			
Resort Management	3		6			J		11		:-	_		14	
Restaurant & Food Industry Mgmt		13				14	5	- 1 1	<del>                                     </del>	:-	2	6	17	
	1	13	12			14	J	14	<del>                                     </del>	: -	_	υ	11	
Small Business & Entrepreneurship	11		12			0		14	<del>                                     </del>	:-	2		11	
Small Business Management	11					9			<del>                                     </del>	: -	3			
Sport, Spa, Entertainment Operations	2					2				: -	200			
Supervision	45	F.4	450	4-		18	4.4	4.40			26	4.4	477	0.4
TOTAL	45	51	153	17		77	41	148	16	:	81	41	177	21

#### **DEGREES CONFERRED BY PROGRAM**

ACADEMIC YEAR (SUMMER, FALL, SPRING/WINTER SEMESTERS)

	§ . §		5-06	- iii - i		8 8		6-07	. 👸 .	lE	<b>3</b> 1		7-08	
BUSINESS	CERT	AS	BS	MS		CERT	AS	BS	MS	Ц	CERT	AS	BS	MS
MARKETING														
Advertising	2		14			1		11			1		24	
Business to Business Marketing	2					5					12			
Direct Marketing	20					19					19			
E-Commerce	8					7					8		1	
Graphic Design			28				21	14				18	13	
Hospitality Management			1											
Hotel Management	1		6			29		13					4	
Marketing	4		34			5		37			3		44	
Marketing/PGM			54					37					48	
Marketing/PTM			11		3			9					4	
Marketing Research											1			
Marketing/Sales	4					6								
Music Industry Management			18					14					20	
Public Relations			9			1		7			4		12	
Retailing	2				: 1	2					1			
Visual Communication			6											
Visual Design and Web Media		36	15				7	1						
TOTAL	43	36	196	0		75	28	143	0		49	18	170	0
SPORTS, ENTERTAINMENT, HOSPT. MGMT.	1				3.		<u> </u>			33			<u> </u>	
Special Event/Meeting Planning								$\vdash$			2			$\vdash$
TOTAL	0	0	0	0		0	0	0	0		2	0	0	0

COLLEGE TOTAL 114 92 451 45 172 73 372 34 148 64 441 37

#### **DEGREES CONFERRED BY PROGRAM**

ACADEMIC YEAR (SUMMER, FALL, SPRING/WINTER SEMESTERS)

	. 80	200	5-06	X - X		8 88	200	6-07	33 - 3	3	80 - 80	200	7-08	30 7
EDUCATION & HUMAN SERVICES	CERT	AS	BS	MS		CERT	AS	BS	MS		CERT			MS
CRIMINAL JUSTICE										Е				
Criminal Justice Administration				13					28	1				23
Criminal Justice			140					169		1			198	
Pre-Criminal Justice		96					74					58		
TOTAL	0	96	140	13		0	74	169	28		0	58	198	23
RECREATION LEISURE SERVICES & WELLNESS									1	E				
Recreation Leadership & Management			12		1			10		]			12	
TOTAL	0	0	12	0		0	0	10	0		0	0	12	0
SCHOOL OF EDUCATION														
Advanced Studies for Total Quality Mgmt.										]:	1			
Allied Health Education			4					3		]			3	
Biology Education			8					2		1			7	
Business Education			6					5		7			1	
Career & Technical Education				29					34	1				23
Chemistry Education			2					1		T.:			1	
Curriculum & Instruction				41					61	] :				41
Early Childhood Education		9					9	4				4	3	
Elementary Education			56					75		T.:			76	
English Education			22					9		7			13	
History Education			8					5		7			10	
Mathematics Education			14					11		]			7	
Philanthropy Education						1				1				
Pre-Teaching Elementary		4					2			7				
Pre-Teaching Secondary		1					1			T :				
Social Studies			7					2		] :			2	
Social Studies/Elementary			7							7			7	
Technical Education			11					35		T :			18	
Wage Earning Home Economics Edu			3					2		1				
TOTAL	0	14	148	70		1	12	154	95		1	4	148	64
TELEVISION PRODUCTION														
Television & Digital Media Production			22					22		]			18	
TOTAL	0	0	22	0		0	0	22	0		0	0	18	0
COLLEGE TOTAL	0	110	322	83		1	∶86 ∶	355	123		<u>: 13</u>	62	376	87

#### **DEGREES CONFERRED BY PROGRAM**

ACADEMIC YEAR (SUMMER, FALL, SPRING/WINTER SEMESTERS)

are the way and		-000	5-06		1		$\sim -\infty$	6-07		1		200		8
KENDALL	CERT	BS	BFA	MS	Ļ	CERT	BS	BFA:	::MS	Ц	CERT	BS	BFA	Mi
DESIGN STUDIES					ë									
Digital Media			13		8			11					9	
Digital Media -3D Animation										13			1	
Digital Media - Interactive Design													1	
Digital Media - Motion Graphics										3			1	
Furniture Design			7					4		3			7	
Graphic Design								40					33	
Illustration			30					22		3			16	
Illustration - Digital Media			10		ä			7					7	
Industrial Design			9					7					14	
Interior Design			43					28					50	
Metals/Jewelry Design			1					6						
Visual Communication - Multi Media			1											
TOTAL	0	0	114	0		0	0	125	0		0	0	139	0
FINE ARTS/FOUNDATION					**									
Art Education			3		8			4		13			5	
Fine Arts					8			1						
Fine Arts Drawing			3	1	8			4	1	13			3	
Fine Arts Painting			7	1				6	7				1	6
Fine Arts Photography			6	1				1	1				2	2
Fine Arts Printmaking			2		ii.				2				1	1
Fine Arts Sculpture			1					1						
Fine Arts Woodwork			1					1					1	
MFA Dual Major				1										
Painting			2					2					3	
Photography								5					5	
Sculpture/Functional Art			1					3		3			4	
TOTAL	0	0	26	4		0	0	28	11		0	0	25	9
											· ·			
										3				
LIBERAL ARTS/SCIENCE/ART HISTORY								1						-
LIBERAL ARTS/SCIENCE/ART HISTORY Art History		3								3		4		

#### **DEGREES CONFERRED BY PROGRAM**

ACADEMIC YEAR (SUMMER, FALL, SPRING/WINTER SEMESTERS)

3 3 1	12
8 2	21
0 🔯 0 0 11 0 🖾 0 0 3	33 0
0 0 0 11 0 0 0	_

COLLEGE TOTAL 0 0 5 0 11 0 0 0 33 0

#### **DEGREES CONFERRED BY PROGRAM**

ACADEMIC YEAR (SUMMER, FALL, SPRING/WINTER SEMESTERS)

MICHIGAN COLLEGE OF OPTOMETRY	33.3	 J-00		1	CERT	200	6-07 BC	OD		СЕРТ	AC	D.C	OD
Optometry			34					32					30
Visual Science		20					13		3				

ICOLI EGE TOTAL	0 0 20 34 0 0 0	1 42 1 22 1 1 0 1 0 1 0 1 0 1 20 1
ICAN POST ICHAL		

#### **DEGREES CONFERRED BY PROGRAM**

ACADEMIC YEAR (SUMMER, FALL, SPRING/WINTER SEMESTERS)

PHARMACY	CERT	AS	BS	Pharm D	CERT	AS	~ ~~	Phairin D		CERT	200 AS	7-08 BS	Pharm D
Pharmacy				113				122	3				128

#### **DEGREES CONFERRED BY PROGRAM**

ACADEMIC YEAR (SUMMER, FALL, SPRING/WINTER SEMESTERS)

	<u> </u>	200	5-06				200	6-07	8 8	2007-08		8 8		
TECHNOLOGY	CERT	AS	BS	MS		CERT	AS.	BS	MS	1	CERT	AS	BS	MS
ARCHITECTURAL TECH & FACILITIES MGMT					8					3				
Architectural Technology		17					24			3		35		
Facility Management	1		12			12		16		3	8		16	
TOTAL	1	17	12	0		12	24	16	0	3	8	35	16	0
AUTOMOTIVE					8					***				
Automotive Body		14					21			3		6		
Automotive Engineering Technology			28					23		3			37	
Automotive Management										3			3	
Automotive Service Technology		83					65			3		67		
Automotive & Heavy Equipment Mgmt			31					38		3			44	
Performance Machining	23					14				3	12			
Performance Motorsports	31					40					24			
TOTAL	54	97	59	0		54	86	61	0	3	36	73	84	0
CONSTRUCTION TECHNOLOGY & MGMT														
Advanced Construction Management						15				3				
Building Construction Technology		43					61			3		49		
Civil Engineering Technology		14					20			3		13		
Construction Administration	18													
Construction Management			61					72		3			71	
TOTAL	18	57	61	0		15	81	72	0		0	62	71	0
ELECTRONICS/CNS										3				
Computer Networks & Systems			10					15		3			10	
Electrical/Electronics Engineering			7					15		3			18	
Industrial Electronics Technology		15			8		9			3		13		
TOTAL	0	15	17	0		0	9	30	0	3	0	13	28	0
	1		ı	ı	Dec.		1	I	ı	L-SI				
HEAVY EQUIPMENT										3				
Electrical Power Generation	3		<u> </u>			1			<u> </u>	3	4			
Heavy Equipment Service Engineering Tech	<u> </u>		11					8		3			10	
Heavy Equipment Technology		23	L				25			3		14		_
TOTAL	3	23	11	0		1	25	8	0	3	4	14	10	0
LIVACE	1		I		1989			I	ı	- 121	1			
HVACR HVACR Engineering Technology			35					32		3			55	
HVACR Engineering Technology HVACR Technology		31	33				22	32		3		31	55	
TOTAL	0	31	35	0		0	22	32	0	3	0	31	55	0
TOTAL	U	JI	J	U		U	22	JZ	U		U	JΙ	33	U

#### **DEGREES CONFERRED BY PROGRAM**

ACADEMIC YEAR (SUMMER, FALL, SPRING/WINTER SEMESTERS)

	- 33	200	5-06	8 8	I		200	6-07	33 33		3 3	200	7-08	33.3
TECHNOLOGY	CERT	$\infty$ . $\infty$	BS	MS		CERT	$39 \cdot 3$	9 39 .	MS		CERT	- (S) - (	$\circ$ $\circ$	MS
MANUFACTURING ENGINEERING TECHNOLOGY	<u> </u>				3	.0-1.4	<u> </u>					,,,,		
Industrial Practices						1					3			
Manufacturing Engineering Technology			23					21					31	
Manufacturing Tooling Technology		17					11					9		
Quality Engineering Technology			3		1			1					10	
Quality Technology	20		Ť			23					23		. •	
TOTAL	20	17	26	0		24	11	22	0		26	9	41	0
									•					
MECHANICAL DESIGN														
CAD Drafting & Tool Design Technology		21					14					21		
Mechanical Engineering Technology		31	18				21	25				15	13	
Product Design Engineering Technology			32					23					16	
TOTAL	0	52	50	0		0	35	48	0		0	36	29	0
PLASTICS & RUBBER														
Plastics Engineering Technology			32					22					26	
Plastics Technology		25					29					18		
Rubber Engineering Technology			8		3			4					3	
Rubber Technology		3					6					1		
TOTAL	0	28	40	0		0	35	26	0		0	19	29	0
					1.7.7									
PRINTING & IMAGING TECHNOLOGY MGMT														
New Media Printing & Publishing			6					10					5	<u> </u>
Printing & Digital Graphic Imaging		25			1		15					11		
Printing Management			12					16					12	
TOTAL	0	25	18	0		0	15	26	0		0	11	17	0
				ı	F-04		1			rI				
SURVEYING ENGINEERING					1									
Geographic Information	8					4					6			
Surveying Engineering			20		3			17					22	
Surveying Technology	_	17					13					16		
TOTAL	8	17	20	0	3	4	13	17	0		6	16	22	0
WEI DING ENGINEEDING TEGUNGLOOV					1 (1					[3:1]				
WELDING ENGINEERING TECHNOLOGY			22					20					20	-
Welding Engineering Technology		0.4	33				0.4	28				20	29	<del></del>
Welding Technology	_	24	22	_	H		24	20		Н		38	20	_
TOTAL	0	24	33	0	- 3	0	24	28	0		0	38	29	0
<u>Biarebibien</u> dandandandadandand	464	1400	obs		. 0	المأذور	i de d	مما	ان ۾ ن	-::1	::	o'==	iani	
COLLEGE TOTAL	104	403	382	: 0		110	380	386	::0:		:80:	357:	:431	0

#### **DEGREES CONFERRED AT FERRIS STATE UNIVERSITY**

ACADEMIC YEAR (SUMMER, FALL, SPRING/WINTER SEMESTERS)

	CERTIFICATE	ASSOCIATE	BACHELOR	MASTER	DOCTORATE	TOTAL
1988 - 1989	2	1,040	1,559	32	30	2,663
1989 - 1990	6	1,177	1,721	27	33	2,964
1990 - 1991	9	1,107	1,662	31	33	2,842
1991 - 1992	13	1,156	1,790	36	36	3,031
1992 - 1993	7	1,295	1,898	38	35	3,273
1993 - 1994	8	975	1,789	27	36	2,835
1994 - 1995	11	948	1,661	34	40	2,694
1995 - 1996	53	860	1,438	40	35	2,426
1996 - 1997	71	786	1,328	43	41	2,269
1997 - 1998	82	823	1,281	97	40	2,323
1998 - 1999	96	839	1,140	83	41	2,199
1999 - 2000	130	821	1,186	81	44	2,262
2000 - 2001	100	722	1,217	116	52	2,207
2001 - 2002	157	764	1,325	152	45	2,443
2002 - 2003	247	808	1,312	168	58	2,593
2003 - 2004	217	830	1,410	148	121	2,726
2004 - 2005	245	843	1,403	158	149	2,798
2005 - 2006	259	905	1,615	134	147	3,060
2006 - 2007	327	873	1,639	169	154	3,162
2007 - 2008	264	861	1,839	137	158	3,259

FERRIS STATE UNIVERSITY						
APPROVED PROGRAMS						
PROGRAM NAMES		DEPARTMENT	DEGREE			
Bachelor of Integrative Studies	N/A	N/A	BS			
Dental Hygiene	AHS	Dental Hygiene & Medical Imaging	AAS			
Dental Hygiene	AHS	Dental Hygiene & Medical Imaging	BS			
Diagnostic Medical Sonography	AHS	Dental Hygiene & Medical Imaging	AAS			
Health Information Management	AHS	Clinical Laboratory, Respiratory, Health Administration	BS			
Health Information Technology	AHS	Clinical Laboratory, Respiratory, Health Administration	AAS			
Health Care Systems Administration	AHS	Clinical Laboratory, Respiratory, Health Administration	BS			
Medical Laboratory Technology	AHS	Clinical Laboratory, Respiratory, Health Administration	AAS			
Medical Technology (Career Mobility)	AHS	Clinical Laboratory, Respiratory, Health Administration	BS			
Medical Technology (Integrated)	AHS	Clinical Laboratory, Respiratory, Health Administration	BS			
Nuclear Medicine Technology	AHS	Dental Hygiene & Medical Imaging	AAS			
Nuclear Medicine Technology	AHS	Dental Hygiene & Medical Imaging	BS			
Nursing	AHS	School of Nursing	AAS			
Nursing	AHS	School of Nursing	BSN			
Nursing	AHS	School of Nursing	MSN			
Radiography	AHS	Dental Hygiene & Medical Imaging	AAS			
Respiratory Care	AHS	Clinical Laboratory, Respiratory, Health Administration	AAS			
Applied Biology	A/S	Biological Sciences	BS			
Applied Biology/Environmental Biology concentration	A/S	Biological Sciences	BS			
Applied Biology/Forensic Biology concentration	A/S	Biological Sciences	BS			
Applied Biology/Pre-Dentistry concentration	A/S	Biological Sciences	BS			
Applied Biology/Pre-Medicine concentration	A/S	Biological Sciences	BS			
Applied Biology/Pre-Physical Therapy concentration	A/S	Biological Sciences	BS			
Applied Biology/Pre-Veterinary Medicine concentration	A/S	Biological Sciences	BS			
Applied Biology/Pre-Optometry concentration	A/S	Biological Sciences	BS			
Applied Speech Communication	A/S	Humanities	AA			
Applied Speech Communication	A/S	Humanities	BS			
Applied Mathematics	A/S	Mathematics	BS			
Applied Mathematics/Actuarial Science concentration	A/S	Mathematics	BS			
Applied Mathematics/Computer Science concentration	A/S	Mathematics	BS			
Applied Math/Operations Research concentration	A/S	Mathematics	BS			
Applied Math/Statistics concentration	A/S	Mathematics	BS			
Biology	A/S	Biological Sciences	ва			
Biochemistry	A/S	Biological Sciences	ва			
Biotechnology	A/S	Biological Sciences	BS			
Chemistry	A/S	Physical Sciences	ва			
Communication	A/S	Humanities	ВА			
English Literature	A/S	Language and Literature	ВА			
History	A/S	Humanities	ВА			
Industrial Chemistry Technology	A/S	Physical Sciences	AAS			
Liberal Arts	A/S	Language and Literature	AA			
Mathematics	A/S	Mathematics	ВА			
Ornamental Horticulture Technology	A/S	Biological Sciences	AAS			
Pre-Engineering	A/S	Mathematics	AS			
Pre-Law	A/S	Social Sciences	AA			
Pre-Mortuary Science	A/S	Physical Sciences	AS			

Source: Academic Afffairs

FERRIS STATE UNIVERSITY						
APPROVED PROGRAMS						
PROGRAM NAMES		DEPARTMENT	DEGREE			
Pre-Pharmacy	A/S	Physical Sciences	AS			
Pre-Science	A/S	Mathematics	AS			
Political Sciences	A/S	Social Sciences	BS			
Psychology	A/S	Social Sciences	BS			
Public Administration	A/S	Social Sciences	BS			
Social Work	A/S	Social Sciences	BSW			
Sociology	A/S	Social Sciences	BA			
Tech & Professional Communication/Auto Writing concen	A/S	Language and Literature	BS			
Tech & Professional Communication/Comp Info concen	A/S	Language and Literature	BS			
Tech & Professional Communication/Journalism concen	A/S	Language and Literature	BS			
Tech & Professional Comm./Multi Media Writing concen	A/S	Language and Literature	BS			
Tech & Professional Communication/Pub Mgt concen	A/S	Language and Literature	BS			
Tech & Professional Comm Scientific & Med Writing concen	A/S	Language and Literature	BS			
Accountacny	BUS	Accounting, Finance, & Info Systems	AAS			
Accountacny	BUS	Accounting, Finance, & Info Systems	ВВ			
Accountancy/Public Accounting track	BUS	Accounting, Finance, & Info Systems	BS			
Accountancy/Computer Information Systems	BUS	Accounting, Finance, & Info Systems	BS			
Accountancy/Finance	BUS	Accounting, Finance, & Info Systems	BS			
Advertising	BUS	Accounting, Finance, & Info Systems	BS			
Business Administration	BUS	Management	BS			
Business Administration w/ Legal Studies	BUS	Management	BS			
Business Administration w/ Professional Tracks	BUS	Management	BS			
Computer Information Systems	BUS	Accounting, Finance, & Info Systems	AAS			
Computer Information Systems	BUS	Accounting, Finance, & Info Systems	BS			
Finance	BUS	Accounting, Finance, & Info Systems	BS			
General Business	BUS	Management	AAS			
Hotel Management with AAS RFIM	BUS	Management	BS			
Hotel Management	BUS	Management	BS			
Human Resource Management	BUS	Management	BS			
Information Security and Intelligence	BUS	Accounting, Finance, & Info Systems	BS			
Information Systems Management	BUS	Accounting, Finance, & Info Systems	MS			
Legal Studies	BUS	Management	AAS			
Management	BUS	Management	BS			
Marketing	BUS	Marketing	BS			
Music Industry Management	BUS	Marketing	BS			
Operations and Supply Management	BUS	Management	BS			
Professional Golf Management	BUS	Marketing	BS			
Professional Tennis Management	BUS	Marketing	BS			
Master of Business Administration	BUS	Management	MBA			
Public Relations	BUS	Marketing	BS			
Resort Management	BUS	Management	BS			
Restaurant & Food Industry Management	BUS	Management	AAS			
Graphic Design	BUS	Marketing	AAS			
Graphic Design	BUS	Marketing	BS			
Information Security & Intelligence	BUS	Accounting, Finance, & Info Systems	BS			
Digital Animation and Game Design	CPT	Professional & Technical Studies	BAS			
Digital Animation and Game Design Digital Media Software Design	CPT	Professional & Technical Studies	BAS			
ndustrial Technology and Management	СРТ	Professional & Technical Studies	BAS			

Source: Academic Affairs

FERRIS STATE UNIVERSITY						
APPROVED PROGRAMS						
PROGRAM NAMES	COLLEGE	DEPARTMENT	DEGREE			
Biology Education	EDU	School of Education	BS			
Business Education	EDU	School of Education	BS			
Career & Technical Education	EDU	School of Education	MS			
Chemistry Education	EDU	School of Education	BS			
Early Childhood Education	EDU	School of Education	AAS			
Early Childhood Education	EDU	School of Education	BS			
Criminal Justice/Corrections option	EDU	Criminal Justice	BS			
Criminal Justice/Generalist option	EDU	Criminal Justice	BS			
Criminal Justice/Law Enforcement option	EDU	Criminal Justice	BS			
Criminal Justice Administration	EDU	Criminal Justice	MS			
Curriculum & Instruction - Special Education	EDU	School of Education	M.Ed.			
Curriculum & Instruction - Secondary Certification option	EDU	School of Education	M.Ed.			
Curriculum & Instruction - Elementary Certification	EDU	School of Education	M.Ed.			
Curriculum & Instruction - Administrative option	EDU	School of Education	M.Ed.			
Curriculum & Instruction - Philanthropy option	EDU	School of Education	M.Ed.			
Curriculum & Instruction - Reading Endorsement option	EDU	School of Education	M.Ed.			
Curriculum & Instruction - Experiential Education	EDU	School of Education	M.Ed.			
Elementary Education	EDU	School of Education	BS			
English Education	EDU	School of Education	BS			
History Education	EDU	School of Education	BS			
Mathematics Education	EDU	School of Education	BS			
Pre-Criminal Justice	EDU	Criminal Justice	AA			
Pre-Teaching Elementary	EDU	School of Education	AA			
Pre-Teaching Secondary	EDU	School of Education	AA			
Recreation Leadership & Management	EDU	Recreation, Leisure Services and Wellness	BS			
Social Studies	EDU	School of Education	BS			
Technical Education	EDU	School of Education	BS			
Television and Digital Media Production	EDU	Television Production	BS			
Training in Business and Industry	EDU	School of Education	BS			
Art Education	KEN	Liberal Arts & Sciences	MFA			
Art Education	KEN	Liberal Arts & Sciences	BFA			
Art History	KEN	Liberal Arts & Sciences	BS			
Digital Media	KEN	Design Studies	BFA			
Graphic Design	KEN	Design Studies	BFA			
Fine Arts	KEN	Fine Arts/Foundation	BFA			
Fine Arts Drawing	KEN	Fine Arts/Foundation	BFA			
Fine Arts Drawing	KEN	Fine Arts/Foundation	MFA			
Fine Arts Painting	KEN	Fine Arts/Foundation	BFA			
Fine Arts Painting	KEN	Fine Arts/Foundation	MFA			
Fine Arts Photography	KEN	Fine Arts/Foundation	BFA			
Fine Arts Photography	KEN	Fine Arts/Foundation	MFA			
Fine Arts Printmaking	KEN	Fine Arts/Foundation	BFA			
Fine Arts Printmaking	KEN	Fine Arts/Foundation	MFA			
Fine Arts Sculpture	KEN	Fine Arts/Foundation	BFA			
Fine Arts Woodwork/Functional Art	KEN	Fine Arts/Foundation	BFA			
Furniture Design	KEN	Design Studies	BFA			
Illustration	KEN	Design Studies	BFA			
Industrial Design	KEN	Design Studies	BFA			
Interior Design	KEN	Design Studies	BFA			
Metals/Jewelry Design	KEN	Design Studies	BFA			
Painting	KEN	Fine Arts/Foundation	BFA			
Photography	KEN	Fine Arts/Foundation	BFA			
Sculpture/Functional Art	KEN	Fine Arts/Foundation	BFA			

Source: Academic Affairs

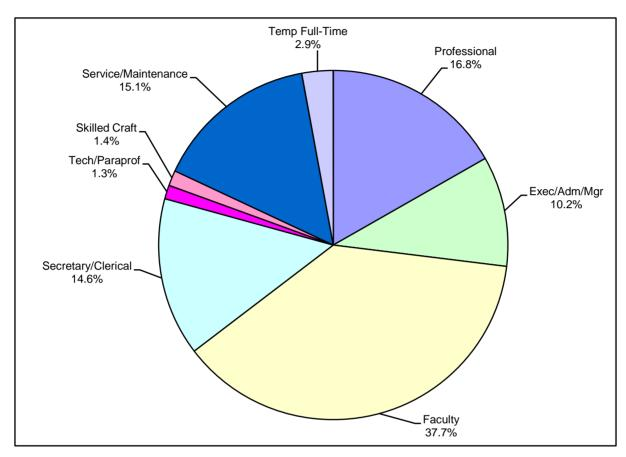
FERRIS STATE UNIVERSITY						
APPROVED PROGRAMS						
PROGRAM NAMES   COLLEGE   DEPARTMENT						
Optometry	OPT	Optometry	OD			
Doctor of Pharmacy	PHR	Pharmacy	Pharm.D.			
Architectural Technology	TEC	Architectural Tech & Facilities Mgmt	AAS			
Automotive Management	TEC	Automotive	BS			
Automotive Engineering Technology	TEC	Automotive	BS			
Automotive Service Technology	TEC	Automotive	AAS			
Building Construction Technology	TEC	Construction Tech & Management	AAS			
CAD Drafting & Tool Design Technology	TEC	Mechanical Design	AAS			
Civil Engineering Technology	TEC	Construction Tech & Management	AAS			
Computer Networks & Systems	TEC	Electronics/CNS	BS			
Construction Management	TEC	Construction Tech & Management	BS			
Construction Management/Highway/Bridge emphasis	TEC	Construction Tech & Management	BS			
Construction Management/Comm/Indust Bldg emphasis	TEC	Construction Tech & Management	BS			
Electrical/Electronics Eng Tech	TEC	Electronics/CNS	BS			
Facilities Management	TEC	Architectural Tech & Facilities Mgmt	BS			
Heavy Equipment Service Engineering Technology	TEC	Heavy Equipment	BS			
Heavy Equipment Service Technology	TEC	Heavy Equipment	AAS			
HVACR Engineering Technology	TEC	HVACR	BS			
HVACR Technology	TEC	HVACR	AAS			
Industrial Electronics Technology	TEC	Electronics/CNS	AAS			
Manufacturing Engineering Technology	TEC	Manufacturing Engineering Tech	BS			
Manufacturing Tooling Technology	TEC	Manufacturing Engineering Tech	AAS			
Mechanical Engineering Technology	TEC	Mechanical Design	AAS			
Mechanical Engineering Technology	TEC	Mechanical Design	BS			
New Media Printing & Publishing	TEC	Printing & Imaging Tech Management	BS			
Plastics Engineering Technology	TEC	Plastics & Rubber	BS			
Plastics Technology	TEC	Plastics & Rubber	AAS			
Printing Management	TEC	Printing & Imaging Tech Management	BS			
Printing & Digital Graphic Imaging Technology	TEC	Printing & Imaging Tech Management	AAS			
Product Design Engineering Technology	TEC	Mechanical Design	BS			
Quality Engineering Technology	TEC	Manufacturing Engineering Tech	BS			
Rubber Engineering Technology	TEC	Plastics & Rubber	BS			
Rubber Technology	TEC	Plastics & Rubber	AAS			
Surveying Engineering	TEC	Surveying Engineering	BS			
Surveying Technology	TEC	Surveying Engineering	AAS			
Welding Engineering Technology	TEC	Welding Engineering Technology	BS			
Welding Technology	TEC	Welding Engineering Technology	AAS			

Source: Academic Affairs

# Faculty/Staff

## UNIVERSITY STAFF BY JOB CATEGORY AND GENDER FALL 2008

**FULL-TIME** 



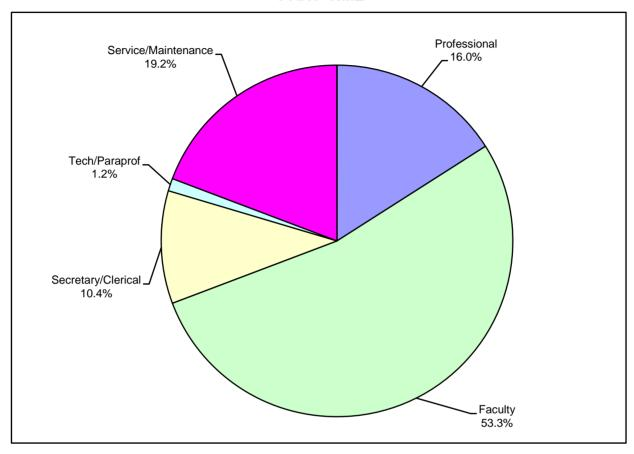
JOB CATEGORY	MALE <u>NUMBER</u>	PERCENT	FEMALE NUMBER	PERCENT	TOTAL NUMBER	PERCENT
Professional	108	45.6%	129	54.4%	237	16.8%
Exec/Adm/Mgr	75	52.1%	69	47.9%	144	10.2%
Faculty	333	62.5%	200	37.5%	533	37.7%
Secretary/Clerical	5	2.4%	202	97.6%	207	14.6%
Tech/Paraprof	7	38.9%	11	61.1%	18	1.3%
Skilled Craft	19	95.0%	1	5.0%	20	1.4%
Service/Maintenance	122	57.0%	92	43.0%	214	15.1%
<b>Temporary Full-Time</b>	13	31.7%	28	68.3%	41	2.9%
TOTAL	682	48.2%	732	51.8%	1,414	100.0%

Source: Office of Human Resource Development

#### FACULTY/STAFF

## UNIVERSITY STAFF BY JOB CATEGORY AND GENDER FALL 2008

#### **PART-TIME**

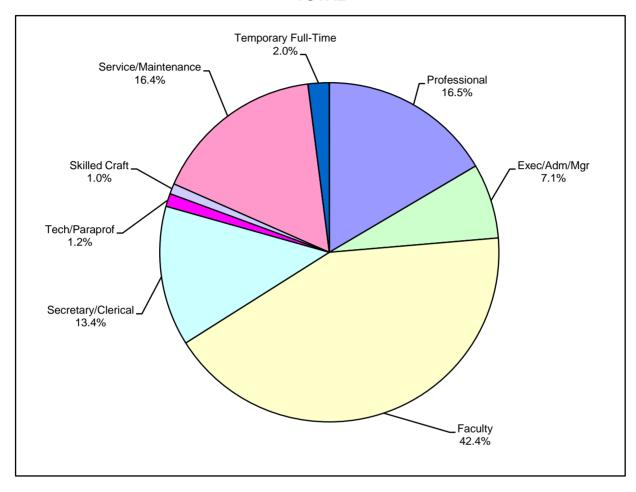


JOB <u>CATEGORY</u>	MALE NUMBER	PERCENT	FEMALE NUMBER	PERCENT	TOTAL NUMBER	PERCENT
Professional	44	45.4%	53	54.6%	97	16.0%
Faculty	171	52.8%	153	47.2%	324	53.3%
Secretary/Clerical	5	7.9%	58	92.1%	63	10.4%
Tech/Paraprof	2	28.6%	5	71.4%	7	1.2%
Service/Maintenance	44	37.6%	73	62.4%	117	19.2%
TOTAL	266	43.8%	342	56.3%	608	100.0%

Source: Office of Human Resource Development

### UNIVERSITY STAFF BY JOB CATEGORY AND GENDER FALL 2008

#### **TOTAL**



JOB	MALE		FEMALE		TOTAL	
<u>CATEGORY</u>	<u>NUMBER</u>	<b>PERCENT</b>	<u>NUMBER</u>	<b>PERCENT</b>	<u>NUMBER</u>	<b>PERCENT</b>
Professional	152	45.5%	182	54.5%	334	16.5%
Exec/Adm/Mgr	75	52.1%	69	47.9%	144	7.1%
Faculty	504	58.8%	353	41.2%	857	42.4%
Secretary/Clerical	10	3.7%	260	96.3%	270	13.4%
Tech/Paraprof	9	36.0%	16	64.0%	25	1.2%
Skilled Craft	19	95.0%	1	5.0%	20	1.0%
Service/Maintenance	166	50.2%	165	49.8%	331	16.4%
Temporary Full-Time	13	31.7%	28	68.3%	41	2.0%
TOTAL	948	46.9%	1,074	53.1%	2,022	100.0%

Source: Office of Human Resource Development

#### FACULTY/STAFF

## FALL FACULTY AND STAFF BY RACE/ETHNICITY AND GENDER FULL-TIME EMPLOYEES - December 2007 & December 2008

	December 2007 <u>Female Male Total</u>			December 2008 <u>Female</u> <u>Male</u> <u>Tota</u>		
American Indian/Native Alaskan	5	7	12	7	8	15
Asian or Pacific Islander	12	21	33	12	23	35
Black	13	23	36	14	21	35
Hispanic	5	5	10	5	7	12
White	815	789	1,604	848	777	1,625
Unknown	0	3	3	3	2	5
Total	850	848	1,698	889	838	1,727

The following definitions are used in determining racial/ethnic designations:

#### **American Indian or Alaskan Native:**

A person having origins in any of the original peoples of North America.

#### Asian or Pacific Islander:

A person having origins in any of the original peoples of the Far East, Southeast Asia, the Indian Subcontinent or the Pacific Islands.

#### **Black (not of Hispanic Origin):**

A person having origins in any of the black racial groups of Africa.

#### Foreign:

A person who is not a citizen of the United States.

#### Hispanic:

A person of Mexican, Puerto Rican, Central or South American or other Spanish culture or origin.

#### White (not of Hispanic origin):

A person having origins in any of the original peoples of Europe, North Africa or the Middle East.

Source: Human Resources

<sup>\*</sup> Includes Kendall

#### **DISTINGUISHED TEACHER AWARDS**

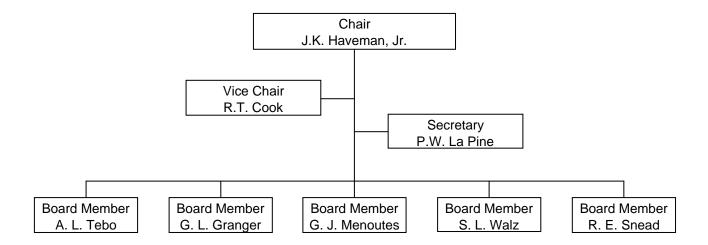
The Ferris State University Academic Senate oversees the selection of the Distinguished Teacher Awards. Teachers receiving this award have been nominated by their peers based on the following criteria: Teaching excellence; participation in professional development activities; interest in students outside the classroom/laboratory; and exhibiting distinction as a member of the university community.

YEAR	RECIPIENT	COLLEGE	YEAR	RECIPIENT	COLLEGE
1965	Marguerite Jeserich	Arts & Sciences	1990	Christine Towner	Allied Health
1966	George Wells	Arts & Sciences	1991	Dr. Roxanne M. Cullen	Arts & Sciences
1967	Garnet Zimmerman	Technology	1991	Gary C. Horn	Arts & Sciences
1968	Karlis Kazerovskis	Pharmacy	1992	Bruce L. Beetley	Arts & Sciences
1969	Frank Karas	Arts & Sciences	1992	John H. Landis	Allied Health Sciences
1970	Robert K. Harry	Arts & Sciences	1993	Doug Fonner	Arts & Sciences
1971	Kenneth O. McManis	Arts & Sciences	1993	Terry Nerbonne	Education
1972	George N. Holcomb	Pharmacy	1994	Fred Lovgren	Business
1973	Richard Hunter	Allied Health	1994	Edward Stuart	Technology
1974	Roger F. Kennedy	Technology	1995	Maude Bigford	Arts & Sciences
1975	Everett J. Nienhouse	Arts & Sciences	1995	Judy Schottle	Allied Health Sciences
1976	Barbara Sengelaub	Allied Health	1996	Michael Keating	MI College of Opt. at FSU
1977	Max T. Yeley	Technology	1996	Caroline Stern	Arts & Sciences
1978	Richard L. Shaw	Technology	1997	Dr. J. Randall Vance	MI College of Opt. at FSU
1979	Joseph J. Mitala	Pharmacy	1998	Dr. Walt Hoeksema	Arts & Sciences
1980	Sidney P. Sytsma	Business	1998	Mitchell LeClaire	Technology
1981	Richard A. Santer	Arts & Sciences	1999	Maryanne Heidemann	Arts & Sciences
1982	Michael D. Ells	Allied Health	1999	James (Ted) Walker	Arts & Sciences
1982	Neill H. Nutter	Arts & Sciences	2000	Daniel E. Noren	Arts & Sciences
1983	Herbert L. Carson	Arts & Sciences	2000	Richard J. Pisacreta	Arts & Sciences
1984	Robert E. Friar	Arts & Sciences	2001	Abdollah Ferdowsi	Business
1984	Newell H. Johnson	Technology	2001	J. Randall Groves	Arts & Sciences
1985	Julia H. Bonkowski	Allied Health	2002	Sheila Squicciarini	Allied Health Sciences
1985	James P. Lehnert	Arts & Sciences	2003	David Aiken	Arts & Sciences
1986	Ada Lou Carson	Arts & Sciences	2003	David Hanna	Technology
1987	Michael C. Cooper	Business	2003	Phillip Middleton	Arts & Sciences
1987	Rose Ann Swartz	Business	2004	David Pilgrim	Arts & Sciences
1988	Robert C. Ferguson	Arts & Sciences	2005	Robert McCullough	Arts & Sciences
1988	Garth S. McHattie	Education	2005	Fred Heck	Arts & Sciences
1989	Mark A. Curtis	Technology	2006	Dr. Pasquale Di Raddo	Arts & Sciences
1989	James D. Maas	Business	2007	Dr. Mary Murnik	Arts & Sciences
1990	Dr. Marilyn Keigley	Business	2008	Dr. Khagendra Thapa	Technology

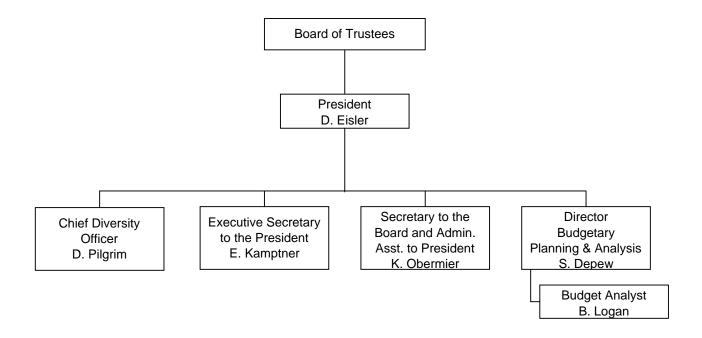
Academic Senate

# Organizational Charts

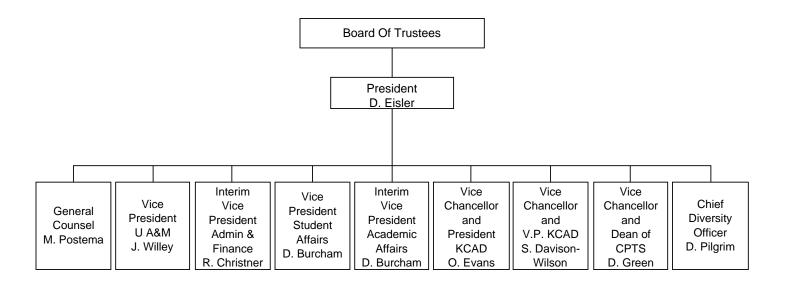
#### **BOARD OF TRUSTEES**



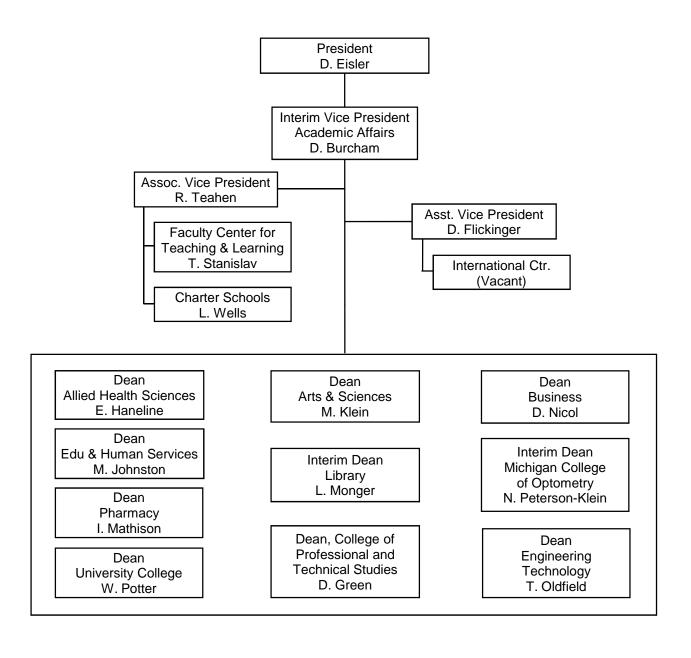
#### **EXECUTIVE DIVISION**



#### PRESIDENT'S COUNCIL



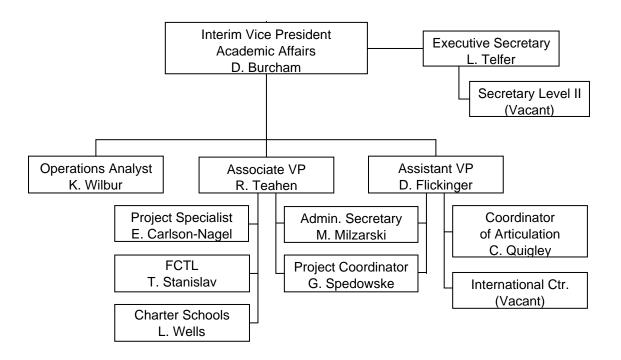
**ACADEMIC AFFAIRS DIVISION** 



#### **ORGANIZATIONAL CHARTS**

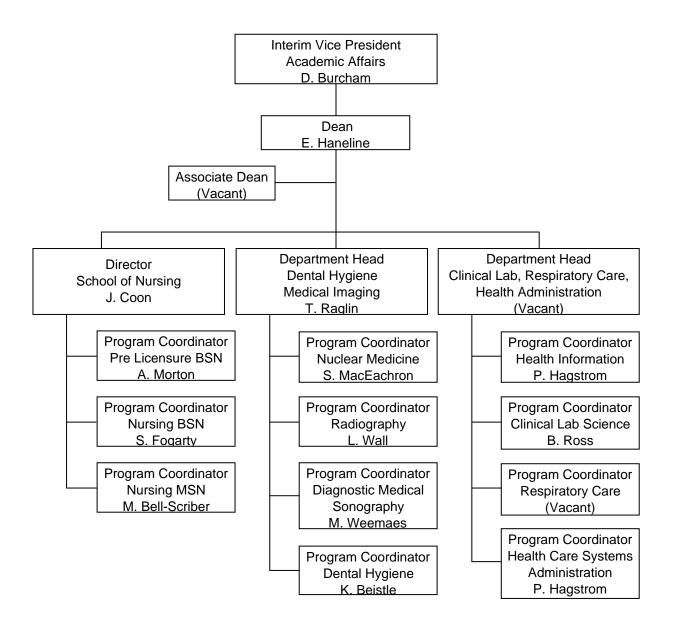
#### **FERRIS STATE UNIVERSITY**

#### OFFICE OF ACADEMIC AFFAIRS



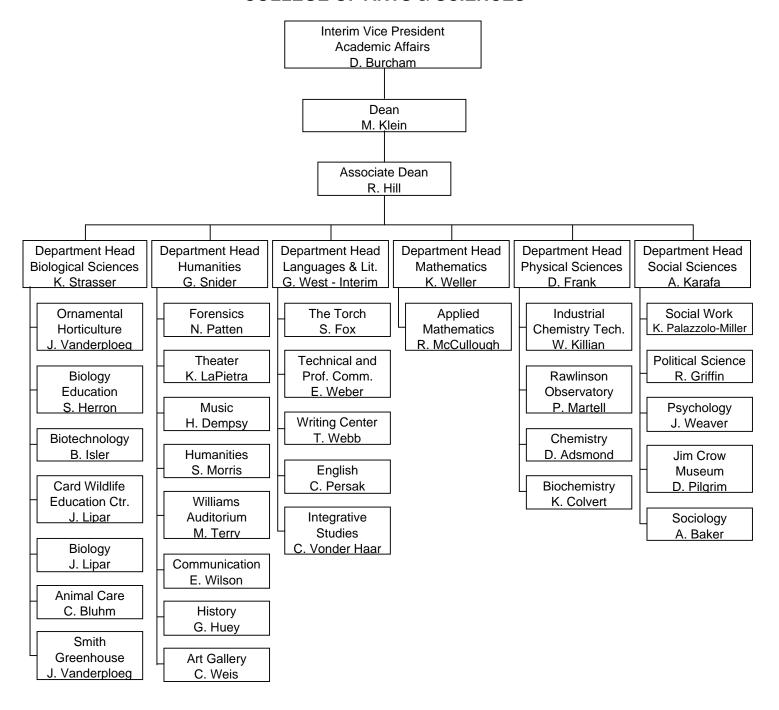
**ACADEMIC AFFAIRS DIVISION** 

#### **COLLEGE OF ALLIED HEALTH SCIENCES**



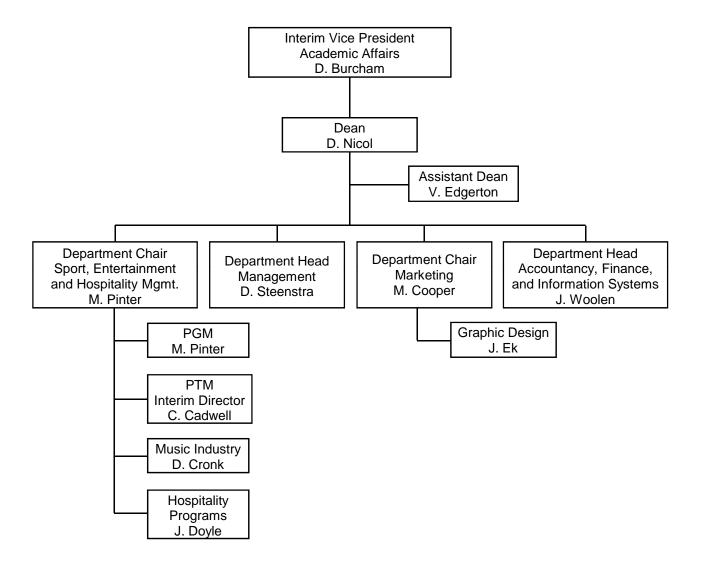
**ACADEMIC AFFAIRS DIVISION** 

#### **COLLEGE OF ARTS & SCIENCES**



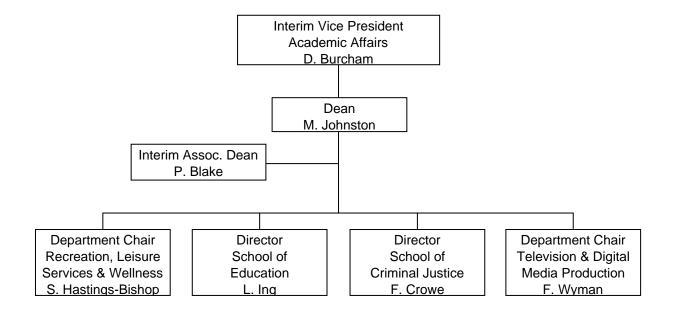
**ACADEMIC AFFAIRS DIVISION** 

#### **COLLEGE OF BUSINESS**

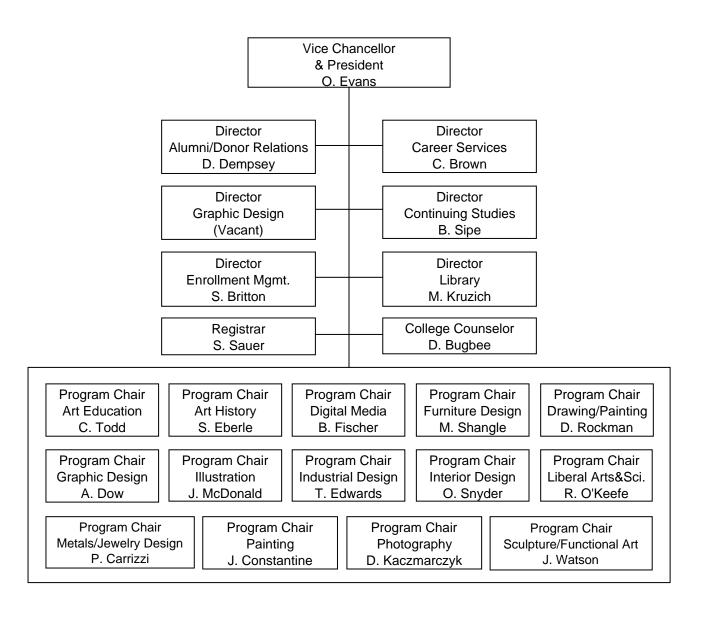


**ACADEMIC AFFAIRS DIVISION** 

#### **COLLEGE OF EDUCATION & HUMAN SERVICES**

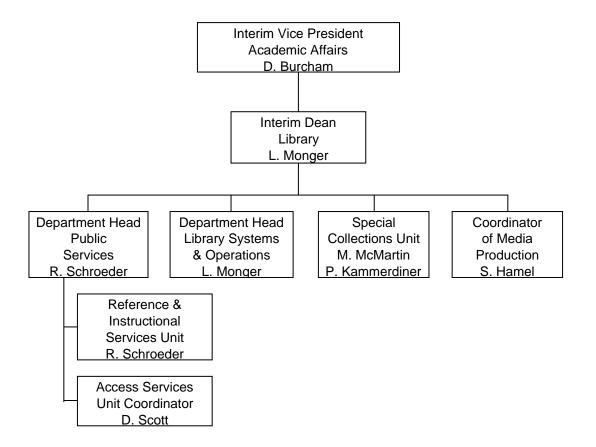


#### KENDALL COLLEGE OF ART AND DESIGN OF FERRIS STATE UNIVERSITY



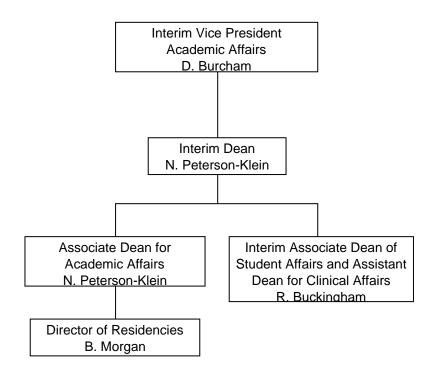
#### **ACADEMIC AFFAIRS DIVISION**

#### **LIBRARY**



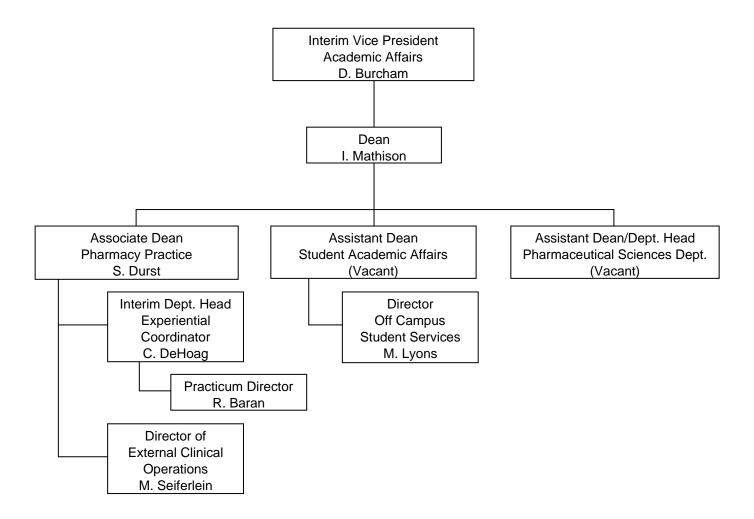
**ACADEMIC AFFAIRS DIVISION** 

#### MICHIGAN COLLEGE OF OPTOMETRY AT FSU



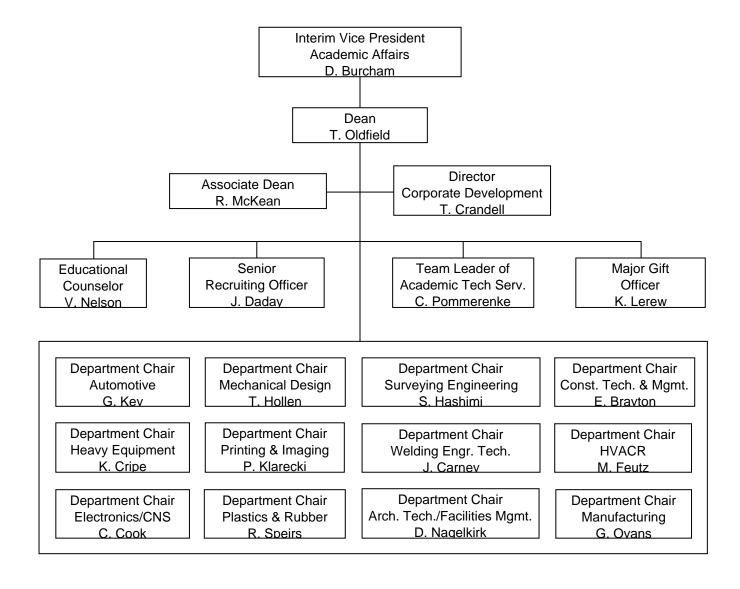
**ACADEMIC AFFAIRS DIVISION** 

#### **COLLEGE OF PHARMACY**



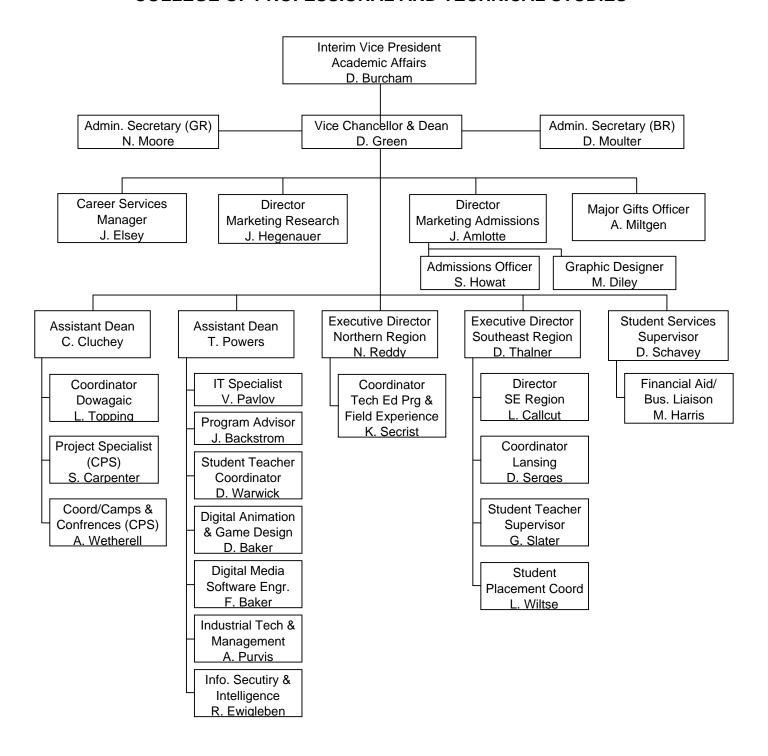
**ACADEMIC AFFAIRS DIVISION** 

#### COLLEGE OF TECHNOLOGY



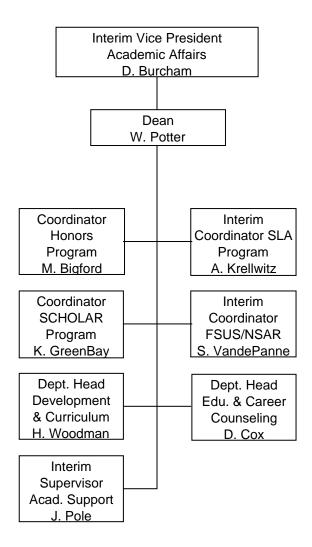
**ACADEMIC AFFAIRS DIVISION** 

#### **COLLEGE OF PROFESSIONAL AND TECHNICAL STUDIES**



**ACADEMIC AFFAIRS DIVISION** 

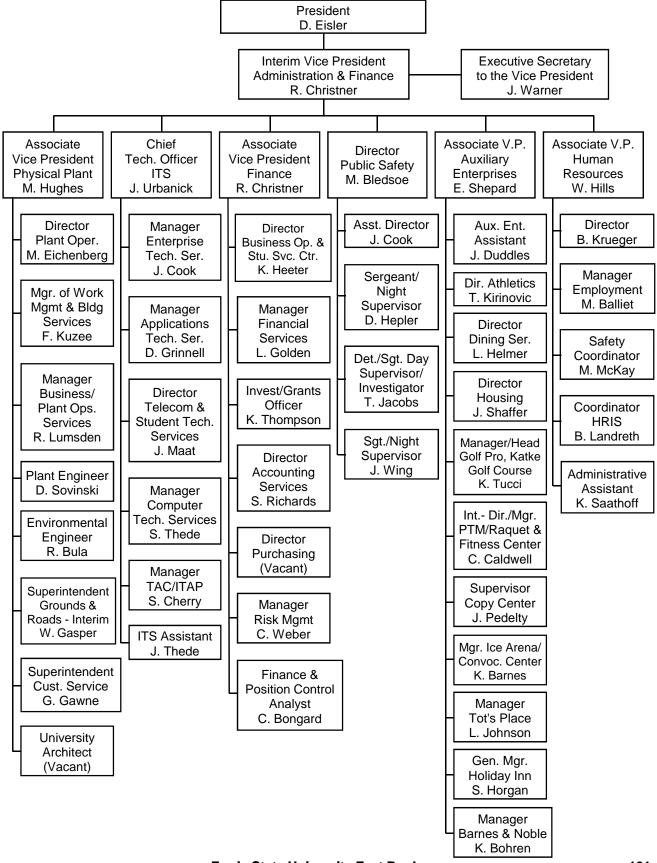
#### **UNIVERSITY COLLEGE**



# ORGANIZATIONAL CHARTS

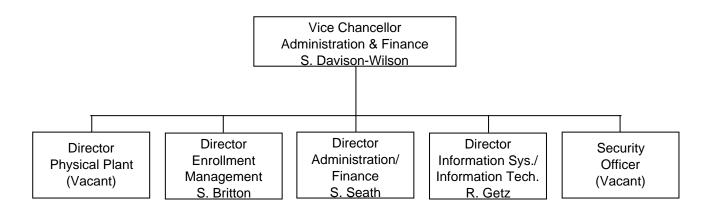
# FERRIS STATE UNIVERSITY

### **ADMINISTRATION & FINANCE DIVISION**

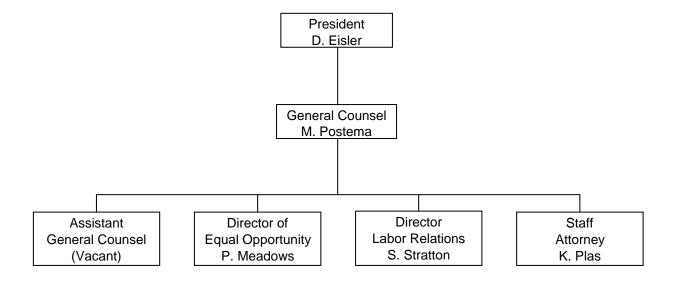


# KENDALL COLLEGE OF ART AND DESIGN OF FERRIS STATE UNIVERSITY

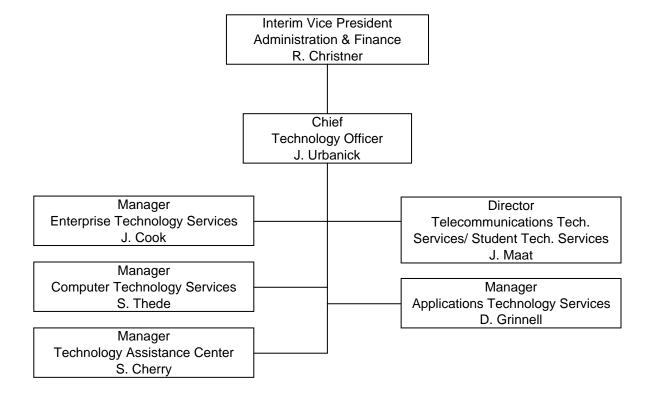
# **ADMINISTRATION & FINANCE**



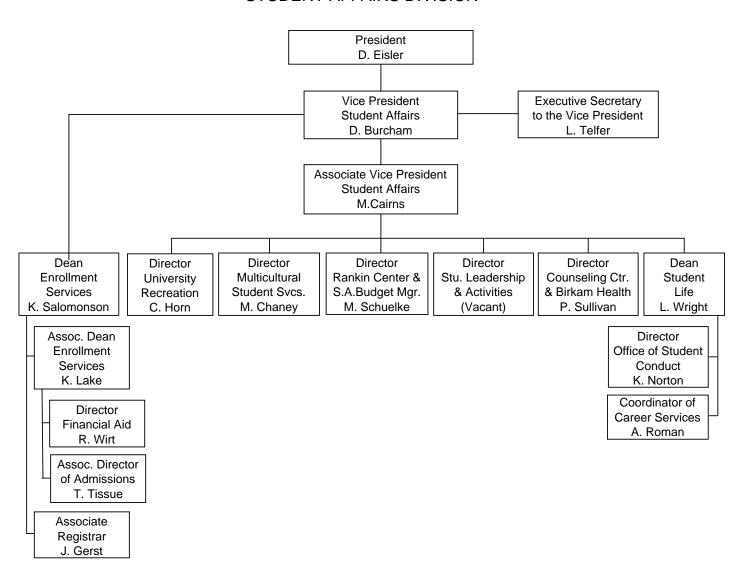
# **GOVERNMENTAL RELATIONS & GENERAL COUNSEL DIVISION**



# INFORMATION TECHNOLOGY ADMINISTRATION



# STUDENT AFFAIRS DIVISION

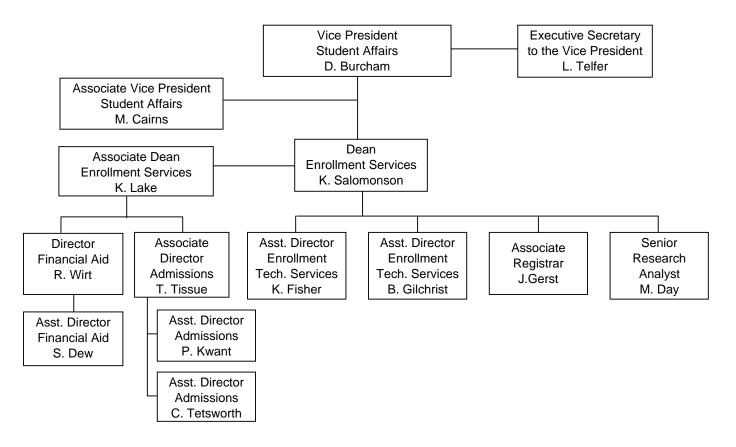


# **ORGANIZATIONAL CHARTS**

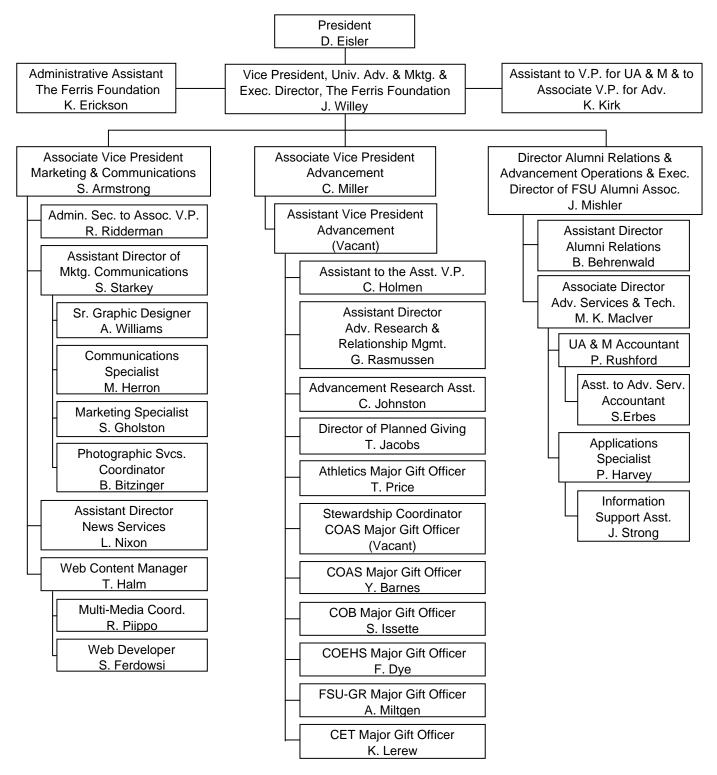
# **FERRIS STATE UNIVERSITY**

STUDENT AFFAIRS DIVISION

### **ENROLLMENT SERVICES**



# UNIVERSITY ADVANCEMENT & MARKETING



# Alumni

# **ALUMNI BY STATE 2008**

Alabama	195	Kentucky	320	Oregon	232
Alaska	153	Louisiana	74	Pennsylvania	505
Arizona	1,126	Maine	65	Rhode Island	27
Arkansas	124	Maryland	337	South Carolina	466
Armed Forces California	10	Massachusetts	221	South Dakota	53
Armed Forces Florida	3	Michigan	75,510	Tennessee	591
Armed Forces New York	31	Minnesota	563	Texas	1,492
California	1,758	Mississippi	71	Utah	95
Colorado	923	Missouri	339	Vermont	40
Connecticut	172	Montana	100	Virginia	645
Delaware	48	Nebraska	75	Washington	438
District of Columbia	40	Nevada	322	West Virginia	64
Florida	3,033	New Hampshire	87	Wisconsin	1,173
Georgia	933	New Jersey	253	Wyoming	76
Hawaii	82	New Mexico	136		
Idaho	95	New York	527		
Illinois	2,242	North Carolina	1,040		
Indiana	1,634	North Dakota	26		
Iowa	180	Ohio	1,630		
Kansas	144	Oklahoma	147		

Canada 353 Other Countries 621

Note: Includes Summer 2008 Graduates.

Source: University Advancement & Marketing

# **ALUMNI**

# **ALUMNI BY COLLEGE 2008**

	Active <u>Alumni</u>	Total <u>Alumni</u>
Allied Health Sciences Arts & Sciences	14,484 13,383	14,750 17,395
Business Education & Human Services Michigan College of Optometry at FSU	34,359 11,930 1,764	38,993 12,572 1,803
Pharmacy Technology Kendall College of Art & Design	6,240 25,243 4,488	8,496 26,343 4,561
Total	111,891	124,913
Total	111,891	124,913

# **Total Donations - Fiscal Year 2008**

\$6,217,784

Numbers may be duplicated if a degree was earned from more than one college.

Active includes everyone except deceased alumni.

Source: University Advancement & Marketing

# **PLACEMENT RATES**

<u>Categories</u>	<u>2002-03</u>	<u>2003-04</u>	<u>2004-05</u>	<u>2005-06</u>	<u>2006-07</u>
Placement rate includes graduates who are continuing their education or are employed.	97%	98%	98%	98%	97%
Individuals in job market who found jobs.	95%	94%	94%	94%	93%
Graduates in job market employed in their field.	91%	90%	88%	87%	85%
Response rate of grads completing follow-up survey.	49%	48%	47%	49%	44%
Associate Degree students continuing their education	61%	62%	65%	66%	65%

In	2006 07	E00/ continued at Forrio State University
Ш	2000-07	59% continued at Ferris State University
In	2005-06	60% continued at Ferris State University
In	2004-05	59% continued at Ferris State University
In	2003-04	58% continued at Ferris State University
In	2002-03	58% continued at Ferris State University

Respondents who are working and continuing their education concurrently are reported in both of these categories. The placement rate includes individuals only once and does not include not seeking.

Source: Office of Institutional Research & Testing

### **RECIPIENTS OF ALUMNI AWARDS**

Since 1956, Commencement week activities have included the presentation by the Ferris State University Alumni Association of Distinguished Alumni Awards recognizing exceptional career success and noteworthy fidelity and devotion to the University. Recipients from 1958-2008 are:

<u>1958</u>	<u>1967</u>	<u>1977</u>	<u>1987</u>	<u>1996</u>
C. V. Burnett	Albert F. Cleveland	James R. Hess	Maurice Q. Bectel	David V. Dellar
John H. Butts	Roy A. Darling	Florence I. Holden	Roger W. Anderson	<u>1997</u>
Ray M. Hardy	James C. Finney, Sr.	Robert J. Norsworthy	H. Kearney Walters	John Wheeler
Maurice C. LaClaire	Willard J. Nash	<u>1978</u>	<u>1988</u>	<u>1998</u>
Charles W. Martin	<u>1968</u>	Ruth Gibson Butler	Marjorie L. Fleming	Steve Harvey
Fred B. Post	Norman E. Borgerson	Leonard W. Gopp	George H. Ryan, Sr.	<u>1999</u>
W. C. Taggart	Ann W. Sawasky	Robert C. Redman	Gordon E. Kamstra	Jerry Woodcock
Robert H. Wisner	Reuben E. Trippensee	<u>1979</u>	Charles E. Lippert	<u>2000</u>
<u>1959</u>	<u>1969</u>	Peggy A. Frazier	<u>1989</u>	Daniel F. Niccolai
Howard C. Grimes	Carroll Boutell	Thomas P. Scholler	Albert J. Coudron	<u>2001</u>
James T. Jones	Elmon Cataline	Lee A. Westberg	Kenneth W. Kirk	Robert S. Buckingham
Willard J. Nash	<u>1970</u>	<u>1980</u>	George J. Menoutes	John D. Chinonis
Arthur R. Sherk	Charles E. Fairman	E. Elaine Davies	Jerry R. Tubbs	Robyn D. Myers
<u>1960</u>	Ethel Taylor Pierce	Kuno Hammerberg	<u>1990</u>	Robert K. Scranton
Manley M. Ellis	John Stahlin	John F. Mangrum	Philip E. Hoffman	<u>2002</u>
Thomas F. Heatley	<u>1971</u>	<u>1981</u>	Dennis B. Lerner	John C. Bond
Thaddeus B. Taylor	Stanley J. Byington	Alvin L. Burridge	Roger G. Stoll	Joseph J. Corcoran II
<u>1961</u>	Gerald McKessy	Floyd E. Curtis	Clinton L. Swinehart	James B. Meyer
C. V. Buttleman	Raymond Sines	Avis J. Ericson	<u>1991</u>	2003
Merta L. Reed	<u>1972</u>	<u>1982</u>	Darroll Z. Howard	William J. Buckingham
Gideon E. Smith	Clarence Freeman	Howard L. Dell	Jane Reagan Jones	Suzette Compton
<u>1962</u>	Delbert Long	Jack M. Newcomb	Kenneth E. McCourt	<u>2004</u>
Walter Armbruster	Ramsay Wardrop	Rena D. Westra	<u>1992</u>	Mark E. Alley
Joseph C. Hirschfield	<u>1973</u>	<u>1983</u>	Paul E. Boyer	Stephen R. Ehardt
Hattie Smith Lear Baribeau	u Bert C. Brennan	Douglas W. Call	Richard E. Hurst	Dr. Gary Kadlec
<u>1963</u>	Albert B. Doherty, III	Darnell E. Cole	Carolyn C. Kilpatrick	Richard Sauve
Clare F. Jarecki	John W. Spicer	Margaret Ethel Denise	James Middaugh	<u>2005</u>
Charles S. Neithercut	Fred A. Westerman	Elton "Ott" Gingrich	<u>1993</u>	Dick Dolack
John W. Tenny	<u>1974</u>	<u>1984</u>	Eugene A. DeFouw	Randy Seaman
<u>1964</u>	Frank Curtis	Richard C. Andresen	Douglas P. Johnson	<u>2006</u>
Bess Rose Fishman	Phillip Runkel	Edmund D. Farhat	Barbara L. Ottinger	Ken Lawless
Lewie H. Hull	Colin Smith	Kenneth J. Hicks	Louis M. Sesti	Terrence G. Gohl
J. Arthur Pino	<u>1975</u>	<u>1985</u>	<u>1994</u>	<u>2007</u>
<u>1965</u>	Rex O. Graff	Jean D. Deupree	Joseph C. Barney, Jr.	Dr. Kurt A. Barrett
Leo F. Duggan	Fred Schnarr	Arnold L. Johnson	Vernita Burrows	Emily F. Hancock
C. Gordon Phillips	Chester I. Williams	Bruce N. Parsons	R. Thomas Cook	<u>2008</u>
George C. Quinnell	<u>1976</u>	<u>1986</u>	Kenneth Hoexum	Brian F. Barry
<u>1966</u>	S. John Byington	Richard L. Antonini	Robert N. Tenney	Michael J. Bettiga
L. Dale Faunce	Gerald L. DeHaan	Bertil G. Carlson	<u>1995</u>	Paul T. Doyle
Carlton H. Runcieman	Clare G. Johnson	Kenneth L. Cook	William Adrian	David L. Stickles
	H. James Renaud	Jack D. Lewis	Jack Bates	
			John Bradac	
			Lawrence Marfechuk	
			Ronald Snead	

The Pacesetter Award recognizes alumni who have been in the job field up to 13 years with exceptional success. Recipients are:

<u>1998</u>	<u>2001</u>	<u>2004</u>	<u>2006</u>
Debra Schults	Paul M. Eichenberg	Bradley A. Henion	Michael Travis
Jacquelyn Keehne-Miron	Thomas L. Miller	Kenneth W. Mance	William Davis
<u>1999</u>	<u>2002</u>	Mathew M. Vivona	
Brenda Bartz	Mechele A. Churchfield		<u>2007</u>
Lisa Dexter	Scott M. Mark	<u>2005</u>	Barbara Horn
<u>2000</u>	<u>2003</u>	Mark Guindon	Keith Guy
Frank (Luke) Wyckoff	MaryLee Pakieser	Michael Pung	Michael Moll
	James P. Chenier		Scott Seifferlein

Source: University Advancement and Marketing

2008

Michael J. Oxner

# Budget

# FERRIS STATE UNIVERSITY FY 2008-09 GENERAL FUND OPERATING BUDGET

(AMOUNTS IN THOUSANDS)

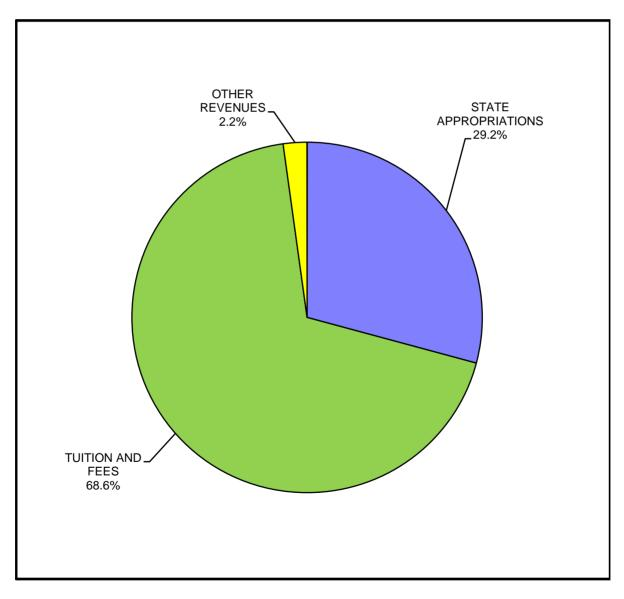
REVENUES	FY 2008-09 OPERATING BUDGET
STATE APPROPRIATIONS TUITION/FEES OTHER REVENUES	\$50,228 118,061 <u>3,749</u>
TOTAL REVENUE	\$172,038
EXPENDITURES	
SALARY/WAGE/BENEFIT OPERATING EXPENSE STUDENT ASSISTANCE	\$117,685 41,309 <u>13,044</u>
TOTAL EXPENDITURES	\$172,038
REVENUE/EXPENDITURE NET	0

Source: Office of Budgetary Planning & Analysis, General Fund Operating Budget FY- 08/09

# FERRIS STATE UNIVERSITY REVENUE SUMMARY

(AMOUNTS IN THOUSANDS)

	AMOUNT	PERCENT
STATE APPROPRIATIONS TUITION AND FEES OTHER REVENUES	\$50,228 118,061 <u>3,749</u>	29.2% 68.6% <u>2.2%</u>
TOTAL	\$172,038	100%

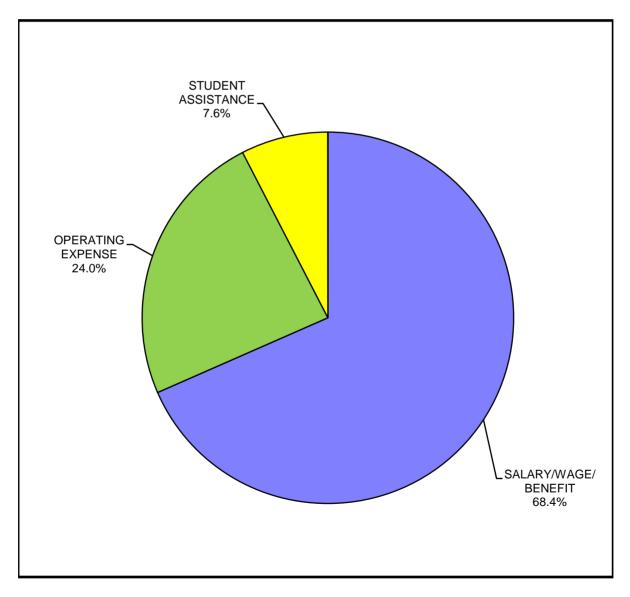


Source: Office of Budgetary Planning & Analysis, General Fund Operating Budget FY-08/09

# FERRIS STATE UNIVERSITY EXPENDITURE SUMMARY

(AMOUNTS IN THOUSANDS)

	AMOUNT	PERCENT
SALARY/WAGE/BENEFIT OPERATING EXPENSE STUDENT ASSISTANCE	\$117,685 \$41,309 <u>\$13,044</u>	68.4% 24.0% <u>7.6%</u>
TOTAL	\$172,038	100%



Source: Office of Budgetary Planning & Analysis, General Fund Operating Budget FY-08/09

# Facilities

# **FACILITIES**

# SUMMARY OF ALL CAMPUS FACILITIES OWNED OR RENTED BY FERRIS STATE UNIVERSITY

22			CONSTRUCTED
BUILDING	SQUARE FEET	CUBIC FEET	OR IMPROVED
GENERAL FUNDED FACILITIES			
ALUMNI BUILDING	34,600	510,000	1929
APPLIED TECHNOLOGY CENTER (RENTED)	170,000	,	1991
ARTS & SCIENCE COMMONS	79,259	1,054,984	1996-99
AUTOMOTIVE CENTER	77,000	1,235,400	1956-88
BISHOP HALL	50,900	480,600	1968-87
BUSINESS BUILDING	90,600	700,000	1970
CARILLON TOWER	100	4,900	1968
CREATIVE ARTS	7,200	93,900	1965
DEPARTMENT OF PUBLIC SAFETY	400	3,200	1959-83-99-03
ELASTOMER/PLASTICS CENTER	43,392	510,555	1987-99
EWIGLEBEN SPORTS COMPLEX	76,600	1,280,806	1974-82-99
FLITE LIBRARY	173,484	2,081,800	2001
GENERAL SERVICES ANNEX	15,282	320,922	2005
GENERAL SERVICES BLDG	28,571	518,885	1984-88-05
GENERAL SERVICES GROUNDS	7,232	80,856	1979-06
GRANGER CENTER (CTC)	75,298	1,358,200	1962-03
HEALTH CENTER (50%)	9,200	91,250	1959-67
HEAVY EQUIPMENT TECHNOLOGY	52,000	1,188,000	1987
INTERDISCIPLINARY RESOURCE CENTER	61,425	683,800	1969-2008
JOHNSON HALL	33,600	328,600	1959
KENDALL COLLEGE OF ART & DESIGN	92,344		
MCKESSY BARN	2,000	36,000	1989
MCKESSY HOUSE	2,800	23,000	1989-97
MUSIC CENTER	10,000	137,900	1962
NORTH STORAGE FACILITY	10,711	152,900	2001
PENNOCK HALL	50,900	480,600	1968-77
PHARMACY BUILDING	62,200	1,214,300	1972
POWER PLANT	19,900	421,900	1955-88
PRAKKEN BUILDING	42,100	503,900	1952
SCIENCE BUILDING	109,148	1,697,000	1955-67-97-99
STARR BUILDING	86,400	1,607,200	1962-96
STUDENT RECREATION CENTER	116,051	2,397,416	1962-99
SWAN BUILDING	133,680	1,706,200	1966-88-04
TIMME CENTER FOR STUDENT SERVICES	59,179	752,227	1967-02
TOP TAGGART (WHEELER PAVILION)	10,593	152,000	2001
VFS ALLIED HEALTH BLDG	67,400	1,493,800	1979
WEST BUILDING	23,700	292,500	1952-85
WEST COMMONS	19,800	269,300	1968
TOTAL GENERAL FUNDED	2,005,049	25,864,801	

Source: University Architect

# **FACILITIES**

# SUMMARY OF ALL CAMPUS FACILITIES OWNED OR RENTED BY FERRIS STATE UNIVERSITY

CONSTRUCTED **SQUARE FEET CUBIC FEET** OR IMPROVED NON-GENERAL FUNDED FACILITIES **BOND HALL** 90.500 820,400 1966 **BROPHY HALL** 47.000 482,750 1962 CARLISLE HALL 47,200 1957 423,000 CLARK HALL 41.500 360.900 1960 CONFERENCE CENTER 25,238 380,000 1990 **COPY CENTER (103 PERRY STREET)** 2006 2,070 30,015 CORPORATE & PROF DEVELOPMENT CTR 1985-87 16.836 192.612 CRAMER HALL 91,700 824,700 1969 **EAST CAMPUS APARTMENTS** 1955 72,600 636,200 HALLISY HALL 44.700 406,000 1958 **HEALTH CENTER (50%)** 9.200 1959-67 91,250 HELEN FERRIS HALL 44,300 1956 383,000 HENDERSON HALL 44,900 1965 405,500 **HOLIDAY INN HOTEL** 72.789 1990 582.000 ICE ARENA 69,460 980,570 1974-99 KATKE GOLF CART STORAGE 1984 2.800 27,600 KATKE GOLF CLUB HOUSE 57,000 2000 5,700 KATKE GOLF MAINTENANCE BLDG 3,200 44,800 1974 KNOLLCREST COMMONS 11,094 292,860 1961 MASSELINK COMPLEX 1955-58 104,700 942,300 MCNERNEY HALL 47,000 482,750 1962 MERRILL HALL 51,700 1961 515,050 MILLER HALL 47.382 444.245 1963 PICKELL HALL 50,400 468,600 1964 **PUTERBAUGH HALL** 46,400 1965 436,400 **RACQUET BALL FACILITY** 50,884 1,244,000 1980-87-01 RANKIN CENTER 109,100 1,385,900 1958-87 SOUTH CAMPUS APARTMENTS 53,200 466,400 1958 SOUTH COMMONS 32,460 400,217 1963-64-94 SOUTHWEST COMMONS 19,500 253,600 1965-86 SOUTHWEST POWER PLANT 2,200 33,200 1964 TAGGART HALL 47.800 450.600 1964 TRAVIS HALL 51,700 515,050 1961 VANDERCOOK HALL 41,500 1957-98 386,350 WARD HALL 41,320 1963 407,260 WEST CAMPUS APARTMENTS 1995 242,870 5,100,270 WEST CAMPUS COMMUNITY BLDG 5,785 52,000 1996 WOMEN'S SOFTBALL FACILITY 2001 1.008 25,200 **TOTAL NON-GENERAL FUNDED** 1,789,696 21.430.549 **GRAND TOTAL** 3,794,745 47,295,350

Source: University Architect

# Michigan Public University Comparisons

# **MICHIGAN PUBLIC UNIVERSITY COMPARISONS**

# **ENROLLMENT MICHIGAN PUBLIC UNIVERSITIES**

	Fall <u>2004</u>	Fall <u>2005</u>	Fall <u>2006</u>	Fall <u>2007</u>	Fall <u>2008</u>
	<u> 2004</u>	2000	2000	2001	<u> 2000</u>
Central Michigan University	24,875	24,735	24,556	23,936	24,582
Eastern Michigan University	23,883	23,514	23,058	22,841	21,758
Ferris State University	11,803	12,547	12,575	13,087	13,532
Grand Valley State University	22,063	22,565	23,295	23,464	23,892
Lake Superior State University	2,830	2,907	2,624	2,843	N/A
Michgan State University	44,836	45,166	45,520	45,545	46,127
Michigan Tech University	6,536	6,506	6,549	6,719	7,001
Northern Michigan University	8,999	9,630	9,405	9,105	9,123
Oakland University	16,902	17,339	17,737	18,082	18,169
Saginaw Valley State University	9,448	9,569	9,543	9,662	9,836
University of Michigan - Ann Arbor	39,284	39,686	39,704	40,500	40,428
University of Michigan - Dearborn	8,631	8,613	8,566	8,606	8,569
University of Michigan - Flint	6,188	6,422	6,527	6,814	7,181
Wayne State University	33,314	33,137	32,982	33,240	31,011
Western Michigan University	27,829	26,231	24,825	24,415	24,767

Note: Fall numbers each year as of November.

Source: Budget Office - HEIDI (Oct 15)

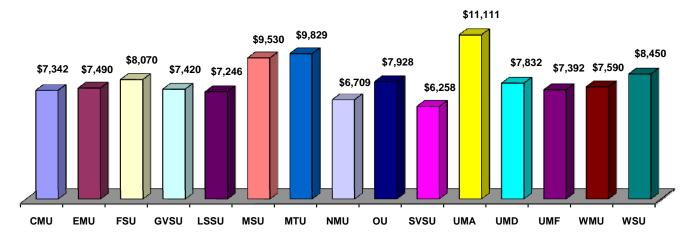
# BUDGETARY PLANNING AND ANALYSIS SUMMARY OF 2008-09 TUITION/FEES AND ROOM/BOARD MICHIGAN PUBLIC UNIVERSITIES

	FY-08 TUITION	TUITION RANK	FY-08 RM/BRD	ROOM/ BOARD <u>RANK</u>	FY-08 TOTAL <u>COST</u>	TOTAL COST RANK
Central Michigan	8,190	10	7,668	4	15,858	5
Eastern Michigan	8,069	11	7,352	9	15,421	11
Ferris State	9,000	4	7,944	2	16,944	4
Grand Valley	8,400	7	7,206	10	15,606	8
Lake Superior	7,894	12	7,567	7	15,461	10
Michigan State	10,094	3	7,626	6	17,720	3
Michigan Tech	10,761	2	7,738	3	18,499	2
Northern Michigan	7,078	14	7,636	5	14,714	12
Oakland	8,426	6	7,100	11	15,526	9
Saginaw Valley	6,492	15	6,830	13	13,322	13
UM - Dearborn	8,341	8	N/A	N/A	7,259	N/A
UM - Flint	7,826	13	N/A	N/A	6,948	N/A
University of Michigan	11,738	1	8,590	1	20,328	1
Wayne State	8,751	5	7,042	12	15,793	6
Western Michigan	8,281	9	7,377	8	15,658	7
UNWEIGHTED AVERAGE	8,601		7,514		15,004	

Note: Average of Freshman, Sophomore, Junior and Senior Tuition rates.

Source: President's Council, State Universities of Michigan November 2007

# **Annual Tuition and Required Fees FY 2008**

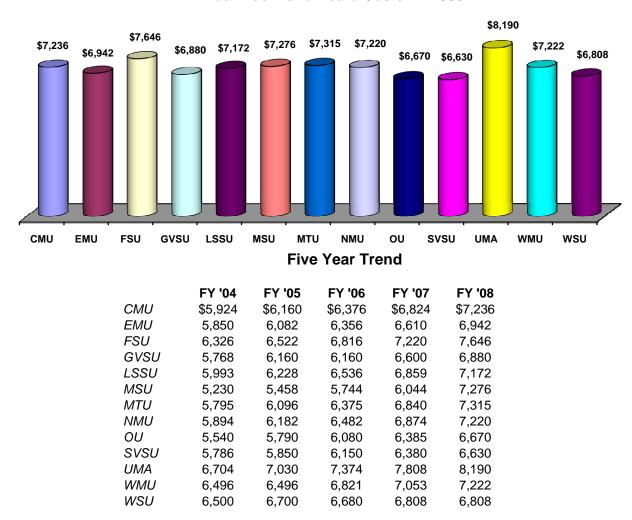


**Five Year Trend** 

	FY '04	FY '05	FY '06	FY '07	FY '08
CMU	\$5,228	\$5,375	\$5,868	\$6,638	\$7,342
EMU	5,627	5,762	6,541	6,935	7,490
FSU	6,044	6,190	6,740	7,200	8,070
GVSU	5,566	5,888	6,334	6,752	7,420
LSSU	5,604	5,736	6,306	6,708	7,246
MSU	7,088	7,395	8,144	8,698	9,530
MTU	7,440	7,610	8,194	8,910	9,829
NMU	5,210	5,334	5,858	6,141	6,709
OU	5,494	5,590	6,361	6,956	7,928
SVSU	4,799	4,913	5,282	5,543	6,258
UMA	8,481	8,722	9,798	10,341	11,111
UMD	5,839	6,002	6,718	7,259	7,832
UMF	5,312	5,461	6,441	6,948	7,392
WMU	5,795	5,934	6,948	7,182	7,590
WSU	5,692	5,828	6,784	7,350	8,450

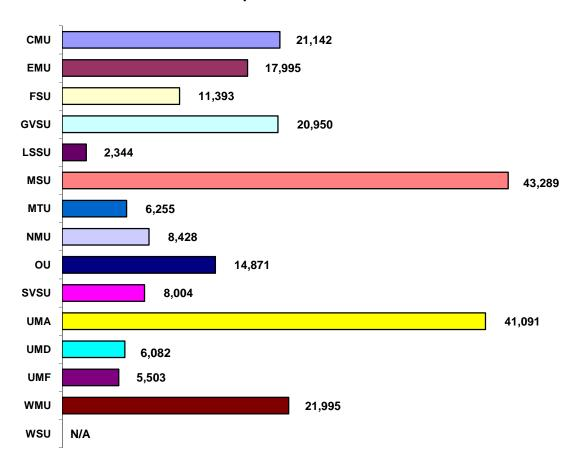
Source: Office of Budgetary Planning & Analysis/ President's Council Tuition & Fees Report

### **Annual Room and Board Costs FY 2008**



# **MICHIGAN PUBLIC UNIVERSITY COMPARISONS**

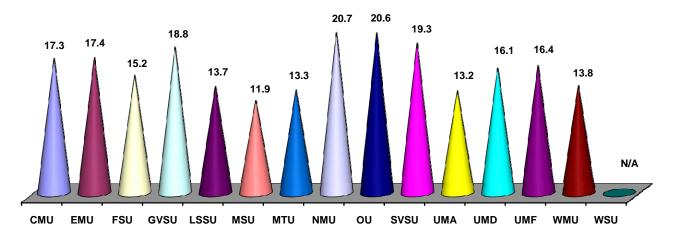
# **Full Year-Equated Students FY 2008**



# **Five Year Trend**

	FY '04	FY '05	FY '06	FY '07	FY '08
CMU	21,447	21,431	21,579	21,356	21,142
EMU	19,579	18,947	18,775	18,423	17,995
FSU	10,340	10,548	11,063	11,090	11,393
GVSU	18,515	19,400	19,986	20,732	20,950
LSSU	2,802	2,591	2,561	2,343	2,344
MSU	41,528	41,836	42,430	42,962	43,289
MTU	6,046	5,932	6,124	6,008	6,255
NMU	8,305	8,424	8,553	8,538	8,428
OU	13,652	13,834	14,246	14,633	14,871
SVSU	7,407	7,649	7,781	7,871	8,004
UMA	38,873	39,311	40,043	40,331	41,091
UMD	6,462	6,227	6,243	6,029	6,082
UMF	4,892	4,941	5,111	5,260	5,503
WMU	25,039	24,006	23,290	22,289	21,995
WSU	24.729	25.173	25.235	25.480	N/A

# Student-to-Faculty Ratio FY 2008

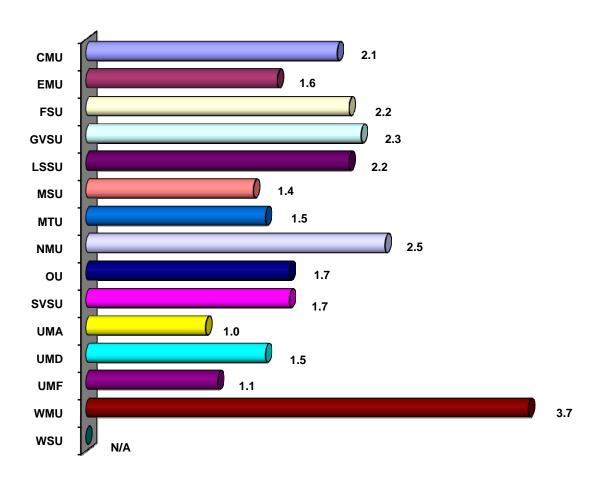


**Five Year Trend** 

	FY '04	FY '05	FY '06	FY '07	FY '08
CMU	18.8	18.5	18.7	17.9	17.3
EMU	19.3	18.5	18.3	17.2	17.4
FSU	15.4	15.0	15.6	15.4	15.2
GVSU	21.9	19.4	18.7	19.3	18.8
LSSU	15.9	14.3	14.8	13.5	13.7
MSU	13.1	13.4	13.3	12.8	11.9
MTU	12.8	12.8	13.0	13.0	13.3
NMU	22.9	22.7	22.3	21.3	20.7
OU	20.8	21.4	21.8	20.7	20.6
SVSU	20.7	20.4	20.1	19.8	19.3
UMA	11.3	11.8	12.7	13.1	13.2
UMD	15.7	15.4	15.6	15.9	16.1
UMF	17.3	16.3	16.4	16.6	16.4
WMU	14.5	13.6	13.6	13.1	13.8
WSU	9.6	14.2	14.2	13.5	N/A

# **MICHIGAN PUBLIC UNIVERSITY COMPARISONS**

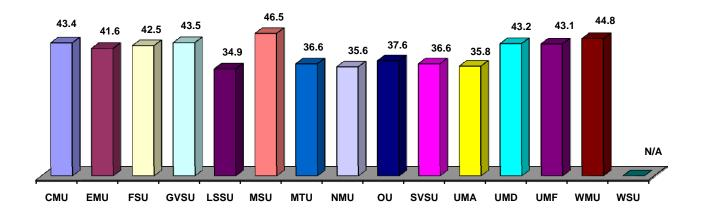
# **Faculty to Administrator Ratio FY 2008**



# **Five Year Trend**

	FY '04	FY '05	FY '06	FY '07	FY '08
CMU	2.1	2.2	2.1	2.0	2.1
EMU	1.6	1.7	1.8	1.7	1.6
FSU	2.3	2.3	2.2	2.1	2.2
GVSU	2.1	2.3	2.4	2.4	2.3
LSSU	3.3	3.3	2.4	2.0	2.2
MSU	1.5	1.5	1.5	1.4	1.4
MTU	1.8	1.8	1.8	1.6	1.5
NMU	2.2	2.3	2.5	2.5	2.5
OU	1.8	1.7	1.8	1.7	1.7
SVSU	1.7	1.7	1.7	1.7	1.7
UMA	1.0	1.0	1.0	1.0	1.0
UMD	1.5	1.5	1.6	1.5	1.5
UMF	1.5	1.7	1.2	1.2	1.1
WMU	4.0	4.3	4.2	3.9	3.7
WSU	2.9	3.5	2.0	1.9	N/A

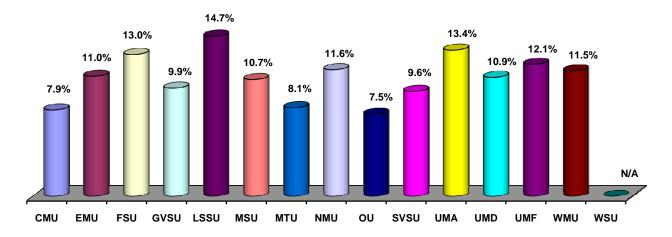
# Instruction as a % of Total General Fund Spending FY 2008



**Five Year Trend** 

	FY '04	FY '05	FY '06	FY '07	FY '08
CMU	44.3%	44.4%	42.6%	43.2%	43.4%
EMU	47.0	47.0	47.1	43.2	41.6
FSU	42.3	44.4	44.9	46.4	42.5
GVSU	48.2	47.7	45.8	44.9	43.5
LSSU	39.6	38.3	34.5	39.3	34.9
MSU	49.9	48.1	48.0	48.2	46.5
MTU	42.0	40.2	39.4	37.3	36.6
NMU	36.3	35.3	34.6	37.1	35.6
OU	43.3	43.6	42.2	42.3	37.6
SVSU	40.5	40.7	39.8	40.7	36.6
UMA	37.6	36.5	35.8	35.7	35.8
UMD	43.5	44.5	43.1	43.6	43.2
UMF	41.9	43.4	42.5	43.9	43.1
WMU	46.7	45.7	44.2	47.0	44.8
WSU	40.3	39.7	40.6	41.1	N/A

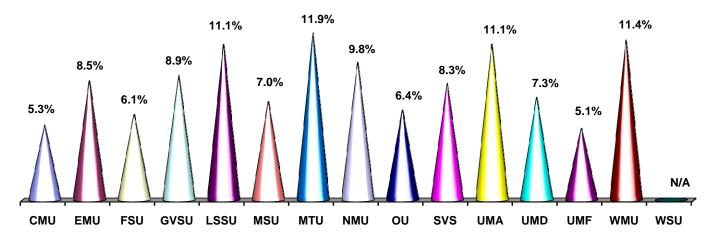
# Plant Spending as a % of Total General Fund Spending FY 2008



**Five Year Trend** 

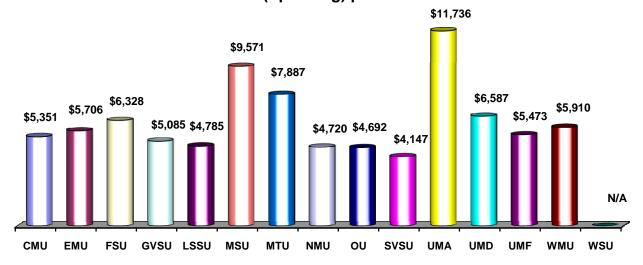
	FY '04	FY '05	FY '06	FY '07	FY '08
CMU	8.0%	7.8%	7.9%	8.0%	7.9%
EMU	9.2	9.0	11.0	10.6	11.0
FSU	6.3	9.4	9.2	9.0	13.0
GVSU	11.8	9.0	12.4	10.5	9.9
LSSU	12.1	13.3	14.4	17.0	14.7
MSU	9.4	10.6	10.9	11.6	10.7
MTU	7.5	8.7	8.7	8.5	8.1
NMU	11.6	11.2	12.2	11.5	11.6
OU	8.6	8.4	8.5	8.4	7.5
SVSU	10.1	10.3	10.2	10.5	9.6
UMA	12.8	13.8	15.0	14.7	13.4
UMD	10.6	11.2	11.8	11.3	10.9
UMF	12.2	13.1	13.4	12.7	12.1
WMU	10.1	10.0	10.3	10.9	11.5
WSU	12.1	11.5	11.9	11.6	N/A

# Financial Aid as % of Total General Fund Spending FY 2008



	FY '04	FY '05	FY '06	FY '07	FY '08
CMU	5.7%	5.0%	5.5%	4.9%	5.3%
EMU	7.6	7.9	8.8	7.7	8.5
FSU	5.2	5.0	5.3	6.0	6.1
GVSU	6.0	6.5	7.5	8.6	8.9
LSSU	8.7	9.6	10.1	N/A	11.1
MSU	4.9	5.9	7.4	7.0	7.0
MTU	9.6	10.7	10.2	10.9	11.9
NMU	9.1	8.4	8.5	9.7	9.8
OU	4.9	4.3	5.5	6.2	6.4
SVS	7.5	8.2	8.3	9.0	8.3
UMA	9.6	9.3	9.4	10.1	11.1
UMD	4.3	4.2	4.2	5.6	7.3
UMF	4.5	5.0	4.8	5.7	5.1
WMU	9.6	9.7	11.2	9.4	11.4
WSU	5.9	5.7	7.0	7.6	N/A

# Instructional Cost (Spending) per Student FY 2008



**Five Year Trend** 

	FY '04	FY '05	FY '06	FY '07	FY '08
CMU	\$4,181	\$4,354	\$4,467	\$4,956	\$5,351
EMU	4,583	4,874	5,172	5,567	5,706
FSU	5,427	5,737	5,711	6,002	6,328
GVSU	4,639	4,744	4,755	4,848	5,085
LSSU	4,097	4,311	4,085	4,825	4,785
MSU	7,879	8,027	8,294	8,756	9,571
MTU	7,511	7,274	7,246	7,641	7,887
NMU	3,993	4,276	4,261	4,549	4,720
OU	4,129	4,218	4,451	4,655	4,692
SVSU	3,646	3,725	3,893	3,996	4,147
UMA	10,678	10,890	11,138	11,529	11,736
UMD	5,392	5,931	5,823	6,382	6,587
UMF	4,557	4,934	5,131	5,389	5,473
WMU	5,049	5,132	5,652	6,225	5,910
WSU	6,811	7,090	7,382	7,624	N/A

# **State Appropriations per FYES FY 2008**

